



## Chicago Bulls (39-43) @ Miami Heat (46-36)



FRIDAY, APRIL 19, 2024 - KASEYA CENTER - 6:00 P.M. CT NBA PLAY-IN TOURNAMENT GAME 2 - ROAD GAME #42 TV: ESPN | RADIO: WSCR-AM 670

DECIII	AR SEASON			
DATE	OPPONENT	s	CORE	RECORD
10/25	vs. Thunder	104-124	L	0-1
10/27	vs. Raptors	104-103*	W	<b>1-1</b> 1-2
10/28 10/30	@ Pistons @ Pacers	102-118 <b>112-105</b>	L <b>W</b>	2-2
11/1	@ Mavericks	105-114	Ĺ	2-3
11/3	vs. Nets	107-109	Ļ	2-4 2-5
11/4 11/6	@ Nuggets vs. Jazz	101-123 <b>130-113</b>	L W	2-5 <b>3-5</b>
11/8	vs. Suns	115-116*	Ï.	3-6
11/12	vs. Pistons	119-108	w	<b>4-6</b> 4-7
11/13 11/15	@ Bucks vs. Magic	109-118 94-96	L	4-7 4-8
11/17	vs. Magic	97-103	Ĺ	4-9
11/18	vs. Heat	102-97	W	<b>5-9</b> 5-10
11/20 11/22	vs. Heat @ Thunder	100-118 102-116	L	5-10 5-11
11/24	@ Raptors	108-121	Ī	5-12
11/26	@ Nets	109-118	Ļ	5-13 5-14
11/28 <b>11/30</b>	@ Celtics vs. Bucks	97-124 <b>120-113</b> *	W	6-14
12/2	vs. Pelicans	124-118	W	7-14
12/6 12/8	vs. Hornets	111-100	W W	8-14
12/11	@ Spurs @ Bucks	<b>121-112</b> 129-133*	L	<b>9-14</b> 9-15
12/12	vs. Nuggets	106-114	L	9-16
12/14	@ Heat	124-116	W	<b>10-16</b> 10-17
12/16 <b>12/18</b>	@ Heat <b>@ 76ers</b>	116-118 <b>108-104</b>	L W	11-17
12/20	vs. Lakers	124-108	W	12-17
12/21	vs. Spurs	114-95	w	<b>13-17</b> 13-18
12/23 <b>12/26</b>	vs. Cavaliers vs. Hawks	95-109 <b>118-113</b>	L W	14-18
12/28	vs. Pacers	104-120	L	14-19
12/30	vs. 76ers	105-92	w	<b>15-19</b> 15-20
1/2 1/3	@ 76ers @ Knicks	97-110 100-116	L L	15-20
1/5	vs. Hornets	104-91	w	15-21 <b>16-21</b>
1/8 1/10	@ Hornets	119-112* 124-119*	W	17-21 18-21
1/10	vs. Rockets vs. Warriors	124-119" 131-140	W	18-22
1/13	@ Spurs	122-116	W	19-22
1/15 1/18	@ Cavaliers	91-109 <b>116-110</b>	L W	19-23 <b>20-23</b>
1/10	Raptors vs. Grizzlies		W	21-23
1/22	@ Suns	<b>125-96</b> 113-115	L	21-24
1/25 1/28	@ Lakers @ Trail Blazers	132-141 <b>104-96</b>	L W	21-25 <b>22-25</b>
1/30	vs. Raptors	107-118	L	22-26
1/31	@ Hornets	117-110	W	23-26
2/3 2/6	vs. Kings	115-123 <b>129-123</b> *	L W	23-27 <b>24-27</b>
	vs. Timberwolves			
2/8	@ Grizzlies	118-110	W	<b>25-27</b> 25-28
2/10 <b>2/12</b>	@ Magic @ Hawks	108-114* <b>136-126</b>	W	26-28
2/14	@ Cavaliers	105-108	Ĺ	26-29
2/22	vs. Celtics	112-129	L	26-30 <b>27-30</b>
<b>2/25</b> 2/27	@ Pelicans vs. Pistons	<b>114-106</b> 95-105	W L	27-30
2/28	vs. Cavaliers	132-123**	W	28-31
3/1 3/4	vs. Bucks @ Kings	97-113 <b>113-109</b>	W	28-32
3/4	@ Kings @ Jazz	119-117	W	29-32 30-32
3/7	@ Warriors	125-122	W	<b>31-32</b> 31-33
3/9 3/11	@ Clippers vs. Mavericks	102-112 92-127	L	31-33
3/13	@ Pacers	132-127 132-129*	W	32-34
3/14	vs. Clippers	111-126	L	32-35
3/16 3/18	vs. Wizards vs. Trail Blazers	127-98 110-107	W	33-35 34-35
3/21	@ Rockets	117-127	L	34-36
3/23	vs Celtics	113-124	Ļ	34-37
3/25 3/27	vs. Wizards vs. Pacers	105-107 <b>125-99</b>	W	34-38 <b>35-38</b>
3/29	@ Nets	108-125	L	35-39
3/31	@ Timberwolves	109-101	W	36-39
4/1	vs. Hawks	101-113	L	36-40
4/5	vs. Knicks	108-100	W	37-40
4/7 4/9	@ Magic vs. Knicks	98-113 117-128	L L	<b>37-40</b> 37-41 37-42
4/9	@ Pistons	127-120 127-105	W	38-42
4/12	@ Wizards	129-127	W	39-42
4/14	@ Knicks	119-120*	L	39-43

2023-24 REG. SEASON RECORD BY MONTH Oct: (2-2); Nov: (4-12); Dec: (9-5); Jan: (8-7); Feb: (5-5); Mar: (8-8); Apr: (3-4)

PLAYER / 202	AYER / 2023-24 REGULAR SEASON AVERAGES									
	Mar De		JSA • 15	th Seas	on		Career Stats vs. FG%, .235 3FG%			
GP/GS	PPG	RPG	APG	SPG	BPG	MPG	Note: Was one o			
79/79	24.0	4.3	5.3	1.1	0.6	37.8	Note: Was one of to average at least			

**s. MIA:** 22.7 ppg, 4.8 rpg, 4.0 apg, 36.8 mpg, .482 %, .833 FT% in 47 games (46 starts)

of four players in the Eastern Conference in 2023-24 to average at least 24.0 ppg and 5.0 apg while shooting .450 FG% and .850 FT% or better (D. Mitchell, T. Maxey, J. Embild)

Career Stats vs. MIA:  $6.8 \, ppg, \, 2.3 \, rpg, \, 3.5 \, apg, \, 21.3 \, mpg, \, .455 \, FG\%, \, .441 \, 3FG\%, \, .824 \, FT\%$  in 13 games (8 starts)

Note: Was the only player in the NBA this season to tally 130+ 3FGM, 100+ steals and 60+ blocks ... ranked third in the NBA in games with 2+ steals (37) and tied for fourth in games with 3+ steals

#### Nikola Vučević C • 6-10 • 260 • USC/Montenegro • 13th Season PPG RPG APG SPG BPG MPG 76/74 18.0 10.5 3.3 0.7 0.8 34.3

F • 6-5 • 186 • Texas A&M/USA • 7th Season

 PPG
 RPG
 APG
 SPG
 BPG
 MPG

 10.1
 3.8
 3.5
 1.7
 1.0
 28.7

LAST GAME STARTERS

Alex Caruso

#6

Career Stats vs. MIA: 18.1 ppg, 11.0 rpg, 2.7 apg, 32.4 mpg, .505 FG%, .336 3FG%, .720 FT% in 45 games (43 starts)

Note: Tallied 45 double-doubles in 2023-24, which ranked seventh in the NBA ... ranked eighth in the NBA in total rebounds (801) during the regular season

Ayo Dosunmu #12 G • 6-4 • 200 • Illinois/USA • 3rd Season 0.9 0.5

Career Stats vs. MIA: 9.5 ppg, 3.0 rpg, 2.7 apg, 22.5 mpg, .521 FG%, .379 3FG%, .667 FT% in 10 games (4 starts)

Note: Finished the 2023-24 season with single-season career highs in points (924), steals (68), blocks (36), FGM (360), 3FGM (119), FTM (85) and minutes (2,212)

#0 **Coby White** G • 6-5 • 206 • North Carolina/USA • 5th Season 
 GP/GS
 PPG
 RPG
 APG
 SPG
 BPG
 MPG

 79/78
 19.1
 4.5
 5.1
 0.7
 0.2
 36.5
 Career Stats vs. MIA: 14.5 ppg, 3.9 rpg, 4.4 apg, 29.8 mpg, .397 FG%, .345 3FG%, .865 FT% in 15 games (7 starts)

Note: Was one of three players in the NBA this season with at least 1,000 points, 350 rebounds, 400 assists and 200 3FGM (D. Murray, L. Dončić) ... set a franchise record for the most 3FGM in a single season (209)

2023-24 REGULAR SEASON BULLS RECORDS									
	RECORD	HOME	ROAD	OT					
OVERALL	39-43	20-21	19-22	7-4					
WESTERN	17-14	8-7	9-7	2-1					
EASTERN	22-29	12-14	10-15	5-3					
CENTRAL	7-9	4-4	3-5	3-1					

**STREAKS OVERALL** Lost 1 HOME Lost 1 ROAD Lost 1

## INJURY/STATUS REPORT

Athletico Injury Update: Check here for the latest injury updates (1:30 p.m./5:30 p.m./8:30 p.m. ET): NBA Injury Report: 2023-24 Season | NBA Official

- Coby White had 42 points in Play-In Game 1 vs. ATL (4/17), marking the second-most points scored by any player in Play-In Tournament history (high: 50, J. Tatum, 5/18/21).
   Chicago averaged 12.2 turnovers per game in 2023-24, which marked the least turnovers per game in a season in team history (previous record: 12.8 2021-22) since at least 1973-74 when the NBA started tracking team turnovers.
   The Bulls ended the 2023-24 regular season ranked third in least turnovers per game (12.2), seventh in total deflections (1,252), tied for seventh in points off turnovers per game (17.2), eighth in total points off turnovers (1,408) and tied for ninth in FT% (79.1).
   Coby White (209) set the franchise record for the most threes made in a single season in Bulls history (previous: LaVine 204).
   DeMar DeRozan led the NBA in fourth quarter points this season (550), while ranking first in clutch points per game (4.6) and second in total clutch points (182).
   Alex Caruso (136 3FGM, 120 steals, 70 blocks) was the only player in the NBA this season with 130+ 3FGM, 100+ steals and 60+ blocks and the first player in franchise history to record such a season.

TABLE OF CONTENTS	
Tonight's Opponent	2
Award Campaigns	4
By the Numbers	5
Team and Player Note-a-Bulls	6
Player Milestones	14
Head Coach Billy Donovan Bio	15
Player Bios	16
Roster and Media Cheatsheet	25
Statistical Reports	27
·	

For all official Chicago Bulls updates on injuries, statistics and noteworthy team information, follow the official Twitter handle of the Chicago Bulls PR team, @BullsPR or visit hoopsomg.com for the Chicago Bulls Media Center (reach out to BullsPR for access).





Heat



**BPG** 

4.80

3.41

то

12.2

12.7



		TONIGHT'S OPPONENT							
2023-24 REGULAR SEASON	PPG	OPP. PPG	FG%	3FG%	FT%	RPG	APG	SPG	
Bulls	112.3	113.7	.470	.358	.791	43.8	25.0	7.78	

.465



2023-24 RE	GULA	R SEASON INDIVIDUAL BESTS	2023-24 RE	GULA	R SEASON HEAT BESTS	2023-24 REGULAR SEASON TEAM				
Points	27	DeMar DeRozan @ MIA 12/16/23	Points	28	Jimmy Butler @ MIA 12/16/23	Biggest Win	8	@ MIA 12/14/23		
Rebounds	12	Nikola Vučević @ MIA 12/14/23	Rebounds	12	Caleb Martin @ MIA 12/14/23	Biggest Loss	18	vs. MIA 11/20/23		
Assists	11	Coby White @ MIA 12/14/23	Assists	7	Kyle Lowry @ MIA 12/16/23, Jimmy Butler @ MIA 12/14/23, Duncan Robinson vs. MIA 11/18/23					

.818

.370

42.3

25.8

7.52

2023-24 REGU	JLAR SEASON VS. H	IEAT	2022-23 REGI	2022-23 REGULAR SEASON VS. HEAT				SERIES HISTORY VS. HEAT					
DATE	SITE	TIME/RESULT	DATE	SITE	RESULT		ALL-TIME	STREAKS	LAST WIN	LAST LOSS			
11/18/23	Chicago	W, 102-97	10/19/22	Miami	W, 116-108	Overall	65-64	Lost 1	12/14/23	12/16/23			
11/20/23	Chicago	L, 100-118	12/20/22	Miami	W, 113-103	Home	37-27	Lost 1	11/18/23	11/20/23			
12/14/23	Miami	W, 124-116	3/18/23	Chicago	W, 113-99	Road	28-37	Lost 1	12/14/23	12/16/23			
12/16/23	Miami	L, 116-118											

#### QUICK FACTS:

- Toby White has had at least three 3FGMs in his last six games versus Miami. He is averaging 3.8 3FGM per game on .418 3FG% shooting during this stretch
- In his last 10 games against Miami, DeMar DeRozan is avergaing 24.5 ppg, including back-to-back games with 20-plus points

108.4

110.1

## SERIES TRENDS:

- The Bulls are 5-5 in their last 10 games versus the Heat
- Thicago has won three of its last four road games in Miami

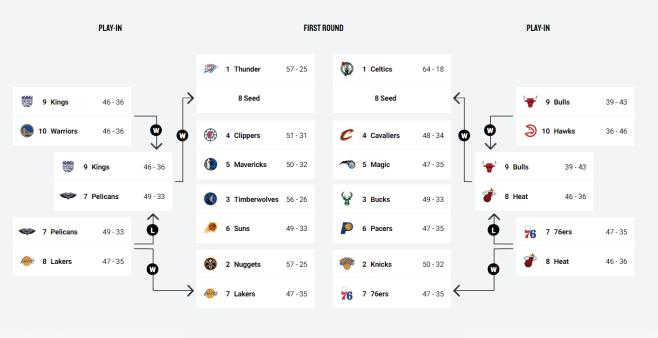
#### CONNECTIONS:

- 👻 Heat guard/forward Jimmy Butler spent six seasons in a Bulls uniform (2011-17) after Chicago selected Butler No. 30 overall in the 2011 NBA Draft
- Fulls guards Lonzo Ball and Alex Caruso were teammates with Heat center Thomas Bryant for one season with the Los Angeles Lakers (2017-18)
- 🔻 Bulls guard Zach LaVine (2013-14) and Heat forwards Kevin Love (2007-08) and Jaime Jacquez Jr. (2019-23) all played collegiately at UCLA

WEST SOFI SE PLAY-IN TOURNAMENT



Play-In Tournament: April 16-19 | NBA Playoffs: Begin April 20









## CHICAGO BULLS NBA PLAY-IN CUMULATIVE STATISTICS

Chicago Bulls	Record (W-L): 1-0	Home (W-L): (1-0)	Away : (0-0)

Oil	icago ballo	Recon	u (** L)		11011	ic (11	-).(1	٠,	AWG	. (o o)											
							3-P	TNIC					REBOU	NDS							
NO	PLAYER	GP-GS	MIN	FGM-F	GA F	G%	FGM-F	GA F	G%	FTM-FTA	FT%	OFF	DEF	TOT	AVG AS	ST P	F-DQ	STL	T0	BLK	PTS/AV
0	White, C	1-1	43:18	15	21 7	71.4		3-7	42.9	9 - 10	90.0	1	8		9/9.0	6	3-0	2	0	0	42/42
9	Vucevic, N	1-1	36:45	11 -	21 5	52.4		1-6	16.7	1 - 2	50.0	2	10	1	2/12.0	2	0-0	0	1	0	24/24
11	DeRozan, D	1-1	44:24	10	19 5	52.6		1-2	50.0	1 - 1	100	1	5		6/6.0	9	3-0	1	1	1	22/22
12	Dosunmu, A	1-1	40:57	8 -	12 6	56.7		3-4	75.0	0 - 0	0.0	1	0		1/1.0	3	5-0	0	2	2	19/19
24	Green, J	1-0	22:48	4	-7	57.1		1-2	50.0	1 - 2	50.0	1	5		6/6.0	4	3-0	1	1	0	10/10
6	Caruso, A	1-1	17:25	2	-3	56.7		2-3	66.7	0 - 0	0.0	0	2		2/2.0	2	2-0	1	0	0	6/6
25	Terry, D	1-0	14:39	2	-8 2	25.0		0-2	0.0	0 - 0	0.0	2	3		5/5.0	1	2-0	0	0	2	4/4
3	Drummond, A	1-0	11:15	2	-4	50.0		0-0	0.0	0 - 0	0.0	1	3		4/4.0	0	1-0	1	1	3	4/4
13	Craig, T	1-0	06:40	C	- 0	0.0		0-0	0.0	0 - 0	0.0	1	1		2/2.0	0	0-0	0	1	0	0/0
5	Carter, J	1-0	01:49	C	- 0	0.0		0-0	0.0	0 - 0	0.0	0	0		0/0.0	0	1-0	0	0	0	0/0
15	Phillips, J	0-0	0	C	- 0	0.0		0-0	0.0	0 - 0	0.0	0	0		0/0.0	0	0-0	0	0	0	0/0
44	Williams, P	0-0	0	C	- 0	0.0		0-0	0.0	0 - 0	0.0	0	0		0/0.0	0	0-0	0	0	0	0/0
TEAI	М			GP-GS	MIN	FGM	-FGA	FG%	FGM-F	GA FG%	FTM-F	TA FT	% OFF	DEF	TOT/AVG	AST	PF-DC	STL	то	BLK	PTS/AV
Chica	go Bulls			1-5	240:00		54 - 95	56.8	1	1-26 42.3	12 -	15 80.	.0 10	37	54/5	4 27	7 20-	0 6	5 10	) 8	3 131/1
TEA	М			GP-GS	MIN	FGM	-FGA	FG%	FGM-F	GA FG%	FTM-F	TA FT	% OFF	DEF	TOT/AV6	AST	PF-DC	STL	то	BLK	PTS/AV
OPP0	NENTS			1-5	240:00		41 - 91	45.1	1	1-37 29.7	23	28 82.	.1 8	26	45/4	5 30	0 16-	0 4	1 11	1 2	116/1
				SINGLE	GAME	HIGHS					AVERA	GE PER	GAME			•	AVEF	AGE P	PER 4	18 MIN	1
NO	PLAYER	MIN	REB	AST	STL	T0	BLK	PT	S M	IN REB	AST	STL	T0	BLK	PTS	REB	AST	STL	Т	0 F	BLK PT
0	White, C	43:18	9	6	2	0	0	4	12 4	3.3 9.0	6.0	2.00	0.0	0.00	42.0	10.0	6.7	2.22	. 0	0.0	0.00 46
9	Vucevic, N	36:45	12	2	0	1	0	2	24 3	6.8 12.0	2.0	0.00	1.0	0.00	24.0	15.7	2.6	0.00	1	.3	0.00 31
11	DeRozan, D	44:24	6	9	1	1	1	2	22 4	4.4 6.0	9.0	1.00	1.0	1.00	22.0	6.5	9.7	1.08	1	.1	1.08 23
12	Dosunmu, A	40:57	1	3	0	2	2	1	9 4	1.0 1.0	3.0	0.00	2.0	2.00	19.0	1.2	3.5	0.00	2	1.3	2.34 22
24	Green, J	22:48	6	4	1	1	0	1	0 2	2.8 6.0	4.0	1.00	1.0	0.00	10.0	12.6	8.4	2.11	2	.1	0.00 21
6	Caruso, A	17:25	2	2	1	0	0		6 1	7.4 2.0	2.0	1.00	0.0	0.00	6.0	5.5	5.5	2.76	0	0.0	0.00 16
25	Terry, D	14:39	5	1	0	0	2		4 1	4.7 5.0	1.0	0.00	0.0	2.00	4.0	16.4	3.3	0.00	0	0.0	6.55 13
3	Drummond, A	11:15	4	0	1	1	3		4 1	1.3 4.0	0.0	1.00	1.0	3.00	4.0	17.1	0.0	4.27	4	.3 1	2.80 17
13	Craig, T	06:40	2	0	0	1	0		0	6.7 2.0	0.0	0.00	1.0	0.00	0.0	14.4	0.0	0.00	7	.2	0.00
10						-			•	0.7 2.0	0.0	0.00	1.0								
	Carter, J	01:49		0	0					1.8 0.0			0.0	0.00	0.0	0.0	0.0	0.00			0.00

44 Williams, P



0

0.0 0.0 0.0

0.00 0.0

0.00

0.0

0.0

0.0

0.00 0.0

0 0

0

0 0 0.0

0.00



## CHICAGO BULLS POSTSEASON AWARDS CAMPAIGNS

\*Statistics as of 4.15.24

## ALEX CARUSO - ALL-DEFENSIVE TEAM CANDIDATE

#### **LEAGUE LEADERS:**

- Averaged 1.7 steals per game (T-3rd in NBA), 1.0 blocks per game (team high), 3.7 deflections per game (1st in NBA) and 265 total deflections (2nd in NBA)
- Tallied 120 steals (3rd in NBA), 70 blocks Was the only NBA player with at least 100 steals and 70 blocks in 2023-24
- Ranked T-5th in NBA in loose balls recovered per game (1.0), 3rd in NBA in games with two or more steals (37) 1st in the Eastern Conference
- Ranked T-4th in NBA in games with three or more steals (16) 1st in the Eastern Conference

NBA P	NBA PLAYERS WITH AT LEAST 100 STEALS AND 70 BLOCKS IN 2023-24									
Team	Player Steals Blocks									
CHI	Alex Caruso	120	70							

#### **BULLS HISTORY:**

- Caruso was the only player in the NBA with 130-plus 3FGM, 100-plus steals and 60-plus blocks this season, to become the **first NBA player** to do so since 2020-21 (Robert Covington) and the **first player in franchise history** to record such a season
- Joined Scottie Pippen (109 3FGM, 232 steals, 89 blocks in 1994-95) as the only Bulls to ever record at 100+ 3FGM, 80+ steals, 60+ blocks in a single season
- Has totaled 289 steals and 131 blocks through 179 career games with Chicago, joining Michael Jordan & Scottie Pippen as the only players in Bulls
  history to reach such minimums in 179 games

## COBY WHITE - MOST IMPROVED PLAYER CANDIDATE

#### **LEAGUE LEADERS:**

- Averaged career-high 19.1 points per game, 4.5 rebounds per game, 5.1 assists per game, 36.5 minutes per game and .447 FG%
- Was 1 of 3 NBA players with at least 1,000 points, 350 rebounds, 375 assists and 200 3FGM (Luka Doncic, Dejounte Murray)
- Recorded a single-season franchise record 209 3FGM (team high/20th in NBA), 2,881 minutes played (3rd in NBA)
- Ranked 2nd in NBA in contested threes as a defender (275), 3rd in NBA offensive fouls drawn as a defender (50) and 10th in NBA loose balls recovered (71)

#### STATISTICAL INCREASES:

- Highest PPG increase (9.4) from 2022-23 to 2023-24 in NBA
- Highest MP/gm increase (13.1) from 2022-23 to 2023-24 in NBA
- T-7th-highest 3FG/gm increase (0.9) from 2022-23 to 2023-24 in NBA (1st Donte DiVincenzo)

## **BULLS HISTORY:**

- Set the Bulls all-time record for most three-pointers made in a single season with 209 3FGM (previous record: 204 Zach LaVine)
- Made at least three 3FGM in 14-straight games (11/18-12/16), set a franchise record for the longest streak with 3+ 3FGM and tied for the longest such streak in the NBA this season (Desmond Bane, MEM)
- Tallied 50 total 3FGM across 10 games (11/22-12/12), marking the most 3FGM over a 10-game span by any player in Bulls history

## DEMAR DEROZAN – NBA CLUTCH AWARD CANDIDATE

### **LEAGUE LEADERS:**

- Ranked 1st in the NBA in overtime points (56) a Bulls single-season record in Play-by-Play Era (began in 1997-98); ranked 2nd in the NBA in clutch points scored (182); ranked 1st in the NBA in fourth quarter points (550)
- Ranked 1st in the NBA in clutch FTM (65) and 2nd in the NBA in clutch FGM (55)

## SHOOTING IN THE CLUTCH

- .487 FG% (55-113 FG), .467 3FG% (7-15 3FG), .878 FT% (65-74 FT)
- Was 1 of 2 NBA players (Stephen Curry) this season with 130+ clutch points while shooting at least .450 FG% in the clutch

#### ADDITIONAL CLUTCH HIGHLIGHTS:

- Chicago ranked 1st in the NBA in clutch wins this season (27) and ranked 1st in the league in overtime wins (7)
- DeRozan became the first player in the Play-by-Play Era in Bulls history to score at least 17+ points in back-to-back fourth quarters
- Set the highest two-game span for fourth-quarter scoring by any Bulls player in the Play-by-Play Era with 36 combined fourth quarter points
- Since joining Chicago in 2021-22, ranks first in the NBA in fourth guarter points scored (1,659)
- Set a franchise record for most OT points (115) by any Bulls player in the Play-by-Play Era









# **BULLS BY THE NUMBERS**

42

Coby White had 42 points vs. ATL (4/17), which was the second-most points scored by any player in the history of the NBA Play-In Tournament (high: 50, J. Tatum, 5/18/21).

White also eclipsed the Bulls scoring record in a Play-In game (previous: Zach LaVine, 39 at TOR, 4/12/23).

The Bulls scored 73 points in the first half vs. ATL (4/17), which marked the most points scored by any NBA team in the first half of an NBA Play-In game since the tournament began in 2021.

The previous first half Play-In scoring record was 69 points held by the Indiana Pacers (vs. CHA, 5/18/21).

**73** 

131

Chicago earned a 131-116 win over ATL (4/17) in Game 1 of the NBA Play-In Tournament on Wednesday. Chicago's 131 points were the fourth-most points scored by any team in NBA Play-In game history.





## **NOTE-A-BULLS**

## **TEAM NOTES**

#### 2023-24 Offensive Review

- PAINT COMMAND: Andre Drummond (16) and Nikola Vučević (13) both recorded 10-plus boards vs. NYK (4/5), marking the 16th time in 2023-24 they had 10-plus rebounds each in the same game. They're the first Bulls duo with 15-plus such games in a season since 2014-15 (P. Gasol/J. Noah 24).
- <u>DIME-BY-DIME:</u> The Bulls handed out a season-high 36 assists vs. BOS (3/23) with 23 of those dimes coming in the first half. This first-half total ranked tied for the third-most assists Chicago recorded in any half since the play-by-play era began (1997-98) (high: 24, twice)
- REBOUNDING CLINIC: Chicago tallied an NBA season-high 74 rebounds vs. CLE (2/28). This marked the first time the team eclipsed 70 rebounds in a game since Nov. 5, 1975 (at PHI). The Bulls also had 39 of the 74 boards in the first half, which marked the most rebounds in any half in franchise history since the play-by-play era began (1997-98) and at the time set a league high for the most rebounds in a half by any NBA team this season.
  - Chicago also logged a season-high 25 offensive rebounds vs. CLE (2/28) with 17 of those coming in the first half, which marked the most offensive boards in any half by a Bulls team since Dec. 23, 1997 (21 vs. LAC, second half).
- STATSHEET STUFFERS: Chicago had four players record a double-double vs. NYK (4/5) DeMar DeRozan (20 points/10 assists), Andre Drummond (10 points/16 rebounds), Javonte Green (25 points/13 rebounds) and Nikola Vučević (16 points/13 rebounds). The last time Chicago had four players each with a double-double in a regulation game was on March 6, 2003 vs. GSW (Tyson Chandler, Jamal Crawford, Eddie Curry, Donyell Marshall).
- <u>CASHIN' OUT:</u> After recording 15 3FGM at SAS (1/13), the Bulls established a new franchise record for the most 3FGM over a three-game span (52 1/10-1/13) in team history.
  - A part of this stretch, the Bulls connected on 13 threes (13-21 3FG) in the first half vs. GSW (1/12), marking the second-most 3FGM by any Bulls team in any half in franchise history (most: 14 3FGM, 2x).
- <u>'ONE MO', ONE MO', SWING IT!':</u> The Bulls tallied 30-plus assists in three consecutive games between Jan. 10 and Jan. 13, totaling 93 assists over a three-game span which was Chicago's highest assist total across three games this season.
- OCHO OCHO: Chicago had eight players score in double figures vs. LAL (12/20), which notched the third time in 2023-24 that Chicago had as many players score 10-plus points in the same game (11/6 vs. UTA & 11/30 vs. MIL). This performance vs. LAL (12/20) marked the third time in franchise history that Chicago had three games in a season with at least eight players scoring in double figures (1966-67, 1980-81). No Bulls team has ever done so in four games in a single season.
- GLASS CLEANIN': Chicago tallied a then season-high 24 offensive rebounds at SAS (12/8), which marked the first time since 2004-05 (4/9/05-4/11/05) that the Bulls had 20-plus offensive boards in back-to-back games (12/6-12/8). At the time, Chicago was the only team in the NBA in 2023-24 with two consecutive such games.
- PLAYING KEEP-AWAY: The Bulls ranked third in least turnovers per game (12.2), which marked the lowest turnovers per game in a season in team history (previous record: 12.8 2021-22) since at least 1973-74 when the NBA began tracking team turnovers. Chicago also tied for second in the NBA this season in games with less than 10 turnovers (25).
- RANGE FINDER(S): Both Zach LaVine and Coby White are quickly rising to the top of the Bulls All-Time three-point list. See below for all-time ranks:

Bulls All-Time Ranks									
Rank	Player	Games	3FGM						
1	Kirk Hinrich	748	1049						
2	Zach LaVine	374	994						
3	Ben Gordon	398	770						
4	Coby White	348	769						
5	Scottie Pippen	856	664						
6	Michael Jordan	930	555						

### • OFFENSIVE NIGHTS TO REMEMBER:

- FLAMETHROWER: Chicago shot a season-best .586 3FG% at MIN (3/31). This effort was the third-best long-distance shooting percentage in franchise history (min. 25 3FG). By the end of 2023-24, Chicago set a single-season franchise record with 941 3FGM.
- BABY, GIVE ME ONE MO' CHANCE: The Bulls tallied a season-high 32 second chance points on the back of a season-high 25 offensive rebounds vs. CLE (2/28). Chicago center Andre Drummond corralled nine of Chicago's 25 offensive boards that night en route to 26 total rebounds recorded for the veteran center.
- RUN IT UP: The Bulls racked up a season-high 136 points at ATL (2/12), defeating the Hawks, 136-126. This total was powered by a 76-point second half, which marks the most points the Bulls have scored in any half this season. The last time Chicago scored at least 136 points in regulation during a game was on Dec. 10, 2022, when the Bulls beat the Dallas Mavericks, 144-115.
- SLIDIN' ON 20s: The Bulls had four players score 20-plus points (Ayo Dosunmu 29, DeMar DeRozan 29, Nikola Vučević 24, Coby White 20) in the same game at ATL (2/12). The last time Chicago wielded four 20-point scorers in the same game was on Feb. 8, 2023 at MEM (DeMar DeRozan 30, Andre Drummond 21, Coby White 20, Nikola Vučević 20). The Bulls have accomplished this feat five times this season.
- HAND DOWN, MAN DOWN: The Bulls scored 75 first half points vs. GSW (1/12), which marked the most Chicago scored in a first half this season, en route to a season high in FG% (.581). Chicago's first-half scoring barrage was powered by a 45-point second quarter, where the Bulls shot .750 (18-24 FG) from the floor.
- FROM DEEP: Chicago set a season high with 19 3FGM vs. HOU (1/10), including multiple 3FGM from Coby White (6), Zach LaVine (4),
   DeMar DeRozan (3), Alex Caruso (2) and Ayo Dosunmu (2). The Bulls had 19-plus 3FGM in only eight previous games in team history.
- PAINT-BALL: The Bulls scored a then season-high 62 points in the paint vs. PHI (12/30), tallying 178 points in the paint over three games (12/26-12/30). This total marked the most paint points recorded by Chicago over a three-game span in 2023-24. Chicago later set a new season high in paint points with 74 at TOR (1/18).







#### OFFENSIVE NIGHTS TO REMEMBER CONTINUED:

MORE LIKE BULLS-SHOW: With eight players scoring in double figures vs. LAL (12/20), the Bulls set a then season high in 3FG% (.529) and matched then season highs in 3FGMs (18), FG% (.545) and FGs (48) on the back of 25 assists.

#### 2023-24 Defensive Review

- <u>ON LOCK:</u> The Bulls held teams to less than 100 points on nine occasions this season (most recent: vs. IND, 3/27/24) and were 8-1 in such games in 2023-24.
- <u>'NO, NO, NO':</u> Chicago tallied a season-high 16 blocks vs. MIN (2/6), which tied for the second-most blocks in a single game in team history. This total included three players with four rejections (Alex Caruso, Andre Drummond, Nikola Vučević). They were the first trio in franchise history to each have at least four blocks in the same game and marked the 27th such occurrence in NBA history at the time (previous NBA occurrence: Memphis' Jonas Valanciunas, Kyle Anderson, Jaren Jackson vs. NOP, 5/10/21).
- PREYING ON MISTAKES: The Bulls were one of the best teams in the NBA in creating points off their opponents' mistakes this season, ranking seventh in total deflections (1,252), tied for seventh in points off turnovers per game (17.2) and eighth in total points off turnovers (1,408) in 2023-24. Here's some of their best moments in that category:
  - Chicago recorded 303 points off turnovers through the first 15 games in 2023-24, which marked the fourth-highest points off turnover total by a
    Bulls team through the opening 15 games of a season since at least 1997-98 (when this information began being tracked). The highest total
    across the first 15 games in franchise history was 331 points off turnovers in 2006-07.
  - The Bulls totaled 85 points off opponent's miscues between Nov. 6 to Nov. 12. This three-game total of points off turnovers, tied the second-highest three-game total in team history (franchise record: 87, 3/29/23 4/2/23).

## **DEFENSIVE NIGHTS TO REMEMBER:**

- WELL, WELL, HOW THE TURNS TABLE': The Bulls tallied 30 points off turnovers vs. PHX (11/8), which marked their second-straight game with at least 30 points off turnovers (11/6-11/8). This was the first time since at least 1997-98 – when play-by-by information first began to be tracked – that Chicago recorded 30-plus points off turnovers in back-to-back games.
- <u>'GIMME' THAT, GIMME' THAT':</u> Chicago recorded a then season-high 12 steals vs. UTA (11/6) with nine of those swipes coming in the first half. Chicago's 12 steals were a part of 22 turnovers that Chicago forced Utah to cough up, which marked the most turnovers any team had against Chicago this season. Utah's mishaps also led to a then season-high 30 points off turnovers for the Bulls (Chicago would later tally a season-high 36 points off turnovers at DET, 4/11).
- CHARITY SIKE: The Bulls held the Brooklyn Nets to five free-throw attempts on Nov. 4, 2023, which marked the lowest total attempts at the
  charity stripe from any NBA team in game in 2023-24 at the time. Brooklyn's five free-throw attempts tied the third-lowest attempts by any Bulls
  opponent in franchise history and the lowest since 2017.

## **NOTABLE PLAYER NOTES**

## **DEMAR DEROZAN**

- MEET ME AT THE LINE: With 11 FTM vs. ATL (4/1), DeMar DeRozan tallied his 40th game of 10-plus FTM while with the Bulls, making him one of five players in team history with as many games (Michael Jordan 263, Chet Walker 57, Bob Love 47, Jimmy Butler 44). DeRozan ranked sixth in the NBA in such games this season (14).
- RUN THEM POCKETS!: DeMar DeRozan recorded a season-high five steals alongside 27 points and six assists vs. WAS (3/25), to become the eighth player in team history to tally minimums of 25 points, five assists and five steals in a single game (Michael Jordan, Scottie Pippen, Norm Van Lier, Reggie Theus, Ron Mercer, Derrick Rose, Jimmy Butler). This was the first such game of DeRozan's career.
- MOVE ON BY: With a season-high 46 points at IND (3/13), DeMar DeRozan (23,582) passed Elgin Baylor (23,149), Dwyane Wade (23,165) and Adrian Dantley (23,177) for 32nd on the NBA All-Time scoring list. DeRozan later scored 27 points vs. IND (3/27) to pass Robert Parish (23,334) for 31st.
- 15 OF THEM THANGS: DeMar DeRozan was named Eastern Conference Player of the Week for games played from March 4 to March 10. DeRozan captured his 15th career Player of the Week Award and his fourth with Chicago, which is tied for the fourth-most weekly honors in Bulls history, posting averages of 29.8 ppg, 5.5 rpg and 6.3 apg during this span. DeRozan is the 24th player in NBA history with 15 POTW awards since the inception of the award in 1979-80 and is the eighth active NBA player with 15 weekly awards.
- 4TH & CLUTCH: DeMar DeRozan ranked first in clutch points per game (4.6), second in the NBA this season in clutch points (182), first in fourth quarter points (550) and first in overtime points scored (56). The 15-year vet is ninth among active players when it comes to total fourth quarters scoring 15 points or more (26) and is sixth among active players in most fourth quarter points scored (5,293). Since 2021-22, DeRozan ranks first in fourth quarter points with 1,659.
- <u>STILL D.E.M.A.R.</u>: <u>DeMar DeRozan</u> logged 35 points (17-19 FT), 10 rebounds and five assists vs. CLE (2/28), which made him one of six NBA players this season to record a game with minimums of 35 points, 15 FTM, 10 rebounds and five assists (Joel Embiid, Jayson Tatum, Luka Doncic, Giannis Antetokounmpo. Paul George).
- <u>'GOINGGG BAACK-TO-BACK'</u>: After tallying 33 points and four steals vs. MIN (2/6), <u>DeMar DeRozan</u> recorded at least 20 points and four steals in back-to-back games (2/3-2/6). He was one of six NBA players this season to log such a streak (De'Aaron Fox, Darius Garland, Tyrese Haliburton, Dejounte Murray, Shai Gilgeous-Alexander 2x) and the ninth player in team history to do so (Michael Jordan, Scottie Pippen, Dwyane Wade, Norm Van Lier, Jimmy Butler, Elton Brand, Ron Mercer, Wilbur Holland).







## **DEMAR DEROZAN CONT.**

- THESE MINS OF MINE: DeMar DeRozan recorded 25 points, five assists, four blocks and three steals vs. TOR (1/30). DeRozan was one of three players in the NBA (Anthony Davis, Victor Wembanyama) this season to tally minimums of 25 points, five assists, four blocks and three steals in a single game and the second player in team history to record a game of this sort (Michael Jordan 12x).
- <u>GET A PLATE</u>, <u>EVERYONE EATS</u>: <u>DeMar DeRozan</u> tallied 32 points and 10 assists at LAL (1/25), which marked the second time this season he produced a 30-point/10-assist game and his fourth such game while with the Bulls. <u>DeRozan</u> is one of six players in team history to log four or more games of this sort while wearing a Bulls jersey (Michael Jordan 38; Derrick Rose 9; Guy Rodgers 7; Scottie Pippen 5; Clem Haskins 4).
  - o DeRozan also had six games this season with at least 20 points and 10 assists. He is one of seven players in team history with six or more such games in a single season (Michael Jordan 4x, Derrick Rose 2x, Reggie Theus 2x, Guy Rodgers, Clem Haskins, Kirk Hinrich).
- <u>DEMAR & MIKE:</u> <u>DeMar DeRozan</u> logged 41 points and 11 assists at MIL (12/11) to become the first Bulls player since 1992-93 to record minimums of 40 points and 10 assists in a single game (Michael Jordan vs. WAS, 12/23/92). <u>DeRozan</u> joined Jordan (9x) as the only two players in Bulls history to record such a game.
- <u>DEEBO FLIPS THE BIRD:</u> <u>DeMar DeRozan</u> scored 16 points at DAL (11/1), to surpass Larry Bird (21,791 pts) for 38th on the NBA's all-time scoring list.
   <u>DeRozan</u> is one of four players who has suited up for the Bulls during their career to score 23,000 or more points (Michael Jordan, Robert Parish, Dwyane Wade).

## **COBY WHITE**

- CHICAGO'S 3-POINT KING: With his second 3FGM vs. NYK (4/9), Coby White broke Chicago's single-season 3FGM mark with 205 3FGM at the time (previous record: 204 Zach LaVine, 2022-23). White finished the 2023-24 season with 209 3FGM.
- <u>ELITE COMPANY: Coby White</u> was one of three players in the NBA this season (Luka Doncic, Dejounte Murray) with at least 1,000 points, 350 rebounds, 400 assists and 200 3FGM.
- AN UNSUNG IMPACT: Coby White was among the NBA leaders in several hustle categories, ranking second in three-point shots contested per game as
  a defender (3.5), second in total three-point shots contested as a defender (275) and 10th in the NBA in total loose balls recovered (71).
- PERIMETER THREAT: Coby White had a career-high 37 points (5-9 3FG) vs. SAC (3/4), which gave him six games this season with 30-plus points and five-plus 3FGM. White joined Zach LaVine (4x) as the only players in Bulls history with six or more such games a single season.
- ON PACE: Coby White recorded his 150th 3FGM this season while at ORL (2/10), reaching this mark in 53 games and to become the second-fastest player in Bulls history to reach 150 3FGM in a season. (Zach LaVine 43 games in 2020-21, 49 games in 2019-20, 53 games in 2021-22).
- FOURTH QUARTER BARRAGE: Coby White scored 21 (7-8 FG, .875 FG%) of his 33 points in the fourth quarter vs. MIN (2/6), which marked the second time in his career scoring 20 or more points in the fourth quarter (23 points, 4Q vs. NYK, 11/12/19).
- <u>'AYE! LEMME GET A 20-PIECE, WHITE': Coby White</u> has scored at least 20 points in 37 games this season, which marked a career high for the most such games he has recorded in a single season during his career.
- ON THE RISE: Coby White had three 3FGM vs. CHA (1/5), helping him surpass Scottie Pippen (664) for fourth all-time in Bulls history in 3FGM. White has now connected on 769 threes while wearing a Bulls uniform.
- YOUNG BULL: Coby White joined Derrick Rose, Michael Jordan, Luol Deng, Reggie Theus and Ben Gordon as the sixth player in Bulls history to tally 4,000 career points at age 23 or younger, following 14 points at PHI (1/2).
- <u>A WHITE NOVEMBER.</u>: AND <u>DECEMBER</u>: Coby White made at least three three-pointers in 14 consecutive games (11/18-12/16), which marked a franchise record for the longest streak of this sort in team history. White's hot streak is also tied for the longest such streak in the NBA in 2023-24 (Desmond Bane), though White was the first player this to record such a streak standing at least 14 games.
  - At the time, White joined Stephen Curry, James Harden, Fred VanVleet and Duncan Robinson as the only players in NBA history to record a streak with three-plus 3FGM in 14 or more straight games. Memphis' Desmond Bane has since joined that group.
  - Between Nov. 18 and Dec. 31, White ranked third in the NBA with 76 three-pointers during that span. He drained 47 threes in the month of November, which tied for the sixth most three-point makes in the NBA during that month and finished tied for ninth in the NBA in 3FGM in the month of December (45).
- <u>COBY'S 10-DAY RAIN (REIGN):</u> Coby White tallied five 3FGM vs. DEN (12/12), which gave him 50 total 3FGM across 10 games (11/22-12/12). This
  marked the most 3FGM over a 10-game span by any player in Bulls history. White wields the top-five such totals during a 10-game span in team history
  (previous: 49, 11/20/23-12/11/23).
- <u>'ON FOE NEM!': Coby White</u> recorded five 3FGM vs. BKN (11/26), becoming the first player in franchise history to record five-straight games (11/18-11/26) with four-plus 3FGM. This run is the longest such streak in his career, which made White (3x) one of two Bulls players in team history to have multiple streaks of at least four games with four-plus 3FGM (Zach LaVine, 4x).
  - White is one of 16 NBA players this season to record at least five-straight games with four-plus 3FGM and was the first player in the NBA in 2023-24 to record such a streak twice (12/8-12/16).
- WHITE-HOT: Coby White tallied seven 3FGM vs. OKC (11/22), tying the second-most 3FGM he has made in any game in his career (record eight vs. NOP, 2/10/21). White made seven-plus 3FG for the fifth time in his career and first time since May 7, 2021. Here's more on his career night:
  - White had five 3FGM in the second quarter vs. OKC (11/22), tying his second-highest 3FGM total in a quarter in his career. White's record is seven 3FGM vs. NYK (4Q 11/12/19) and he also had five 3FGM vs. NOP (3Q 2/10/21).





## NIKOLA VUČEVIĆ

<u>DOUBLE-DOUBLE LADDER:</u> Nikola Vučević tallied 29 points and 11 rebounds at NYK (4/14), which marked his 158th career double-double with Chicago.
 <u>Vučević</u> ranks eighth in Bulls history in double-doubles.

Bulls All-Time Double-Double Leaders								
Rank	Player	Double-Doubles						
1	Artis Gilmore	288						
2	Scottie Pippen	200						
3	Horace Grant	194						
4	Joakim Noah	187						
5	Michael Jordan	180						

В	Bulls All-Time Double-Double Leaders											
Rank	Player	Double-Doubles										
6	Tom Boerwinkle	164										
7	Jerry Sloan	162										
8	Nikola Vučević	158										
9	David Greenwood	155										
10	Mickey Johnson	129										

• REBOUND CHASER: Nikola Vučević finished 2023-24 ranked eighth in the NBA in total rebounds (801) this season, and with 16 rebounds recorded at SAS on Jan. 13, Vučević reached and surpassed the 9,000 career-rebound plateau. Vučević is one of five active players with 9,000-plus rebounds. Here's where he ranks among active players:

Total F	Rebound Leaders Amo	ng Active Players
Rank	Player	Rebounds
1	LeBron James	11,185
3	Andre Drummond	10,671
2	DeAndre Jordan	10,501
4	Nikola Vučević	9,435
5	Kevin Love	9,403

- HALF FULL: Nikola Vučević had 14 points and 10 rebounds in the first half at LAC (3/9), which marked his 22nd half with at least 10 points/10 rebounds while with Chicago. Since the play-by-play era began (1997-98), Vučević leads Chicago in such halves recorded and is the only Bull with 20-plus such halves.
- TWO FOR 75: Nikola Vučević tallied a season-high 33 points and 11 rebounds at GSW (3/7), which marked his first 30-point/10-rebound game of 2023-24 and his 75th double-double with Chicago. Vučević was one of four active players at the time (LeBron James, Kevin Love, Anthony Davis) with 75-plus games of 20/10 with two different teams (80 with Chicago, 161 with Orlando) during their career and one of 18 players in NBA history to do so.
- 15 G's, MY BOYI: Nikola Vučević scored 23 points at UTA (3/6) Nikola Vučević to surpassed 15,000 career points. Vučević (15,370) is the 21st active player to score 15,000 points and is one of three active players with at least 15,000 career points and 9,000 career rebounds (LeBron James, Kevin Love).
- <u>'20&10? C'MON, THAT'S SLIGHT':</u> Nikola Vučević tallied 29 points and 11 rebounds at NYK (4/14), which marked his 80th game with 20-plus points and 10-plus rebounds while with Chicago. Vučević passed Jerry Sloan (70) for fifth in team history in games with at least 20 points and 10 rebounds.
- <u>BUCKETS & BOARDS:</u> Nikola Vučević logged 26 points and 17 rebounds at ORL (2/10), which marked his sixth game in 2023-24 with at least 20 points and 15 rebounds. <u>Vučević</u> has recorded these minimums 20 times with Chicago, which ranks second all-time in Bulls history in 20-point/15-rebound games (Artis Gilmore, 74; Tom Boerwinkle, 18; Charles Oakley, 17; Mickey Johnson, 16; Jerry Sloan, 15).
- PRIMETIME NIK: Nikola Vučević notched 26 points and 17 rebounds at ORL (2/10), which marked his sixth game with at least 20 points and 15 rebounds this season and his second game with at least 25 points and 15 rebounds. Vučević is one of 10 players in the NBA this season with at least six 20/15 games and one of 14 players with multiple games of 25/15.
- <u>FO'-SEVEN-FIVE</u>: Nikola Vučević tallied 26 points and 12 rebounds at MIL (11/14), which marked the 475th double-double of his career. Vučević leads all active NBA centers in career double-doubles recorded (514).
- <u>FEELING BULLISH:</u> With 21 points and 20 rebounds at DAL (11/1), Nikola Vučević logged his first 20-point/20-rebound game in a Bulls uniform and his eighth career game of that sort. He is the 18th player in Bulls history to record a 20-point/20-rebound game.
  - Vučević's production marked his second-straight game with at least 15 points and 15 rebounds (10/29-11/1). Vučević is one of 14 players in the NBA in 2023-24 with consecutive 15-point/15-rebound games.

## **ALEX CARUSO**

- <u>SWIPES AND TREYS: Alex Caruso</u> finished with a career-high seven 3FGM to go along with five steals at MIN (3/31), to become the second player in team history with seven-plus 3FGM and five-plus steals in a game. <u>Caruso</u> joined Nikola Mirotić as the only players in Bulls history to do so.
- <u>DEALING WITH REJECTION:</u> With a career high tying four rejections vs. MIN (2/6), <u>Alex Caruso</u> recorded one or more blocks in a career-best 17-straight games (12/30–2/6). This marked the longest streak of this sort by any NBA guard or forward this season and tied the sixth-longest such streak in 2023-24.
   <u>Caruso</u> was one of seven players in the NBA this season with a block streak stretching 17 or more games (Victor Wembanyama, Anthony Davis, Rudy Gobert, Myles Turner, Walker Kessler, Chet Holmgren).
- <u>SWIPES IN A HALF:</u> Alex Caruso totaled three steals in the first half at MIN (3/31), which marked the eighth time this season he recorded three-plus steals in a half. Since the 2021-22 season, Caruso (26) ranks first for the most halves with three-plus steals among all NBA players.
- INVASIVE SPECIE: Alex Caruso ranked first in the NBA in deflections per game (3.7) and tallied 265 deflections in 2023-24, which stood second in the NBA and first in the Eastern Conference.
- 3 & D: Alex Caruso tallied three blocks alongside five 3FGM at PHX (1/22), which made him the first Bulls player since 2017-18 to tally such minimums. Caruso is one of four players (S. Pippen, N. Mirotic, J. Holiday) in Bulls history to record at least three blocks and five 3FGM in a game.







## ALEX CARUSO CONT.

- WHO'S THERE? ... 'BOARD MAN': Alex Caruso recorded a career-high 13 rebounds vs. TOR (10/27) en route to his first double-double of the season (13 points, 13 rebounds). This marked the sixth double-double of his career.
- AC AND SCOTTIE: Alex Caruso (136 3FGM, 120 steals, 70 blocks in 2023-24) joined Scottie Pippen (109 3FGM, 232 steals, 89 blocks in 1994-95) as the only Bulls to ever record at least 100 3FGM, 80 steals, 60 blocks in a single season.
- KLEPTO CARUSO: Alex Caruso was the only player in the NBA this season with at least 100 steals and 70 blocks.

NBA F	NBA Players with at least 100 steals and 70 blocks in 2023-24												
Team	Player	Steals	Blocks										
CHI	Alex Caruso	120	70										

\*\*\*Caruso was also the only player in the NBA with 130-plus 3FGM, 100-plus steals and 60-plus blocks this season, becoming the first NBA player to do so since 2020-21 (Robert Covington) and the first player in franchise history to record such a season.

#### ANDRE DRUMMOND

- MO' BOARDS, NO PROBLEMS: Andre Drummond logged 26 rebounds vs. CLE (2/29), which marked his second game with 25-plus rebounds in 2023-24, joining Artis Gilmore (three such games in 1977-78) and Dennis Rodman (three such games in 1997-98) as the only Bulls with multiple games of 25-plus rebounds in the same season. Drummond is the only NBA player this season with multiple games of 25-plus rebounds.
- ALL-TIME REBOUND RUN: Andre Drummond recorded 97 rebounds over five games (12/26-1/3), which marked the most rebounds over a five-game stretch by any Bulls player since Dennis Rodman (99 rebounds 12/29/97-1/6/98).
- NEW YEAR'S STREAK: Andre Drummond tallied 15-plus boards across five consecutive games going into the New Year (12/26-1/3). At the time, this streak was the longest such streak in the NBA this season (Domantas Sabonis and Anthony Davis later tied Drummond at five games); and made him one of five players in Bulls history to hold such a streak, joining Dennis Rodman (6x), Tom Boerwinkle (2x), Charles Oakley (1x) and Clifford Ray (1x).
- <u>'BIG DRUUMMM'.</u>: Andre Drummond notched 15 points and 23 rebounds vs. PHI (12/30), which marked his third-straight game (12/26-12/30) with 15 or more rebounds at the time. During this span, <u>Drummond</u> grabbed 64 rebounds across three games which was the highest three-game rebounding total by any Bulls player since Dennis Rodman (64) in January of 1998.
  - Drummond was one of five NBA players (Domantas Sabonis, Rudy Gobert, Jusuf Nurkic, Jalen Duren) with three or more 20-plus rebound games in 2023-24.
- FIRST HALF DOMINANCE.: Andre Drummond had 12 rebounds in the first half vs. IND (12/28), which marked his second-straight game with 10-plus rebounds in the first half (12/26-12/28). Drummond was the first player in the NBA this season to do so.
- THE GLASS G.O.A.T.: In his first start of the season, Andre Drummond recorded 24 points, 25 rebounds, three steals and two blocks vs. ATL (12/26), to become the first player in Bulls history to reach such minimums in a game and the sixth in NBA history to do so (H. Olajuwon, C. Barkley, R. Tarpley, C. Webber, D. Howard). Let's take a deeper look into Drummond's historic night:
  - Andre Drummond became first Bulls player with 25 rebounds in a game since Dec. 15, 2006 (Ben Wallace) and was the eighth player in team
    history with 25 rebounds in a game (Wallace, D. Rodman, C. Oakley, M. Landsberger, A. Gilmore, T. Boerwinkle, J. Washington).
  - Drummond has logged 45 career games with at least 20 points and 20 rebounds tying Bob Lanier (45) for 15th in NBA history, while wielding
    the second-most 20-point/20-rebound games over the last 25 seasons (D. Howard 51).
  - Drummond was one of 13 NBA players (including teammates Nikola Vučević and Adama Sanogo) with a 20/20 game in 2023-24.
- ANOTHER FIRST EVER: Andre Drummond notched 12 points, eight rebounds, two blocks and five steals in 19 minutes off the bench vs. SAS (12/21).
   Drummond is the first player in NBA history to tally minimums of 12 points, eight rebounds, two blocks and five steals in less than 20 minutes played in a single game.
- OFF THE BENCH: This season Andre Drummond ranked first in games with 10-plus rebounds off the bench (20), second in total rebounds (529) off the bench, second in double-doubles among NBA reserves (10) and is the NBA's all-time leader in double-doubles recorded in less than 15 minutes played in a single game (5). Drummond is the first Bulls player to ever record back-to-back seasons of 400-plus rebounds as a reserve (444, 2022-23).
- <u>ONE-DRUM BAND</u>: Andre Drummond recorded 14 rebounds in 12 minutes off the bench vs. ORL (11/15), becoming the first player in NBA history to record 14 or more rebounds in 12 minutes or less played in an NBA game.
- ALL-TIME REBOUNDER: Andre Drummond became the 43rd player in NBA history to record 10,000 rebounds in a career with seven rebounds vs. UTA (11/6). Drummond is one of three active players in the 10,000-rebound club (LeBron James and DeAndre Jordan) and is the eighth player to ever suit up for the Bulls and reach the 10,000-rebound plateau. Drummond joined Dennis Rodman (1/14/97) and Pau Gasol (4/2/16) as the only three players to tally their 10,000th career rebound while wearing a Bulls jersey.

Bulls Play	ers with 10k+ Career Rebounds
Player	Career Rebounds
Robert Parish	14,715
Nate Thurmond	14,464
Charles Oakley	12,205
Dennis Rodman	11,954
Pau Gasol	11,305
Andre Drummond	10,671
Ben Wallace	10,482
Tyson Chandler	10,467





## **ZACH LAVINE**

- <u>ONE OF SEVEN:</u> Zach LaVine recorded 25 points, 13 rebounds, seven assists and three steals vs. HOU (1/10), to become the seventh player in Bulls history to post such minimums in a game (Norm Van Lier, Michael Jordan, Charles Oakley, Scottie Pippen, Kirk Hinrich, Jimmy Butler).
- 'QUARTER, HALF, THREE! AYE!': Zach LaVine knocked down five three-pointers in the first half at DAL (11/1) which marked his second outing with five three-pointers made in a half this season. He was the first player in the NBA this season to record multiple halves with five-plus 3FGM. LaVine has 14 such halves in his career the most in Bulls history since 1996-97 when play-by-play information started being tracked.
- <u>'TONIGHT, WILL BE THE NIGHT THAT I SCORE FOR YOUUU': Zach LaVine</u> scored a career-high 51 points (19-33 FG, 7-13 3FG) at DET (10/28), which marked his second career game with 50-plus points. LaVine joined Michael Jordan and Jimmy Butler as the only players in franchise history with multiple 50-point games and became one of two players in team history (Michael Jordan) to score 50-plus points alongside five-plus 3FGM while shooting .500 or better from the floor.
- FLIGHT 8 ASCENDING: Zach LaVine is climbing up Chicago's all-time scoring list. Here are the Bulls top-10 scorers in team history:

	Bulls All-Time Leading Scorers											
Rank	Player	Points	Games									
1	Michael Jordan	29,277	930									
2	Scottie Pippen	15,123	856									
3	Bob Love	12,623	592									
4	Luol Deng	10,286	637									
5	Jerry Sloan	10,234	696									

	Bulls All-Time Leading Scorers           Rank         Player         Points         Games           6         Chet Walker         9,784         474           7         Artis Gilmore         9,288         482											
Rank	Player	Points	Games									
6	Chet Walker	9,784	474									
7	Artis Gilmore	9,288	482									
8	Zach LaVine	9,049	374									
9	Kirk Hinrich	8,536	748									
10	Reggie Theus	8,279	441									











## **NBA LEAGUE LEADERS**

## \*Statistics as of 4/15/24


ALEX CARUS	60	
Category	NBA Rank	Total/Per Game/%
Contested Threes Per Game (as a defender)	T-6	3.1
Contested Threes Per 36 (as a defender)	T-9	3.9
Deflections Per Game	1	3.7
Deflections Per 36	2	4.7
Loose Balls Recovered Per Game	T-5	1.0
Steals per game	T-3	1.7
Total Deflections	2	265
Total Steals	3	120
DEMAR DERO	ZAN	
Category	NBA Rank	Total/Per Game/%
2-Point Field Goals Made	10	563
2-Point Field Goals Made (Pullups)	2	277
Clutch Points	2	182
Clutch Points Per Game (min. 20 GP)	1	4.6
Free Throws Attempted	3	612
Free Throws Attempted Per Game	T-4	7.7
Free Throws Made	2	522
Free Throws Made Per Game	T-4	6.6
Minutes Per Game	1	37.8
Total Minutes	1	2,989
ANDRE DRUMN	IOND	
Category	NBA Rank	Total/Per Game/%
Defensive Rebounding Percentage	1	33.1
Offensive Rebounding Percentage	1	18.7
Offensive Rebounds Per 36 Minutes (min. 40 GP)	1	7.1
Offensive Rebounds Per Game	4	3.4
Rebounding Percentage	1	25.7
Rebounds Per 36 Minutes (min. 40 GP)	1	18.9
Rebounds Per Game	17	9.0
Total Rebounds	14	708
Total Offensive Rebounds	4	265
Total Second Chance Points	7	263
NIKOLA VUČE		T ( 1/D 0 10/
Category	NBA Rank	Total/Per Game/%
Total Rebounds	8	801
Rebounds Per Game	T-10	10.5
Total Offensive Rebounds	10	210
Offensive Rebounds Per Game	T-12	2.8
Total Defensive Rebounds	8	591
Defensive Rebounds Per Game	11	7.8
Total Screen Assists	5	317
Screen Assists Per Game	7	4.2
Total Screen Assists Points Total Contested Threes (as a defender)		677 219
Contested Threes (as a defender)  Contested Threes Per Game (as a defender)	8 T-10	2.9
Total Double-Doubles	7	2.9 45





## \*Statistics as of 4/15/24

COBY WHIT	Έ	
Category	NBA Rank	Total/Per Game/%
Total 3-Point Field Goals Made	20	209
Total Contested Threes (as a defender)	2	275
Contested Threes Per Game (as a defender)	2	3.5
Total Minutes	3	2,881
Minutes Per Game	7	36.5
Total Charges Drawn	T-22	10
Total Offensive Fouls Drawn	3	50
Total Loose Balls Recovered	10	71
Defensive Loose Balls Recovered	T-5	42









								M	ILESTON	IE MC	NITC	)R									
PLAYER	PTS	N	DA	REB	N	DA	AST	N	DA	STL	N	DA	BLK	N	DA	OREB	N	DA	DREB	N	DA
L. Ball	3,000	5		1,500	53		1,600	37		400	9		200	38		300	38		1,200	15	
O. Bitim					-				-		-							-			
J. Carter	2,000	8		750	102		700	89	-	200	-	11/15/23	100	4		100	-	2/24/23	600	72	
A. Caruso	2,500	25		1,250	208		1,100	59	-	500	30		200	17		200		2/3/24	900	78	
T. Craig	2,500	-	3/13/24	1,750	21		500	41	-	200	-	11/3/23	300	57		600	51	-	1,200	20	
D. DeRozan	15,000		10/31/19	5,000	90		3,000		1/14/21	1,200	92		400	39		800	15	-	3,000		1/5/21
A. Dosunmu	2,500	210		750	100		800	96	-	200	10		100	9		100		1/15/24	600	76	
H. Drell		-			-				-									-			
A. Drummond	11,500	500		7,500		10/30/19	1,100	27	-	1,100	6		1,200	70		3,000		5/7/21	3,000		3/9/17
Z. LaVine	12,000	134		2,500	150		2,300	15		600	87		200	29		300	29	-	2,100	21	
J. Phillips		-					-			-	-			-		-	-	-	ļ	-	
A. Sanogo		-							-		-							-			
T. Taylor	500	47		250		3/1/24			-	-						100		10/24/22	100		12/30/23
D. Terry		-					100		4/12/24	-	-								100		4/9/24
N. Vučević	15,000	-	3/6/24	7,500		2/12/22	2,600	44	-	800	40		800	7		2,300	44	-	3,000		12/6/17
C. White	5,000	104		1,500	234		1,300	12		200		1/22/24				100		12/14/23	1,200	67	
P. Williams	2,000	-	1/3/24	1,000	111		300	20	-	200	15		100	-	2/9/23	200	-	12/30/23	700	18	
"N" = Needs, "DA" =	Date Acq	uired																			

PLAYER	FGM	N	DA	GAMES	N	DA	FGA	N	DA	3FGM	N	DA	3FGA	N	DA	FTM	N	DA	FTA	N	DA
L. Ball	1,200	83	-	300	48		3,000	210	-	600	5		1,750	117	-	200	34	-	250		5/1/21
O. Bitim			-						-		-							-			
J. Carter	800	74	-	400	24		2,000	166	-	500	63		1,250	110		100		12/21/23	-	-	
A. Caruso	900	35	-	400	37		2,000	32	-	400	35		1,000	40		400	20	-	500	-	3/21/24
T. Craig	1,000	9	-	500	68		2,250	63	-	400	1		1,250	120	-	200		2/6/24	250		2/7/23
D. DeRozan	3,000		1/3/16	1,200	90		7,500		4/1/16	600	69		2,000	209	-	3,000		3/23/17	7,500	163	
A. Dosunmu	1,000	81	-	200		1/22/24	2,000	176	-	300	52		750	80	-	200		3/31/24	250	-	3/21/24
H. Drell			-						-						-			-			
A. Drummond	3,000		1/29/19	900	36		7,500	-	1/7/22						-	1,800	61	-	3,750	144	
Z. LaVine	3,000	-	11/24/21	600	20		7,500		11/9/22	1,300	6		3,500	114		2,200	82	-	2,750	210	
J. Phillips	-		-						-						-			-			
A. Sanogo	-		-						-									-	-		
T. Taylor	200	6	-	100	5		250	-	12/2/22						-			-	-	-	
D. Terry	100		4/14/24	100	3		250	21	-		-				-			-		-	
N. Vučević	3,000		10/19/18	900	1		7,500	-	11/10/19	800	31		2,500	244		1,500	59	-	2,000	123	
C. White	1,800	30	-	400	52	-	4,250	109	_	800	31		2,250	167	-	600	13	-	750	58	-
P. Williams	800	18	-	200	-	12/21/23	1,750	84	_	300	57		500		11/28/23	300	37	-	250	-	3/3/23

<sup>&</sup>quot;N" = Needs, "DA" = Date Acquired







Billy Donovan

Head Coach • Fourth Season with Bulls • Ninth Season as an NBA Head Coach

CAREER REGULAR SEASON RECORD (9TH SEASON): 399-319 (.556) REGULAR SEASON RECORD WITH BULLS (4TH SEASON): 156-162 (.491) CAREER PLAYOFF RECORD (7 PLAYOFF APPEARANCES): 20-27 (.426)
PLAYOFF RECORD WITH BULLS (2 PLAYOFF APPEARANCES): 2-4 (.333)

Entering his fourth season as head coach of the Chicago Bulls ... was named October/November NBA Coach of the Month in 2021-2022 ... in the same season he led the Bulls to a 46-36 record and its first playoff appearance in five seasons ... previously, Donovan spent five seasons as head coach for the Oklahoma City Thunder ... was named the 2020 recipient of the Michael H. Goldberg NBCA Coach of the Year Award, along with Mike Budenholzer ... while in OKC, his teams amassed a record of 243-157 (.608) and made five consecutive trips to the playoffs ... his winning percentage at the conclusion of the 2019-20 season ranked 16th (min. 100 games) in NBA history, and trailed only Nick Nurse (.721), Steve Kerr (.709) and Gregg Popovich (.675) among active coaches ... he is also one of only four active first-time head coaches in the league (along with Rick Carlisle, Kerr and Erik Spoelstra) to lead their teams to the playoffs in each of their first five seasons as a head coach ... in 2015-16, his first season with the Thunder, he guided the team to a record of 55-27 (.671), as it claimed the Northwest Division title and advanced to the Western Conference Finals.

Donovan's 55 wins that season put him in select company, as he became just the third first-year head coach over the previous 15 seasons to win 55 or more games in his first season ... on April 5, 2017, at Memphis, the Thunder defeated the Grizzlies 103-100 for Donovan's 100th career victory in the NBA, and with the win, he became the first NBA head coach to win 100 or more games in his first two seasons after coming straight from the collegiate level ... he claimed his 200th career coaching win on Oct. 27, 2019, versus Golden State ... prior to his arrival in Oklahoma City, Donovan held a 19-year stint as the head coach at the University of Florida ... he coached his teams to an overall record of 467-186 (.715), and his time was highlighted by back-to-back National Championships in 2006 and 2007... the consecutive titles marked the first time a men's program won two straight basketball championships since Duke in 1991 and 1992 ... he also led the Gators to the Final Four in 2000 (losing in the NCAA Championship Game) and 2014, while making 14 trips to the NCAA Tournament and two appearances in the NIT ... his Gator teams posted 16 straight seasons with 20 or more wins, three campaigns with 30 or more wins, 17 consecutive trips to the postseason and six SEC Championships ... in 2014-15, at the age of 49 years old, he became the second-youngest coach in NCAA history (Bobby Knight, 48-years old) to post 500 wins ... he has been the recipient of numerous collegiate coaching awards including ESPN.com's National Coach of the Year (2011), the Wooden Award's "Legends of Coaching" Honor (2010) and SEC Coach of the Year (2011, 2013, 2014).

BILL	BILLY DONOVAN'S OVERALL RECORD REGULAR SEASON											
0045.40			C74									
2015-16	Thunder	55-27	.671									
2016-17	Thunder	47-35	.573									
2017-18	Thunder	48-34	.585									
2018-19	Thunder	49-33	.598									
2019-20	Thunder	44-28	.611									
2020-21	Bulls	31-41	.431									
2021-22	Bulls	46-36	.561									
2022-23	Bulls	40-42	.488									
2023-24	Bulls	39-43	.476									
TOT	ALS	399-319	.556									

BILLY DON	OVAN'S	ALL-	TIME R	ECORD V	S. THI	E NBA	A (EN	TERING 04/19/2	024)			
VS. WEST CONFE							`					
TEAM	W	L	TEAM		W	L	TEA	M	W	L		
Jazz	21	6	Clippe	rs	13	14	Griz	zlies	15	10		
Nuggets	12	15	Kings		13	13	Mav	ericks	15	10		
Thunder	3	5	Lakers	3	15	11	Peli	cans	18	8		
Timberwolves	17	10	Suns		13	12	Roc	kets	15	11		
Trail Blazers	15	13	Warrio	ors	8	17	Spu	rs	13	14		
NORTHWEST	68	49	PACIF	IC .	62	67	SOL	JTHWEST	76	53		
VS. EAST CONFERENCE: 193-150												
TEAM	W	L	TEAM		W	L	TEA	M	W	L		
76ers	12	12	Bucks		10	15	Haw	ks	13	10		
Celtics	9	14	Bulls		6	4	Heat		13	11		
Knicks	12	11	Cavali	ers	11	14	Hor	nets	18	5		
Nets	13	9	Pacers	S	13	12	Mag	ic	13	11		
Raptors	15	9	Piston	S	20	5	Wiza	ards	15	8		
ATLANTIC	61	55	CENT	RAL	60	50	SOL	JTHEAST	72	45		
CAREER REGULA	AR SEA	SON	RECOR	D: 399-31	9							
REGULAR SEASO	ON REC	ORD	WITH B	ULLS: 150	6-162							
2023-24 COACHES	CHAL	LENG	Ε	TOTAL	SUC	SUCCESSFUL UNSUCCESS			FUL	PCT		
Chicago Bulls				1	Ť	0	0 1			0.0%		

Donovan's first experience as a head coach came in 1994 at Marshall University after serving as a graduate assistant
at Kentucky from 1989-1994 in two seasons with the Thundering Herd, he posted a record of 35-20 (.636) he
served as the head coach of USAB's U18 and U19 National Teams from 2012-14 over that time, his squads
compiled a record of 19-0 and claimed three gold medals during national team competition played four seasons at
Providence (1983-87) and averaged 20.6 ppg his senior year, helping lead the Friars to the 1987 Final Four that
season he earned Southeast Regional Most Outstanding Player honors, and also was named to the 1987 All-Big East
first team, the 1987 Big East All-Tournament team and was an honorable mention All-American drafted by the Utah
Jazz in the third round (68th overall) of the 1987 NBA Draft and played a total of 44 games with the New York Knicks
in 1987-88 in 1999, he was inducted into the Providence College Hall of Fame 56 years old he and his wife,
Christine, have four children: Billy, Hasbrouck, Bryan and Connor.







## #2 Lonzo Ball

## Guard • 6-6 • 197lbs • 27/10/97 • UCLA/USA

5 Years Pro

SEASON	GP	GS	PPG	RPG	APG	SPG	BPG	MPG	FG%	3FG%	FT%
			** No	Games F	layed 202	3-24 Reg	ular Seas	on **			
	POIN	ITS			REB	AST	BLK	STL			
	10	+	20+	30+	10+	10+	3+	3+	DBL-DBL	TPL	-DBL
2023-24										-	-
Career	15	2	27	2	25	41	8	56	37	3	3

RECENT GAMES	S													
OPPONENT	W/L	MIN	FG-A	3P-A	FT-A	OR	DR	TR	Α	PF	ST	TO	BS	PTS
4/17 vs. ATL	W			•		In	active	- Injury						

## 2023-24 Highlights:

▼ Missed 82 games due to Left Knee Surgery (10/25 to 4/14)

## Career Highlights:

- ▼ Tied a career-high 33 points vs. GSW (5/4/21)
- ▼ Named to the NBA's All-Rookie Second Team in 2018
- ▼ Two-time participant of the NBA's Rising Stars Game during All-Star Weekend (2017-18, 2018-19)
- ▼ Became the youngest player in NBA history to ever record a triple-double (11/17/17)
- ▼ Has suited up for the L.A. Lakers, New Orleans and Chicago
- To Drafted with the No. 2 overall pick in the 2017 NBA Draft by the Los Angeles Lakers





## #17 Onuralp Bitim

## Forward • 6-6 • 205lbs • 31/3/99 • Bursaspor (Turkey)/Turkey

Rookie

SEASON	GP	GS	PPG	RPG	APG	SPG	BPG	MPG	FG%	3FG%	FT%	
2023-24	23	1	3.5	1.4	0.6	0.09	0.09	11.7	.381	.273	.800	
	POIN	ITS			REB	AST	BLK	STL				
	10	+	20+	30+	10+	10+	3+	3+	DBL-D	BL	TPL-DBL	
2023-24	2											
Career	2											

Caleei														
RECENT GAMES	3													
OPPONENT	W/L	MIN	FG-A	3P-A	FT-A	OR	DR	TR	Α	PF	ST	TO	BS	PTS
4/17 vs. ATL	W					In	active	- Injury	i					

## 2023-24 Highlights:

- ▼ Made his first NBA start at WAS (4/12)
- Scored a career-high 17 points vs. DAL (3/11)
- ▼ Scored his first NBA points with 10 vs. CLE (2/28), including career highs in 3FGM (2) and rebounds (6)
- ▼ Made his NBA debut at DEN (11/4)
- ▼ Was inactive in 46 games and logged 13 DNPs.

- ▼ Ranked top-10 in the Basketbol Süper Ligi (BSL) in 3FGM (first 85), total points (second 551), FGM (second 199 (seventh .409) with Bursapor in 2022-23
- ▼ Named Second Team All-EuroCup in 2022-23
- ▼ Was the only EuroCup player in 2022-23 to average more than 16.0 ppg, 3.0 rpg and 3.0 apg
- ₹ 2020 Turkish League Slam Dunk Champion
- Scored a career-high 32 points vs. Sakarya (4/10/19)
- ₹ 2019 BSL Champion with Anadolu Efes

24)
24)
age









## #5 Jevon Carter

## Guard • 6-1 • 200lbs • 14/10/95 • West Virginia/USA

5 Years Pro

6 Years Pro

**CAREER HIGHS** 

36 at OKC 11/9/22

SEASON	GP	GS	PPG	RPG	APG	SPG	BPG	MPG	FG%	3FG%	FT%	
2023-24	72	0	5.0	0.8	1.3	0.51	0.22	13.9	.378	.329	.571	PTS
	POIN	ITS			REB	AST	BLK	STL				FGI
	10	+	20+	30+	10+	10+	3+	3+	DBL-D	BL TI	PL-DBL	FG/
2023-24	14	1	1			1	-	4	1			
Career	66	6	10	2	1	2	1	21	3			3FC
	_											

RECENT GAMES	S														
OPPONENT	W/L	MIN	FG-A	3P-A	FT-A	OR	DR	TR	Α	PF	ST	TO	BS	PTS	ı
4/17 vs. ATL	W	1:49	0-0	0-0	0-0	0	0	0	0	1	0	0	0	0	1

## 2023-24 Highlights:

- ▼ Had one double-double with 20 points and career-high-tying12 assists at WAS (4/12)
- ▼ Tallied two-plus 3FGM in 20 games, at least three 3FGM in nine games

## Career Highlights:

- ▼ Posted career highs of 8.0 ppg, 2.5 rpg, 2.4 apg and 0.8 spg in 22.3 mpg over 81 games in 2022-23
- ▼ Made NBA Finals appearance with the Phoenix Suns in 2021
- Thas suited up for Memphis, Phoenix, Brooklyn, Milwaukee and Chicago
- ▼ Drafted 32nd overall by the Memphis Grizzlies in the 2018 NBA Draft
- 🔻 Became the first major conference player and fifth player ever in NCAA history to tally 1,500 points, 500 rebounds, 500 assists and 300 steals in a career while at West Virginia



2023-24 HIGHS

20 at WAS 4/12/24



# #6 Alex Caruso Guard • 6-5 • 186lbs • 28/2/94 • Texas A&M/USA

SEASON	GP	GS	PPG	RPG	APG	SPG	BPG	MPG	FG%	3FG	%	FT%
2023-24	71	57	10.1	3.8	3.5	1.69	0.99	28.7	.468	.40	8	.760
	POIN	TS			REB	AST	BLK	STL				
	10-	+	20+	30+	10+	10+	3+	3+	DBL-D	BL	TPI	L-DBL
2023-24	39	1	2		1	1	6	16	1			
Career	97		5	1	4	4	8	55	6			

RECENT GAMES														
OPPONENT	W/L	MIN	FG-A	3P-A	FT-A	OR	DR	TR	Α	PF	ST	TO	BS	PTS
4/17 vs. ATL	W	17:25	2-3	2-3	0-0	0	2	2	2	2	1	0	0	6

## 2023-24 Highlights:

- ▼ Set single-season career highs in GS (57), MP (2,040), PTS (715), FGM (253), 3FGM (136), BLK (70), STL (120)
- ▼ Had 37 games with two or more steals, 17 games with two or more blocks
- ▼ Tallied a career-high 44 games with two or more 3FGM
- ▼ Tallied one-plus blocks in 17-straight games (12-/30-2/6)
- ▼ Had two-plus 3FGM in a career-best nine consecutive games (1/10-1/28)
- ▼ Became sixth player in team history to record 200 steals while wearing a Bulls uniform

- ▼ Named to the 2022-23 NBA All-Defensive First Team
- ▼ Awarded the 2023 NBA Community Assist Award for January (3/2)
- ▼ Won an NBA Championship with the Lakers in 2020
- ▼ Selected to the All-NBA G League Second Team in 2017-18
- Thas suited up for the Los Angeles Lakers and the Chicago Bulls

	2023-24 HIGHS	CAREER HIGHS
PTS	23 at IND 3/13/24	32 at LAC 4/5/19
FGM	9 at IND 3/13/24	10 at LAC 4/5/19
FGA	13 5 times (vs. ATL, 4/1/24)	20 vs. UTA 4/7/19
3FGM	7 at MIN 3/31/24	7 at MIN 3/31/24
3FGA	11 at PHX 1/22/24	11 at PHX 1/22/24
FTM	6 vs. ATL 12/26/23	8 vs. DEN 12/22/19
FTA	6 3 times (vs. TOR, 1/30/24)	8 3 times (vs. PHX, 5/9/21)
OREB	6 vs. TOR 10/27/23	6 vs. TOR 10/27/23
DREB	8 vs. MIN 2/6/24	9 vs. GSW 1/15/23
TREB	13 vs. TOR 10/27/23	13 vs. TOR 10/27/23
ASTS	10 at DET 4/11/24	13 vs. POR 4/9/19
STLS	5 3 times (@ NYK, 4/14/24)	6 2 times (vs. DAL, 11/10/21)
BLKS	4 2 times (@ ORL, 2/10/24)	4 2 times (@ ORL, 2/10/24)
MINS	41 at NYK 4/14/24	<b>43</b> vs. UTA 4/7/19









## #13 Torrey Craig

## Forward • 6-7 • 221lbs • 19/12/90 • USC Upstate/USA

6 Years Pro

SEASON	GP	GS	PPG	RPG	APG	SPG	BPG	MPG	FG%	3FG <sup>o</sup>	% FT%	
2023-24	53	14	5.7	4.1	1.1	0.57	0.40	19.8	.430	.392	.750	Р
	POIN	ITS			REB	AST	BLK	STL				
	10-	+	20+	30+	10+	10+	3+	3+	DBL-D	BL	TPL-DBL	F
2023-24	11				3			-	1			
Career	95		6		23		11	10	14			$]_{FC}$
												٠ ' ا

	Career	90	)	0		23			11	IL		14				۱F
ĺ	RECENT GAMES	S														
	OPPONENT	W/L	MIN	FG-A	3P-A	FT-A	OR	DR	TR	Α	PF	ST	TO	BS	PTS	3
	4/17 vs. ATL	W	6:40	0-0	0-0	0-0	1	1	2	0	0	0	1	0	0	3

## 2023-24 Highlights:

- ▼ Had one double-double with 11 points and a season-high 15 rebounds at WAS (4/12)
- ▼ Connected on two-plus 3FGM in 15 games, made at least three 3FGM in seven games
- ▼ Grabbed double-digit rebounds in back-to-back games (11/12-11/13) for the first time in his career

#### Career Highlights:

- ▼ Became the first player in NBA history to total 30-plus points, 20-plus rebounds and five-plus three-point field goals made while shooting 1.000 FG% across a two-game span (3/16/22-3/18/22)
- ▼ Has played 75 playoff games between Denver and Phoenix
- ▼ Has suited up for Denver, Phoenix, Indiana, Milwaukee and Chicago

		2023-24 HIGHS	CAREER HIGHS
PT	S	<b>16</b> 2 times (@ MIA, 12/16/23)	28 at BKN 10/29/21
FG	M	<b>5</b> 3 times (@ MIA, 12/16/23)	<b>9</b> at BKN 10/29/21
FG	βA	<b>10</b> vs. MIL 11/30/23	<b>16</b> 3 times (@ GSW, 1/10/23)
3F	GM	5 at SAS 12/8/23	5 2 times (@ SAS, 12/8/23)
3F	GA	7 2 times (vs. LAC, 3/14/24)	<b>9</b> vs. ORL 2/2/22
FT	M	3 2 times (@ TOR, 11/24/23)	6 2 times (@ BKN, 10/29/21)
FT	Ά	4 2 times (@ MIL, 12/11/23)	8 at BKN 10/29/21
OF	REB	7 at MIL 11/13/23	7 2 times (@ MIL, 11/13/23)
DF	REB	15 at WAS 4/12/24	15 at WAS 4/12/24
TR	REB	15 at WAS 4/12/24	<b>16</b> at MIA 1/8/19
AS	STS	5 at ATL 2/12/24	5 2 times (@ ATL, 2/12/24)
ST	LS	<b>2</b> 4 times (vs. WAS, 3/25/24)	3 10 times (@ MIN, 1/13/23)
BL	KS	2 vs. MIN 2/6/24	4 4 times (@ LAL, 4/7/23)
MI	NS	34 at WAS 4/12/24	39 vs. TOR 12/16/18



## #11 DeMar DeRozan Guard/Forward • 6-6 • 220lbs • 7/8/89 • USC/USA

14 Years Pro

SEASON	GP	GS	PPG	RPG	APG	SPG	BPG	MPG	FG%	3FG%	FT%
2023-24	79	79	24.0	4.3	5.3	1.14	0.57	37.8	.480	.333	.853
	POIN	ITS			REB	AST	BLK	STL			
	10	+	20+	30+	10+	10+	3+	3+	DBL-D	BL .	TPL-DBL
2023-24	78	3	59	16	1	6	3	13	7		
Career	100	)3	641	194	31	38	7	96	66		1

RECENT GAMES	S													
OPPONENT	W/L	MIN	FG-A	3P-A	FT-A	OR	DR	TR	Α	PF	ST	TO	BS	PTS
4/17 vs. ATL	W	44:24	10-19	1-2	1-1	1	5	6	9	3	1	1	1	22

## 2023-24 Highlights:

- ▼ Scored a season-high 46 points at IND (3/13), ranks fourth in team history in 40-plus point games (12)
- ▼ Named Eastern Conference Player of the Week for games played from March 4 to March 10
- ▼ Led Bulls in games with 20 points or more (59), including 16 games with 30-plus points
- ▼ Ranked first in the NBA in minutes played (2,989)

- ▼ Six-time NBA All-Star (2014, 2016-18, 2022-23) and named an All-Star starter twice (2017-18)
- ▼ Became the 50th player in NBA history to score 20,000 career points (at SAS, 10/28)
- ▼ Set an NBA record with eight-straight games of 35+ points while shooting .500 FG% or better (2/6/22-2/24/22)
- ▼ Has been Conference Player of the Month four times and Player of the Week 15 times
- ▼ Named to the All-NBA Second Team (2017-18, 2021-22) twice and Third Team in 2016-17
- ▼ Won gold medals with Team USA at the 2016 Olympics in Rio and 2014 World Cup in Spain

Tron goia modale m		·
Drafted with the No.	9 overall nick in the 2009	NRA Draft by the Toronto Rantors

4		2023-24 HIGHS	CAREER HIGHS
	PTS	<b>46</b> at IND 3/13/24	<b>52</b> vs. MIL 1/1/18
	FGM	<b>15</b> 2 times (@ IND, 3/13/24)	<b>18</b> vs. PHI 2/6/22
	FGA	30 at MIL 12/11/23	38 vs. CHI 3/21/17
	3FGM	4 at DET 4/11/24	6 2 times (vs. POR, 2/2/18)
	3FGA	6 5 times (@ DET, 4/11/24)	<b>10</b> vs. POR 2/2/18
	FTM	<b>17</b> 2 times (vs. CLE, 2/28/24)	<b>24</b> vs. POR 3/4/16
	FTA	19 vs. CLE 2/28/24	25 vs. POR 3/4/16
	OREB	3 vs. UTA 11/6/23	6 at LAC 1/22/12
	DREB	9 at IND 3/13/24	<b>15</b> vs. MIA 3/20/19
	TREB	10 vs. CLE 2/28/24	<b>15</b> vs. MIA 3/20/19
	ASTS	11 at MIL 12/11/23	<b>14</b> 2 times (@ BOS, 4/30/21)
	STLS	<b>5</b> vs. WAS 3/25/24	<b>6</b> 2 times (@ GSW, 10/25/17)
	BLKS	4 2 times (vs. TOR, 1/30/24)	<b>4</b> 4 times (vs. TOR, 1/30/24)
	MINS	<b>49</b> vs. CLE 2/28/24	<b>60</b> vs. UTA 11/12/12









## #12 Ayo Dosunmu

## Guard • 6-4 • 200lbs • 17/1/00 • Illinois/USA

2 Years Pro

SEASON	GP	GS	PPG	RPG	APG	SPG	BPG	MPG	FG%	3FG%	FT%
2023-24	76	37	12.2	2.8	3.2	0.89	0.47	29.1	.501	.403	.810
	POIN	TS			REB	AST	BLK	STL			
	10-	+	20+	30+	10+	10+	3+	3+	DBL-D	BL T	PL-DBL
2023-24	45	;	13	2		1	1	7	1		
Career	107	7	18	2	1	5	3	13	5		

RECENT GAMES											3				
OPPONENT	W/L	MIN	FG-A	3P-A	FT-A	OR	DR	TR	Α	PF	ST	TO	BS	PTS	
4/17 vs. ATL	W	40:57	8-12	3-4	0-0	1	0	1	3	5	0	2	2	19	F

## 2023-24 Highlights:

- ▼ Set single-season career highs in PTS (924), FGM (360), 3FGM (119), BLK (36), STL (68)
- ▼ Scored in double figures in a single-season career high 45 games, including 13 20-plus point performances
- ▼ Set a career-long 11-game 10+ points scoring streak (3/16-4/7)
- Recorded 20-plus points in three-straight games (3/16-3/21) for the first time in his career
- Scored his 2,000th career point (at SAC, 3/4)
- ♥ Shot .536 FG%.463 3FG%/.909 FT% in January, becoming the fourth player in team history to shoot at least .500/.400/.900 on minimums of 75 FGA, 30 3FGA, 20 FTA in any month

## Career Highlights:

- ▼ Awarded NBA Cares Bob Lanier Community Assist Award for the 2023 Offseason (10/26)
- ▼ Named to the All-Rookie Second Team in 2022
- ▼ Named to the 2022 and 2023 Rising Stars Game
- 👻 Became the first rookie in NBA history to record 20-plus points and 10-plus assists in a game while shooting at least .900 FG% (at BOS, 1/15/22)
- ▼ Was a consensus All-America First Team selection in 2020-21 while at Illinois

	2023-24 HIGHS	CAREER HIGHS
PTS	35 at HOU 3/21/24	35 at HOU 3/21/24
FGM	14 vs. WAS 3/16/24	14 vs. WAS 3/16/24
FGA	22 vs. WAS 3/16/24	22 vs. WAS 3/16/24
3FGM	<b>5</b> 3 times (@ HOU, 3/21/24)	<b>5</b> 3 times (@ HOU, 3/21/24)
3FGA	<b>9</b> 2 times (vs. CLE, 2/28/24)	<b>9</b> 2 times (vs. CLE, 2/28/24)
FTM	5 3 times (@ IND, 3/13/24)	5 4 times (@ IND, 3/13/24)
FTA	6 3 times (@ IND, 3/13/24)	7 at MIN 4/10/22
OREB	<b>4</b> vs. ATL 12/26/23	4 2 times (vs. ATL, 12/26/23)
DREB	7 vs. BOS 2/22/24	10 at MEM 1/17/22
TREB	8 3 times (vs. DAL, 3/11/24)	10 at MEM 1/17/22
ASTS	<b>10</b> vs. POR 3/18/24	14 at IND 2/4/22
STLS	3 7 times (@ HOU, 3/21/24)	<b>5</b> vs. CLE 12/31/22
BLKS	3 at POR 1/28/24	3 3 times (@ POR, 1/28/24)
MINS	<b>48</b> vs. CLE 2/28/24	48 vs. CLE 2/28/24



## #77 Henri Drell

## Forward • 6-9 • 215lbs • 25/4/00 • Windy City Bulls/Estonia

Rookie

**CAREER HIGHS** 

SEASON	GP	GS	PPG	RPG	APG	SPG	BPG	MPG	FG%	3FG%	FT%
2023-24	4	0	2.8	1.0	1.0	0.50	0.25	7.5	.400	.333	.500
	POIN	ITS			REB	AST	BLK	STL			
	10	+	20+	30+	10+	10+	3+	3+	DBL-D	BL T	PL-DBL
2023-24								-			
Career								-			

F	RECENT GAMES														
	OPPONENT	W/L	MIN	FG-A	3P-A	FT-A	OR	DR	TR	Α	PF	ST	TO	BS	PTS
	** No Games **														

#### 2023-24 Highlights:

- ▼ Made his NBA debut vs. LAC (3/14) and scored the first points of his career (2)
- ₩ Was inactive in 39 games and logged 13 DNPs
- ▼ Averaged 15.6 ppg, 8.4 rpg, 2.8 apg, 1.6 spg, 1.1 bpg, 33.8 mpg in 30 games (all starts) with the Windy City Bulls

- 🔻 Has suited up for the Windy City Bulls for the past three seasons and saw action for the Bulls in the 2022 and 2023 NBA Summer League in Las Vegas
- ▼ Played overseas in Estonia (2015-16), Germany (2016-19), Italy (2019-22) and France (2022-23)
- ▼ Has suited up for the Estonian National Team
- ▼ Began his professional career at 15 years of age with Audentese SG/Noortekoondis in the Estonian KML league

9 at WAS 4/12/24	9 at WAS 4/12/24
3 at WAS 4/12/24	3 at WAS 4/12/24
7 at WAS 4/12/24	7 at WAS 4/12/24
2 at WAS 4/12/24	2 at WAS 4/12/24
4 at WAS 4/12/24	4 at WAS 4/12/24
1 at WAS 4/12/24	1 at WAS 4/12/24
2 at WAS 4/12/24	2 at WAS 4/12/24
1 vs. LAC 3/14/24	1 vs. LAC 3/14/24
2 at WAS 4/12/24	2 at WAS 4/12/24
2 at WAS 4/12/24	2 at WAS 4/12/24
2 vs. LAC 3/14/24	2 vs. LAC 3/14/24
2 at WAS 4/12/24	2 at WAS 4/12/24
1 at WAS 4/12/24	1 at WAS 4/12/24
23 at WAS 4/12/24	23 at WAS 4/12/24
	3 at WAS 4/12/24 7 at WAS 4/12/24 2 at WAS 4/12/24 4 at WAS 4/12/24 1 at WAS 4/12/24 1 vs. LAC 3/14/24 2 at WAS 4/12/24 1 at WAS 4/12/24







## #3 Andre Drummond

Center • 6-11 • 289lbs • 10/8/93 • Connecticut/USA

11 Years Pro

**CAREER HIGHS** 

2 2 times (vs. MIA, 2/24/20)

**33** 2 times (vs. NYK, 1/15/21)

14 5 times (vs. PHX,

25 at CHI 12/18/15

4 vs. MIA 2/24/20

14 vs. MIL 11/3/17

36 at HOU 1/20/16

15 at GSW 3/11/15

29 vs. IND 11/3/15

6 3 times (@ BOS,

7 at SAC 1/10/17

54 at CHI 12/18/15

12/20/19)

8 3 times (@ IND, 11/8/19)

Rookie

21 at CHI 3/8/19

2/5/20)

2023-24 HIGHS

1 3 times (@ ATL, 2/12/24)

24 vs. ATL 12/26/23

11 vs. ATL 12/26/23

14 vs. DET 2/27/24

6 vs. MIL 11/30/23

10 vs. PHI 12/30/23

11 at MIL 12/11/23

20 vs. PHI 12/30/23

26 vs. CLE 2/28/24

5 vs. SAS 12/21/23

38 vs. ATL 12/26/23

3 vs. IND 3/27/24

4 vs. MIN 2/6/24

FTA

OREB

DREB

TREB

ASTS

STLS

BLKS

MINS

SEASON	GP	GS	PPG	RPG	APG	SPG	BPG	MPG	FG%	3FG%	FT%	
2023-24	79	10	8.4	9.0	0.5	0.92	0.61	17.1	.556	.000	.592	PTS
	POIN	TS			REB	AST	BLK	STL				
	10-	+	20+	30+	10+	10+	3+	3+	DBL-D	BL TF	PL-DBL	FGM
2023-24	28	;	4		30	-	4	6	18			
Career	56	5	151	10	581	-	136	131	479			FGA

RECENT GAMES	S														3FGM
OPPONENT	W/L	MIN	FG-A	3P-A	FT-A	OR	DR	TR	Α	PF	ST	TO	BS	PTS	3FGA
4/17 vs. ATL	W	11:15	2-4	0-0	0-0	1	3	4	0	1	1	1	3	4	FTM

## 2023-24 Highlights:

- ▼ Had 18 double-doubles this season
- ₩ Was the only player in the NBA with multiple games of 25-plus rebounds
- ▼ Became the first player in Bulls history to tally minimums of 24 points, 25 rebounds, three steals and two blocks in a game (vs. ATL, 12/16) and the sixth player in NBA history to do so
- ▼ Became the first player in NBA history to amass 14-plus rebounds in 12 minutes or less (vs. ORL, 11/15)

#### Career Highlights:

- 🔻 Four-time NBA rebounding champion (2015-16, 2017-20), Two-time NBA All-Star (2016, 2018) and All-NBA Third Team (2015-16)
- ▼ Became the 43rd player in NBA history to record 10,000 rebounds in a career (vs. UTA, 11/6)
- ▼ Was drafted with the No. 9 overall pick in the 2012 NBA Draft by the Detroit Pistons



#30 Andrew Funk	
Guard • 6-5 • 200lbs • 21/9/99 • Penn State/USA	

SEASON	GP	GS	PPG	RPG	APG	SPG	BPG	MPG			3%	FT%
2023-24	5	0	0.0	0.0	0.0	0.20	0.20	2.7	.000	.00	0	.000
	POINTS				REB	AST	BLK	STL				
	10	+	20+	30+	10+	10+	3+	3+	DBL-D	BL	TP	L-DBL
2023-24												
Career									-			

RECENT GAME	S													
OPPONENT	W/L	MIN	FG-A	3P-A	FT-A	OR	DR	TR	Α	PF	ST	TO	BS	PTS
					** No G	ames *	*							

## 2023-24 Highlights:

- ▼ Made his NBA debut vs. LAC (3/14)
- ▼ Was inactive in 14 games and logged seven DNPs
- ▼ Averaged 11.3 ppg, 3.3 rpg, 1.8 apg, 1.1 spg, 35.2 mpg in 13 games (all starts) with the Windy City Bulls
- ▼ Posted averages of 13.4 ppg, 3.4 rpg, 3.5 apg, 37.3 mpg in 20 games (19 starts) with the Grand Rapids Gold before joining Chicago on Feb. 25

- ▼ Signed a Two-Way contract with the Chicago Bulls (2/25/24)
- ▼ Holds Penn State record for most points (27) and 3FGM (8) in an NCAA Tournament game
- ₹ 2022-23 All-Big Ten Honorable Mention with Penn State
- ▼ 2020-21 All-Patriot League Second Team selection with Bucknell

		2023-24 HIGHS	CAREER HIGHS
	PTS	-	-
	FGM		-
	FGA	2 at WAS 4/12/24	2 at WAS 4/12/24
-	3FGM		-
	3FGA	2 at WAS 4/12/24	2 at WAS 4/12/24
	FTM		
	FTA	-	-
Ш	OREB		
	DREB	-	-
	TREB		
	ASTS	-	-
	STLS	1 at DET 4/11/24	1 at DET 4/11/24
	BLKS	1 at WAS 4/12/24	1 at WAS 4/12/24
	MINS	7 at WAS 4/12/24	7 at WAS 4/12/24









#24 Javonte Green

Guard • 6-5 • 215lbs • 23/7/93 • Radford/USA

4 Years Pro

SEASON	GP	GS	PPG	RPG	APG	SPG	BPG	MPG	FG%	3FG%	FT%
2023-24	9	5	12.2	7.4	0.6	1.11	0.89	25.6	.600	.370	.769
	POIN	ITS			REB	AST	BLK	STL			
	10	+	20+	30+	10+	10+	3+	3+	DBL-D	BL TI	PL-DBL
2023-24	5		2		2		1		1		
Career	29	)	4		2		2	10	1		

ĺ	RECENT GAMES	S	·	·	·	·			•		·				
	OPPONENT	W/L	MIN	FG-A	3P-A	FT-A	OR	DR	TR	Α	PF	ST	TO	BS	PTS
	4/17 vs. ATL	W	22:48	4-7	1-2	1-2	1	5	6	4	3	1	1	0	10

## 2023-24 Highlights:

- ▼ Tallied the first double-double of his career with 25 points and 13 rebounds vs. NYK (4/5)
- ▼ Was the only NBA player this season to tally minimums of 25 points, 13 rebounds and two steals off the bench in a
- ▼ Signed a standard NBA Contract with Chicago (4/4)
- ▼ Made his season debut with the Bulls vs. IND (3/27)
- Signed a 10-Day Contract with Chicago (3/23)
- Averaged 12.8 ppg, 6.8 rpg, 1.3 spg, 0.7 bpg, 33.6 mpg in 10 games (no starts) with the Santa Cruz Warriors

## Career Highlights:

- ▼ Matched career-high 23 points vs. MIN (2/11/22)
   ▼ Recorded seven steals at MIL (4/27/22), the most in a playoff game in Bulls history
- ▼ Has playoff experience with the Bulls (2021-22) and Boston Celtics (2019-20)
- Prior to joining the NBA, played four seasons overseas (Spain, Italy and Germany)
- ▼ His No. 2 jersey was retired by Radford University in 2021

	2023-24 HIGHS	CAREER HIGHS
PTS	25 vs. NYK 4/5/24	25 vs. NYK 4/5/24
FGM	<b>10</b> 2 times (@ WAS, 4/12/24)	<b>10</b> 3 times (@ WAS, 4/12/24)
FGA	15 at WAS 4/12/24	17 vs. WAS 8/13/20
3FGM	3 at WAS 4/12/24	3 5 times (@ WAS, 4/12/24)
3FGA	7 at WAS 4/12/24	9 vs. WAS 8/13/20
FTM	4 vs. NYK 4/5/24	7 at TOR 2/3/22
FTA	4 2 times (vs. NYK, 4/9/24)	8 2 times (@ TOR, 2/3/22)
OREB	5 2 times (vs. NYK, 4/9/24)	6 at DEN 11/19/21
DREB	8 2 times (@ DET, 4/11/24)	8 3 times (@ DET, 4/11/24)
TREB	13 vs. NYK 4/5/24	13 vs. NYK 4/5/24
ASTS	1 5 times (@ NYK, 4/14/24)	4 2 times (vs. HOU, 12/20/21)
STLS	2 4 times (@ NYK, 4/14/24)	4 vs. MIL 5/16/21
BLKS	3 at ORL 4/7/24	3 2 times (@ ORL, 4/7/24)
MINS	38 at NYK 4/14/24	40 at MIN 4/10/22

6	6	

#8	Zach	า La\	/ine				
Gua	rd • 6	6-5 •	205lbs	10/3/95	• UCI	A/USA	l

9 Years Pro

SEASON	GP	GS	PPG	RPG	APG	SPG	BPG	MPG	FG%	3FG%	FT%
2023-24	25	23	19.5	5.2	3.9	0.84	0.32	34.9	.452	.349	.854
	POIN	ITS			REB	AST	BLK	STL			
	10	+	20+	30+	10+	10+	3+	3+	DBL-DI	BL T	PL-DBL
2023-24	21		12	3	1			2	1		
Career	49	2	324	102	8	6	2	43	14		

Carco	70.	_	UZ-T	102	U	0		70	17			
RECENT GAMES	S											
OPPONENT	W/L	MIN	FG-A	3P-A	FT-A	OR E	R TR	AF	F ST	TO	BS	PTS
4/17 vs. ATL	W					Inact	ive - Injur	y				

#### 2023-24 Highlights:

- ▼ Became the seventh player in Bulls history to post a game with minimums of 25 points, 13 rebounds, seven assists and three steals (vs. HOU, 1/10).
- ▼ Recorded a steal in 10-straight games (11/1-11/18)
- Scored a career-high 51 points at DET (10/28), alongside a season-high seven 3FGM

- ▼ Two-time NBA All-Star (2021, 2022)
- ▼ Member of the Gold Medal winning Team USA at the 2020 Tokyo Summer Olympics
- ▼ Two-time NBA Slam Dunk Champion (2015, 2016)
- ₹ 2014-15 NBA All-Rookie Second Team selection
- ▼ Was selected No. 13 overall in the 2014 NBA Draft by the Minnesota Timberwolves

	2023-24 HIGHS	CAREER HIGHS
PTS	51 at DET 10/28/23	51 at DET 10/28/23
FGM	<b>19</b> at DET 10/28/23	<b>19</b> 3 times (@ DET, 10/28/23)
FGA	33 at DET 10/28/23	<b>35</b> 2 times (vs. OKC, 2/25/20)
3FGM	7 at DET 10/28/23	13 at CHA 11/23/19
3FGA	13 at DET 10/28/23	17 at CHA 11/23/19
FTM	10 at IND 10/30/23	14 vs. OKC 1/13/23
FTA	11 at IND 10/30/23	17 at MEM 2/7/23
OREB	2 at DET 10/28/23	3 9 times (vs. PHX, 3/3/23)
DREB	12 vs. HOU 1/10/24	14 vs. LAC 1/31/23
TREB	13 vs. HOU 1/10/24	14 vs. LAC 1/31/23
ASTS	8 vs. PHX 11/8/23	14 at GSW 12/27/14
STLS	3 2 times (vs. HOU, 1/10/24)	<b>5</b> vs. CLE 1/18/20
BLKS	2 at CHA 1/8/24	3 2 times (@ PHI, 10/18/18)
MINS	41 vs. HOU 1/10/24	<b>56</b> at ATL 3/1/19





**CAREER HIGHS** 

11 2 times (vs. DAL,

4 2 times (vs. BOS,

7 2 times (vs. DAL,

2 3 times (vs. DAL,

3 6 times (vs. DAL,

3 vs. DAL 3/11/24

4 at POR 1/28/24

3 vs. CLE 2/28/24

5 vs. CLE 2/28/24

3 vs. MIL 11/30/23

2 vs. DAL 3/11/24

28 vs. DAL 3/11/24

3 at PHI 1/2/24

3 at UTA 3/6/24

3/11/24)

2/22/24)

3/11/24)

3/11/24)

3/11/24)

2023-24 HIGHS

11 2 times (vs. DAL,

4 2 times (vs. BOS,

7 2 times (vs. DAL,

2 3 times (vs. DAL,

3 6 times (vs. DAL,

3 vs. DAL 3/11/24

4 at POR 1/28/24

3 vs. CLE 2/28/24

5 vs. CLE 2/28/24

3 vs. MIL 11/30/23

2 vs. DAL 3/11/24

28 vs. DAL 3/11/24

3 at PHI 1/2/24

3 at UTA 3/6/24

3/11/24)

2/22/24)

3/11/24)

3/11/24)

3/11/24)

3FGM

3FGA

FTM

FTA

OREB

DREB

**TREB** 

**ASTS** 

STLS

**BLKS** 

MINS



## #15 Julian Phillips

## Forward • 6-8 • 198lbs • 5/11/03 • Tennessee/USA

Rookie

SEASON	GP	GS	PPG	RPG	APG	SPG	BPG	MPG	FG%	3FG%	FT%	
2023-24	40	0	2.2	0.9	0.3	0.18	0.18	8.1	.416	.316	.684	PTS
	POIN	ITS			REB	AST	BLK	STL				
	10	+	20+	30+	10+	10+	3+	3+	DBL-D	BL T	PL-DBL	FGM
2023-24	2						1	1				
Career	2						1					FGA
												. 0, 1

<b>RECENT GAME</b>	RECENT GAMES														
OPPONENT	W/L	MIN	FG-A	3P-A	FT-A	OR	DR	TR	Α	PF	ST	TO	BS	PTS	
4/17 vs. ATL	W			•			DND -	İnjury							

## 2023-24 Highlights:

- ▼ Matched career high in points (11) and set career highs in minutes (28) and steals (2) vs. DAL (3/11)
- ▼ Grabbed a career-high five rebounds vs. CLE (2/28)
- ▼ Logged a career-high three blocks at PHI (1/2)
- Scored his first career points with two (1-2 FG, .500) vs. MIA (11/20)
- ▼ Made his NBA debut vs. OKC (10/25)
- ▼ Averaging 16.8 ppg, 4.3 rpg, 1.0 apg, 30.8 mpg across four games (all starts) with the Windy City Bulls

#### Career Highlights:

- ▼ Posted the highest vertical leap (43 inches) of any participant at the 2023 NBA Draft Combine
- ▼ Earned 2022-23 All-SEC Freshman Team honors
- ▼ Born in Killeen, Texas, Phillips was rated as the nation's No. 13 prospect by ESPN and Rivals for the Class of 2022



#21 Adama Sanogo	
Forward • 6-9 • 245lbs • 12/2/02 • Connecticut/Mali	Rookie

SEASON	GP	GS	PPG	RPG	APG	SPG	BPG	MPG	FG%	3FG%		FT%
2023-24	9	0	4.0	4.0	0.0	0.11	0.00	7.3	.519 .0		00	.667
	POIN	ITS			REB	AST	BLK	STL				
	10	+	20+	30+	10+	10+	3+	3+	DBL-DBL		TP	L-DBL
2023-24	1		1		1				1			
Career	1		1		1	-			1			

RECENT GAMES													
OPPONENT W/L	MIN	FG-A	3P-A	FT-A	OR	DR	TR	Α	PF	ST	TO	BS	PTS
				** No G	ames *	*							

## 2023-24 Highlights:

- ▼ Set a Bulls franchise record with eight offensive rebounds in a single quarter at WAS (4/12)
- ▼ Tallied the first double-double of his career with 22 points and 20 rebounds at WAS (4/12)
- ▼ One of two rookies in Bulls history to tally a 20/20 game (Charles Oakley)
- Posted his first career points (eight) and rebounds (six) vs. PHI (1/2)
- ▼ Made his NBA debut vs. IND (12/28)
- ▼ Was inactive in 61 games and logged 12 DNPs
- Averaged 22.0 ppg, 12.7 rpg, 1.7 apg, 1.1 bpg, 30.3 mpg in 29 games (28 starts) with the Windy City Bulls

- ▼ Won 2023 NCAA Championship with Connecticut
- ▼ Named the Most Outstanding Player of the 2023 NCAA Final Four
- ▼ Two-time All-Big East Tournament Team selection (2021, 2023)
- ▼ Named First Team 2021-22 All-Big East
- ▼ Earned 2020-21 Big East All-Freshman Team honors

	2023-24 HIGHS	CAREER HIGHS
PTS	22 at WAS 4/12/24	22 at WAS 4/12/24
FGM	8 at WAS 4/12/24	8 at WAS 4/12/24
FGA	18 at WAS 4/12/24	18 at WAS 4/12/24
3FGM	-	
3FGA	-	-
FTM	6 at WAS 4/12/24	6 at WAS 4/12/24
FTA	9 at WAS 4/12/24	9 at WAS 4/12/24
OREB	10 at WAS 4/12/24	10 at WAS 4/12/24
DREB	10 at WAS 4/12/24	10 at WAS 4/12/24
TREB	20 at WAS 4/12/24	20 at WAS 4/12/24
ASTS	-	-
STLS	1 at WAS 4/12/24	1 at WAS 4/12/24
BLKS	-	-
MINS	35 at WAS 4/12/24	35 at WAS 4/12/24









## #25 Dalen Terry

## Guard • 6-7 • 200lbs • 12/7/02 • Arizona/USA

1 Year Pro

SEASON	GP	GS	PPG	RPG	APG	SPG	BPG	MPG	FG%	3FG%	6 FT%		
2023-24	59	2	3.1	1.9	1.4	0.46	0.31	11.5	.439	.230	.581		
	POIN	ITS			REB	AST	BLK	STL					
	10	+	20+	30+	10+	10+	3+	3+	DBL-D	BL	TPL-DBL		
2023-24	3						1						
Career	6						1	1					

															ادا
RECENT GAMES	S														3
OPPONENT	W/L	MIN	FG-A	3P-A	FT-A	OR	DR	TR	Α	PF	ST	TO	BS	PTS	lF
4/17 vs. ATL	W	14:39	2-8	0-2	0-0	2	3	5	1	2	0	0	2	4	║`

## 2023-24 Highlights:

- ▼ Scored a career-high 17 points at WAS (4/12) in a season-high 27 minutes
- ▼ Made his first start in the NBA vs. CHA (1/5)
- Posted career highs in rebounds (eight) and assists (seven) at PHI (1/2)

#### Career Highlights:

- ▼ Scored first points of his career (four) at TOR (11/6)
- ▼ Made career debut vs. CLE (10/22)
- ▼ Selected by the Bulls with the 18th overall pick in 2022 NBA Draft
- ▼ Named to the All-Pac 12 Defensive Team and was an Honorable Mention All-Pac 12 player last season (2022)





## #9 Nikola Vučević

Center • 6-10 • 260lbs • 24/10/90 • USC/Montenegro

12 Years Pro

**CAREER HIGHS** 

GP	GS	PPG	RPG	APG	SPG	BPG	MPG	FG%	3FG%	FT%
76	74	18.0	10.5	3.3	0.66	0.79	34.3	.484	.294	.822
POIN	TS			REB	AST	BLK	STL			
10-	-	20+	30+	10+	10+	3+	3+	DBL-D	BL T	PL-DBL
68		35	1	47		5	2	45		
77	7	332	36	545	5	64	49	514		5
	76 POIN 10- 68		76 74 18.0  POINTS  10+ 20+ 68 35	76 74 18.0 10.5  POINTS  10+ 20+ 30+ 68 35 1	76         74         18.0         10.5         3.3           POINTS         REB           10+         20+         30+         10+           68         35         1         47	76         74         18.0         10.5         3.3         0.66           POINTS         REB         AST           10+         20+         30+         10+         10+           68         35         1         47	76         74         18.0         10.5         3.3         0.66         0.79           POINTS         REB AST BLK           10+         20+         30+         10+         10+         3+           68         35         1         47          5	76         74         18.0         10.5         3.3         0.66         0.79         34.3           POINTS         REB AST BLK STL           10+         20+         30+         10+         10+         3+         3+           68         35         1         47          5         2	76         74         18.0         10.5         3.3         0.66         0.79         34.3         .484           POINTS         REB         AST         BLK         STL           10+         20+         30+         10+         10+         3+         3+         DBL-D           68         35         1         47          5         2         45	76         74         18.0         10.5         3.3         0.66         0.79         34.3         .484         .294           POINTS         REB         AST         BLK         STL         BLK         STL           10+         20+         30+         10+         10+         3+         3+         DBL-DBL         T           68         35         1         47          5         2         45

RECENT GAMES	RECENT GAMES														
OPPONENT	W/L	MIN	FG-A	3P-A	FT-A	OR	DR	TR	Α	PF	ST	TO	BS	PTS	
4/17 vs. ATL	W	36:45	11-21	1-6	1-2	2	10	12	2	0	0	1	0	24	

## 2023-24 Highlights:

- Scored his 15,000th career point (at UTA 3/6)
- Recorded his 500th career double-double (at NOP, 2/25)
- ▼ Grabbed his 9,000th career rebound (at SAS, 1/13)
- ▼ Logged his first 20-point/20-rebound game with the Bulls (at DAL, 11/1)
- ▼ Logged 29 games with at least 20 points and 10 rebounds

## Career Highlights:

- ▼ Became first player in Bulls franchise history to tally at least 20 points, 15 rebounds and five 3FGM in a game (vs. PHI,
- ▼ Two-time NBA All-Star (2019, 2021)
- ▼ Named NBA's Eastern Conference Player of the Week three times (3/30/14, 11/18/18,11/17/19)
- ▼ Has suited up for Philadelphia, Orlando and Chicago
- Trafted by the Philadelphia 76ers with the No. 16 overall pick in the 2011 NBA Draft

PTS	33 at GSW 3/7/24	<b>43</b> 2 times (vs. GSW, 1/15/23)
FGM	<b>14</b> at GSW 3/7/24	<b>18</b> 2 times (vs. GSW, 1/15/23)
FGA	25 at ORL 2/10/24	31 vs. GSW 1/15/23
3FGM	3 5 times (@ GSW, 3/7/24)	6 5 times (vs. CHA, 11/29/21)
3FGA	7 8 times (vs. DET, 2/27/24)	<b>13</b> vs. MIA 3/14/21
FTM	7 at ATL 2/12/24	12 at WAS 10/21/22
FTA	9 at ATL 2/12/24	12 at WAS 10/21/22
OREB	<b>10</b> at SAS 12/8/23	<b>11</b> 2 times (vs. MIA, 11/22/14)
DREB	15 at DAL 11/1/23	20 at LAC 1/6/19
TREB	20 at DAL 11/1/23	29 vs. MIA 12/31/12
ASTS	7 3 times (@ PHX, 1/22/24)	12 at PHI 10/20/18
STLS	3 2 times (@ ORL, 2/10/24)	6 at POR 12/20/19
BLKS	4 vs. MIN 2/6/24	6 vs. CHA 1/22/16
110(29/22)	43 at ORL 2/10/24	<b>47</b> at POR 1/7/13

2023-24 HIGHS









## #0 Coby White

## Guard • 6-5 • 206lbs • 16/2/00 • North Carolina/USA

4 Years Pro

**CAREER HIGHS** 

23 2 times (@ SAC, 1/6/21)

37 at SAC 3/4/24

15 at SAC 1/6/21

SEASON	GP	GS	PPG	RPG	APG	SPG	BPG	MPG	FG%	3FG%	FT%	
2023-24	79	78	19.1	4.5	5.1	0.68	0.23	36.5	.447	.376	.838	PTS
	POIN	TS			REB	AST	BLK	STL				FGM
	10·	+	20+	30+	10+	10+	3+	3+	DBL-D	BL TI	PL-DBL	FGA
2023-24	74		37	7	2	3		2	5			0, 1
Career	24	1	81	14	5	8		11	12			] 3FGM

RECENT GAMES														
OPPONENT	W/L	MIN	FG-A	3P-A	FT-A	OR	DR	TR	Α	PF	ST	TO	BS	PTS
4/17 vs. ATL			15-21											42

## 2023-24 Highlights:

- ▼ Set Chicago's single-season franchise record with 209 3FGM this season
- ▼ Set single-season career highs in PTS (1,483), GS (77), MP (2,838), FGM (529), 3FGM (209), FTM (216), REB
- Scored 20 or more points in 37 games this season, which marks a career high
- 🔻 Averaged 22.1 ppg, 5.5 rpg, 5.9 apg in January and was one of two NBA players to recorded at least 35 3FGM, 80 rebounds and 80 assists in January
- 🔻 Recorded 36 games with at least three 3FGM, including 14-straight such games between Nov. 18 and Dec. 16

## Career Highlights:

- ▼ Became the fastest player (237 games) in Bulls history to reach 500 career 3FGM (vs. LAC, 1/31)
- ▼ Named Kia NBA Eastern Conference Rookie of the Month (February) & 2020 All-Rookie Second Team
- ▼ Made seven three-pointers in the fourth quarter against NYK (11/12/19), setting a Bulls franchise record for most 3FG
- ▼ Selected by the Chicago Bulls with the No. 7 overall pick in 2019 NBA Draft



#44	Patrick Williams
Forw	ard • 6-7 • 231lbs • 26/8/01 • Florida State/I ISA

**CAREER HIGHS** 

35 at MIN 4/10/22

10 at MIN 4/10/22

21 at MIN 4/10/22

4 3 times (@ MIA,

12 at MIN 4/10/22

14 at MIN 4/10/22

5 at TOR 11/6/22

3/17/21)

3/15/23)

12/11/23)

10 2 times (vs. SAS,

14 vs. SAS 3/17/21

7 vs. GSW 1/12/24

4 4 times (vs. SAC,

4 vs. NOP 11/9/22

41 2 times (@ MIL,

12/16/23) 8 at PHX 1/22/24

SEASON	GP	GS	PPG	RPG	APG	SPG	BPG	MPG	FG%	3FG <sup>9</sup>	6 FT%
2023-24	43	30	10.0	3.9	1.5	0.93	0.77	27.3	.443	.399	.788
	POIN	TS			REB	AST	BLK	STL			
	10	٠	20+	30+	10+	10+	3+	3+	DBL-D	BL	TPL-DBL
2023-24	21		4	-			1	1			
Career	10	4	10	1	5	-	7	9	5		

RECENT GAMES														
OPPONENT	W/L	MIN	FG-A	3P-A	FT-A	OR	DR	TR	Α	PF	ST	TO	BS	PTS
4/17 vs. ATL	W		DND - Injury											

## 2023-24 Highlights:

- ▼ Missed 19 games due to injury; missed 20 games due to Left Midfoot surgery
- ▼ Scored in double-digits 21 times, including a career-best four 20-plus point performances this season
- Scored 15-plus points six times in December
- ▼ Recorded two-plus steals in 10 games and two-plus blocks in nine games
- Made two-plus 3FGs in seven consecutive games (12/12-12/23), marking a career best for such a streak
- ▼ Scored 10-plus points in six-straight games (11/22-12/2), matching the longest such streak of his career

#### Career Highlights:

- ▼ Named to the All-Rookie Second Team in 2021
- Trafted by the Chicago Bulls with the No. 4 overall pick in the 2020 NBA Draft
- ▼ Named to the 2019-20 All-ACC Freshman Team while at Florida State
- ▼ Named 2019-20 ACC Sixth Man of the Year while at Florida State

I	3FGM	8 vs. NOP 12/2/23	8 2 times (vs. NOP, 12/2/23)
	3FGA	<b>13</b> 3 times (vs. CLE, 2/28/24)	17 vs. NOP 2/10/21
	FTM	8 vs. WAS 3/25/24	8 vs. WAS 3/25/24
	FTA	9 2 times (@ CHA, 1/31/24)	9 2 times (@ CHA, 1/31/24)
	OREB	3 2 times (vs. IND, 3/27/24)	3 5 times (vs. IND, 3/27/24)
	DREB	9 2 times (vs. CHA, 1/5/24)	9 3 times (vs. CHA, 1/5/24)
	TREB	<b>10</b> 2 times (@ PHX, 1/22/24)	<b>10</b> 5 times (@ PHX, 1/22/24)
	ASTS	12 vs. CLE 2/28/24	13 at LAC 1/10/21
	STLS	3 2 times (@ GSW, 3/7/24)	4 3 times (vs. CLE, 1/19/22)
	BLKS	2 at CLE 1/15/24	2 3 times (@ CLE, 1/15/24)
	MINS	50 vs. CLE 2/28/24	50 vs. CLE 2/28/24
16	M in a sing	yle quarter	
			3 Years Pro

2023-24 HIGHS

25 at MIA 12/16/23

9 vs. IND 12/28/23

14 3 times (vs. IND,

4 2 times (@ MIA,

8 at PHX 1/22/24

5 2 times (@ MIA,

6 2 times (vs. ORL,

4 2 times (@ MIL,

8 vs. ORL 11/15/23

9 2 times (vs. CHA,

3 vs. HOU 1/10/24

3 at MIL 11/13/23

41 at MIL 12/11/23

12/28/23)

12/16/23)

12/16/23)

11/15/23)

12/11/23)

12/6/23) 7 vs. GSW 1/12/24

PTS

**FGM** 

FGA

3FGM

3FGA

FTM

FTA

OREB

DREB

TREB

**ASTS** 

STLS

**BLKS** 

MINS

2023-24 HIGHS

37 at SAC 3/4/24

14 at SAC 3/4/24

4/9/24)

22 3 times (vs. NYK,







#### 2023-24 CHICAGO BULLS ROSTER

NO.	PLAYER	POS.	HT.	WT.	BIRTHDATE	PRIOR TO NBA/HOME COUNTRY	NBA EXP.
2	Lonzo Ball	G	6-6	197	10/27/1997	UCLA/USA	5
17	Onuralp Bitim	F	6-6	205	03/31/1999	Bursaspor (Turkey)/Turkey	R
5	Jevon Carter	G	6-1	200	10/14/1995	West Virginia/USA	5
6	Alex Caruso	G	6-5	186	02/28/1994	Texas A&M/USA	6
13	Torrey Craig	F	6-7	221	12/19/1990	USC Upstate/USA	6
11	DeMar DeRozan	G/F	6-6	220	08/07/1989	USC/USA	14
12	Ayo Dosunmu	G	6-4	200	01/17/2000	Illinois/USA	2
77	Henri Drell*	F	6-9	215	04/25/2000	Windy City Bulls/Estonia	R
3	Andre Drummond	С	6-11	289	08/10/1993	Connecticut/USA	11
30	Andrew Funk*	G	6-5	200	09/21/1999	Penn State/USA	R
24	Javonte Green	G	6-5	215	07/23/1993	Radford/USA	4
8	Zach LaVine	G	6-5	205	03/10/1995	UCLA/USA	9
15	Julian Phillips	F	6-8	198	11/05/2003	Tennessee/USA	R
21	Adama Sanogo*	F	6-9	245	02/12/2002	Connecticut/Mali	R
25	Dalen Terry	G	6-7	200	07/12/2002	Arizona/USA	1
9	Nikola Vučević	С	6-10	260	10/24/1990	USC/Montenegro	12
0	Coby White	G	6-5	206	02/16/2000	North Carolina/USA	4
44	Patrick Williams	F	6-7	231	08/26/2001	Florida State/USA	3

<sup>\*</sup>Player under two-way contract

STAFF	
	Billy Donovan
ASSISTANT COACHES:	Maurice Cheeks, Chris Fleming, Josh Longstaff, John Bryant, Damian Cotter, Billy Schmidt
DIRECTOR OF PLAYER DEVELOPMENT:	
PLAYER DEVELOPMENT SPECIALIST:	
PLAYER DEVELOPMENT COORDINATORS:	
VIDEO COORDINATORS:	
DIRECTOR OF PERFORMANCE HEALTH:	
HEAD ATHLETIC TRAINER:	
ASSISTANT ATHLETIC TRAINER:	Arnold Lee
HEAD STRENGTH & CONDITIONING COACH:	
ASSISTANT STRENGTH & CONDITIONING COACH:	Matthew Comer
PHYSICAL THERAPIST	Mike Orr
HEAD EQUIPMENT MANAGER & TEAM SERVICES:	Steve Pankow
ASSISTANT EQUIPMENT MANAGER:	Daniel Langston

#### PRONUNCIATION GUIDE

Onuralp Bitim (OH-nur-alp Be-tim); Jevon Carter (Je-VOHN); Ayo Dosunmu (i-o doe-SOO-moo); Zach LaVine (luh-VEEN); Adama Sanogo (ah-DAHM-ah sah-NO-go); Dalen Terry (DAY-lun); Nikola Vučević (KNEE-coal-uh VOOCH-uh-vitch)

## HOW THE BULLS WERE BUILT FREE AGENTS

2024 - Andrew Funk (Signed a Two-Way contract, 2/24/24)

- Javonte Green (Signed to standard NBA contract 4/4/24)
- 2023 Onuralp Bitim (Converted from a Two-Way contract to standard NBA contract, 2/24/24)
  - Jevon Carter (Signed as a free agent, 7/10/23)
  - Torrey Craig (Signed as a free agent, 7/15/23)
  - Henri Drell (Signed to Two-Way contract, 12/16/23)
  - Adama Sanogo (Signed a Two-Way contract, 7/10/23)
- 2022 Alex Caruso (Signed as a free agent, 8/10/21)
- Andre Drummond (Signed as a free agent, 7/6/22)

## **OBTAINED VIA TRADE**

- 2023 DeMar DeRozan (Trade via San Antonio, 8/11/21)
  - Julian Phillips (Trade via Washington)
- 2021 Lonzo Ball (Trade via New Orleans, 8/8/21)
  - Nikola Vučević (Trade via Orlando, 3/25/21)
- 2017 Zach LaVine (Trade via Minnesota, 6/22/17)

#### **OBTAINED VIA DRAFT**

- 2022 Dalen Terry (Drafted by Chicago, first round, 18th overall, 2022)
- 2021 Ayo Dosunmu (Drafted by Chicago, second round, 38th overall, 2021)
- 2020 Patrick Williams (Drafted by Chicago, first round, fourth overall, 2020)
- **2019** Coby White (Drafted by Chicago first round, seventh overall, 2019)

## NUMERICAL ROSTER

- 0 Coby White 3 Andre Drummond
- 6 Alex Caruso
- 6 Alex Caruso
- 9 Nikola Vučević12 Ayo Dosunmu
- 15 Julian Phillips
- 21 Adama Sanogo
- 25 Dalen Terry
- 44 Patrick Williams

- 2 Lonzo Ball
- 5 Jevon Carter
- 3 Zach LaVine
- 11 DeMar DeRozan
  13 Torrev Craig
- 17 Onuralp Bitim
- 24 Javonte Green
- 30 Andrew Funk
- 30 Andrew Funk 77 Henri Drell
- // Helli

## RECENT TRANSACTIONS

- July 10, 2023 Signed Jevon Carter to a multi-year contract
  - Signed Adama Sanogo to a Two-Way contract.
- July 17, 2023 Signed Torrey Craig to a multi-year contract.
- July 23, 2023 Re-signed Ayo Dosunmu to a multi-year contract.
- July 25, 2023 Signed Onuralp Bitim to a Two-Way contract.
- Aug. 14, 2023 Signed Terry Taylor.
- Sept. 8, 2023 Signed Quenton Jackson and Max Heidegger to a camp contract.
- Sept. 12, 2023 Signed Henri Drell to a camp contract.
- Oct. 16, 2023 Signed Derrick Favors and Kahlil Whitney to Exhibit 10 contracts
  - Waived Quenton Jackson.
- Oct. 18, 2023 Waived Derrick Favors and Kahlil Whitney.
- Oct. 20, 2023 Waived Carlik Jones.
- Dec. 16, 2023 Signed Henri Drell; Waived Justin Lewis
- Feb. 24, 2024 Converted Onuralp Bitim's Two-Way contract to a standard NBA contract.
- Feb. 25, 2024 Signed Andrew Funk to a Two-Way contract.

  March 23, 2024 Signed Javonte Green to a 10-Day contract.
- April 4, 2024 Signed Javonte Green to a standard NBA contract; Waived Terry Taylor.





GAME NOTES SEERED













2 **Lonzo Ball** Guard **UCLA** 

17
Onuralp Bitim
Forward
Bursaspor (Turkey)

Jevon Carter Guard West Virginia

6
Alex Caruso
Guard
Texas A&M

13
Torrey Craig
Forward
USC Upstate

11 **DeMar DeRozan** Guard/Forward **USC** 













12 **Ayo Dosunmu** Guard **Illinois** 

77 Henri Drell Forward Windy City Bulls

Andre Drummond
Center
Connecticut

30 Andrew Funk Guard Penn State

24 Javonte Green Guard Radford

8 **Zach LaVine** Guard **UCLA** 







Adama Sanogo Forward Connecticut



Dalen Terry Guard Arizona



Nikola Vučević Center USC



Coby White Guard North Carolina



Patrick Williams
Forward
Florida State





	BULL	S PLAYER/TEAM SEASON HIGHS		
		CHICAGO BULLS		OPPONENTS
oints	51	Zach LaVine at DET 10/28/2023	46	Giannis Antetokounmpo vs. MIL 03/01/2024
oints in a Quarter	21	Coby White (4th) vs. MIN 02/06/2024	17	Jalen Brunson (3rd) at NYK 04/14/2024
		• • •	17	D'Angelo Russèll (3rd) at LAL 01/25/2024
			17	Kevin Durant (4th) at PHX 01/22/2024
			17	Klay Thompson (3rd) vs. GSW 01/12/2024
ints in a Half	32	Zach LaVine (2nd) at DET 10/28/2023	30	Kevin Durant (2nd) at PHX 01/22/2024
ld Goals	19	Zach LaVine at DET 10/28/2023	16	Giannis Antetokounmpo vs. MIL 03/01/2024
			16	Kevin Durant at PHX 01/22/2024
ld Goal Attempts	33	Zach LaVine at DET 10/28/2023	32	Kevin Durant at PHX 01/22/2024
ld Goal Percentage	1.000	Torrey Craig (4-4) vs. BOS 03/23/2024	1.000	Daniel Gafford (9-9) vs. DAL 03/11/2024
T Field Goal	8	Coby White vs. NOP 12/02/2023	8	D'Angelo Russèll at LAL 01/25/2024
	40	0.1.141111	. 8	Grayson Allen vs. PHX 11/08/2023
PT FG Attempts	13	Coby White vs. CLE 02/28/2024	17	Max Strus vs. CLE 12/23/2023
	13	Coby White vs. MIN 02/06/2024		
	13	Coby White vs. NOP 12/02/2023		
T FO D	13	Zach LaVine at DET 10/28/2023	4.000	Vit V:-: (C C) ATL 04/04/0004
PT FG Percentage	1.000	Ayo Dosunmu (3-3) at ORL 04/07/2024	1.000	Vit Krejci (6-6) vs. ATL 04/01/2024
	1.000	Torrey Craig (3-3) vs. BOS 03/23/2024		
	1.000 1.000	DeMar DeRozan (3-3) at MEM 02/08/2024		
	1.000	Ayo Dosunmu (3-3) at SAS 01/13/2024 Patrick Williams (3-3) vs. LAL 12/20/2023		
ee Throws	1.000	DeMar DeRozan vs. CLE 02/28/2024	17	Chai Cilgorus Alexander et OVC 11/22/2022
ee inrows	17	DeMar DeRozan vs. GLE 02/26/2024  DeMar DeRozan vs. MIN 02/06/2024	17	Shai Gilgeous-Alexander at OKC 11/22/2023
ee Throw Attempts	17	DeMar DeRozan vs. CLE 02/28/2024	18	Giannis Antetokounmpo at MIL 12/11/2023
ee Tillow Attempts	19	Delvidi Derozali vs. CLE 02/20/2024	18	Shai Gilgeous-Alexander at OKC 11/22/2023
ee Throw Percentage	1.000	DeMar DeRozan (13-13) at OKC 11/22/2023	1.000	Jalen Brunson (12-12) vs. NYK 04/09/2024
ee mow reicemage	1.000	Delivar Deriozari (13-13) at ONO 11/22/2023	1.000	Terry Rozier (12-12) at CHA 01/08/2024
fensive Rebounds	11	Andre Drummond at MIL 12/11/2023	1.000	Walker Kessler vs. UTA 11/06/2023
fensive Rebounds	20	Andre Drummond vs. PHI 12/30/2023	15	Joel Embiid at PHI 01/02/2024
tal Rebounds	26	Andre Drummond vs. CLE 02/28/2024	21	Domantas Sabonis at SAC 03/04/2024
sists	12	Jevon Carter at WAS 04/12/2024	20	Tyrese Haliburton vs. IND 12/28/2023
31313	12	Coby White vs. CLE 02/28/2024	20	1 y1030 1 lalibation v3. 114D 12/20/2020
eals	5	Alex Caruso at NYK 04/14/2024	5	De'Aaron Fox vs. SAC 02/03/2024
cais	5	Alex Caruso at MIN 03/31/2024	3	De Adioi11 0x vs. SAC 02/03/2024
	5	DeMar DeRozan vs. WAS 03/25/2024		
	5	Alex Caruso vs. DET 02/27/2024		
	5	Andre Drummond vs. SAS 12/21/2023		
ocks	4	Alex Caruso at ORL 02/10/2024	5	Isaiah Hartenstein at NYK 01/03/2024
	4	Nikola Vučević vs. MIN 02/06/2024	5	Giannis Antetokounmpo vs. MIL 11/30/2023
	į.	Andre Drummond vs. MIN 02/06/2024	•	Old I III O / III O COI O CI III O I II O O / 2020
	4	Alex Caruso vs. MIN 02/06/2024		
	4	DeMar DeRozan vs. TOR 01/30/2024		
	4	DeMar DeRozan vs. DET 11/12/2023		
nutes	50:03	Coby White vs. CLE 02/28/2024	52:30	Donte DiVincenzo at NYK 04/14/2024
ints in Paint	22	Coby White at NYK 04/14/2024	24	Giannis Antetokounmpo vs. MIL 03/01/2024
	22	DeMar DeRozan vs. GSW 01/12/2024		
	22	Andre Drummond vs. ATL 12/26/2023		
cond Chance Points	12	Andre Drummond vs. ATL 12/26/2023	10	Donovan Mitchell at CLE 01/15/2024
			10	01/:+-+1/1/4 0 04/40/0004
	14	Coby White vs. MIN 02/06/2024	10	Corey Kispert at WAS 04/12/2024
st Break Points	14	Coby White vs. Miln 02/06/2024	10	Anfernee Simons vs. POR 03/18/2024 Julius Randle at NYK 01/03/2024

BULLS HIGHS	BULLS LOWS	CATEGORY	OPPONENTS HIGHS	OPPONENTS LOWS
400 1 4 71 00/40/0004	04 1015 04145/0004	Points	444 11 81 04/05/0004	04 0114 0410510004
136 at ATL 02/12/2024	91 at CLE 01/15/2024		141 at LAL 01/25/2024	91 vs. CHA 01/05/2024
38 at TOR 01/18/2024	14 (3) at ORL 04/07/2024	Points/1st Qtr.	44 vs. DAL 03/11/2024	17 (4) vs. NYK 04/05/2024
45 vs. GSW 01/12/2024	12 vs. ORL 11/15/2023	Points/2nd Qtr.	44 at BKN 11/26/2023	17 vs. TOR 10/27/2023
75 vs. GSW 01/12/2024	33 (2) vs. ORL 11/15/2023	Points/1st Half	74 at MIL 12/11/2023	35 vs. TOR 10/27/2023
38 at OKC 11/22/2023	16 vs. CLE 12/23/2023	Points/3rd Qtr.	48 vs. GSW 01/12/2024	17 at MIL 12/11/2023
39 (3) at ATL 02/12/2024	14 at CLE 01/15/2024	Points/4th Qtr.	39 at BKN 03/29/2024	12 at PHI 01/02/2024
76 at ATL 02/12/2024	39 vs. CLE 12/23/2023	Points/2nd Half	78 (2) vs. GSW 01/12/2024	37 at PHI 01/02/2024
51 (2) at DET 04/11/2024	33 vs. ORL 11/15/2023	Field Goals	53 at LAL 01/25/2024	32 (3) at POR 01/28/2024
114 at MIL 12/11/2023	74 vs. CHA 01/05/2024	Field Goal Attempts	104 vs. CLE 02/28/2024	75 (3) vs. DET 02/27/2024
.581 vs. GSW 01/12/2024	.374 vs. TOR 10/27/2023	Field Goal Percentage	.609 at LAL 01/25/2024	.390 vs. ORL 11/15/2023
40 11011 04/40/0004	0 DET 00/07/0004	3-PT Field Goal	05 (0) 1 B(4) 00 (00 (00 4	0. 1. DOD 04/00/0004
19 vs. HOU 01/10/2024	2 vs. DET 02/27/2024		25 (2) at BKN 03/29/2024	6 at POR 01/28/2024
47 vs. HOU 01/10/2024	17 at IND 10/30/2023	3-PT FG Attempts	57 at CLE 01/15/2024	25 vs. NOP 12/02/2023
.586 at MIN 03/31/2024	.069 vs. DET 02/27/2024	3-PT FG Percentage	.645 at LAL 01/25/2024	.182 at POR 01/28/2024
31 vs. CLE 02/28/2024	8 at MIN 03/31/2024	Free Throws	31 at OKC 11/22/2023	3 vs. BKN 11/03/2023
38 vs. CLE 02/28/2024	11 (4) vs. BOS 03/23/2024	Free Throw Attempts	38 at OKC 11/22/2023	5 vs. BKN 11/03/2023
1.000 at OKC 11/22/2023	.556 at BOS 11/28/2023	Free Throw Percentage	1.000 (2) at CLE 01/15/2024	.579 vs. CLE 02/28/2024
05 01 5 00/00/0004	0	Offensive Rebounds	00 1 01 0 00 /01/0001	0 14514 04/00/0004
25 vs. CLE 02/28/2024	3 vs. BOS 03/23/2024		20 at SAC 03/04/2024	3 vs. MEM 01/20/2024
49 vs. CLE 02/28/2024	20 at DET 10/28/2023	Defensive Rebounds	45 vs. TOR 10/27/2023	23 (2) vs. WAS 03/16/2024
74 vs. CLE 02/28/2024	29 vs. BOS 03/23/2024	Total Rebounds	54 vs. PHX 11/08/2023	30 at LAL 01/25/2024
36 vs. BOS 03/23/2024	16 (2) vs. ORL 11/15/2023	Assists	39 vs. GSW 01/12/2024	20 (3) vs. CHA 01/05/2024
15 at NYK 04/14/2024	1 vs. GSW 01/12/2024	Steals	12 (7) at ORL 04/07/2024	1 vs. UTA 11/06/2023
26 at MIL 12/11/2023	10 vs. BKN 11/03/2023	Team Fouls	25 vs. CLE 02/28/2024	9 vs. BOS 03/23/2024
27 at MIL 12/11/2023	12 vs. DAL 03/11/2024	Personal Fouls	29 vs. TOR 10/27/2023	9 vs. BOS 03/23/2024
21 (2) at ORL 04/07/2024	4 at POR 01/28/2024	Turnovers	22 vs. UTA 11/06/2023	3 vs. GSW 01/12/2024
16 vs. MIN 02/06/2024	0 at NOP 02/25/2024	Blocks	12 at OKC 11/22/2023	0 vs. MIA 11/18/2023
74 at TOR 01/18/2024	28 (2) at CLE 02/14/2024	Points in Paint	60 (2) at NYK 04/14/2024	22 vs. MIA 11/18/2023
32 vs. CLE 02/28/2024	2 vs. BOS 03/23/2024	Second Chance Points	32 at NYK 04/14/2024	4 (2) at LAL 01/25/2024
28 vs. MIN 02/06/2024	2 vs. DET 02/27/2024	Fast Break Points	31 vs. IND 12/28/2023	3 at ORL 02/10/2024
31 vs. MEM 01/20/2024	0 (6) at ORL 04/07/2024	Biggest Lead	37 vs. DAL 03/11/2024	0 (2) vs. NYK 04/05/2024
56 vs. MEM 01/20/2024	8 (2) at NYK 04/14/2024	Bench Points	59 at SAS 01/13/2024	10 vs. NYK 04/09/2024
36 at DET 04/11/2024	4 vs. MIL 03/01/2024	Points Off Turnovers	30 vs. TOR 01/30/2024	1 vs. UTA 11/06/2023







TEAM RECORD				
	RECORD	HOME	ROAD	ОТ
OVERALL	39-43	20-21	19-22	7-4
ATLANTIC	5-12	3-5	2-7	1-1
CENTRAL	7-9	4-4	3-5	3-1
SOUTHEAST	10-8	5-5	5-3	1-1
EASTERN	22-29	12-14	10-15	5-3
SOUTHWEST	8-3	4-1	4-2	1-0
NORTHWEST	6-4	3-2	3-2	1-0
PACIFIC	3-7	1-4	2-3	0-1
WESTERN	17-14	8-7	9-7	2-1

TEAM RECORD - BY TEAM				
	RECORD	HOME	ROAD	ОТ
OVERALL	39-43	20-21	19-22	7-4
76ERS	2-1	1-0	1-1	
BUCKS	1-3	1-1	0-2	1-1
CAVALIERS	1-3	1-1	0-2	1-0
CELTICS	0-3	0-2	0-1	
CLIPPERS	0-2	0-1	0-1	
GRIZZLIES	2-0	1-0	1-0	
HAWKS	2-1	1-1	1-0	
HEAT	2-2	1-1	1-1	
HORNETS	4-0	2-0	2-0	1-0
JAZZ	2-0	1-0	1-0	
KINGS	1-1	0-1	1-0	
KNICKS	1-3	1-1	0-2	0-1
LAKERS	1-1	1-0	0-1	
MAGIC	0-4	0-2	0-2	0-1
MAVERICKS	0-2	0-1	0-1	
NETS	0-3	0-1	0-2	
NUGGETS	0-2	0-1	0-1	
PACERS	3-1	1-1	2-0	1-0
PELICANS	2-0	1-0	1-0	
PISTONS	2-2	1-1	1-1	
RAPTORS	2-2	1-1	1-1	1-0
ROCKETS	1-1	1-0	0-1	1-0
SPURS	3-0	1-0	2-0	
SUNS	0-2	0-1	0-1	0-1
THUNDER	0-2	0-1	0-1	
TIMBERWOLVES	2-0	1-0	1-0	1-0
TRAIL BLAZERS	2-0	1-0	1-0	
WARRIORS	1-1	0-1	1-0	
WIZARDS	2-1	1-1	1-0	

	AWAININ IN IN	$\mathbf{I} \cap \cap \mathbf{I}$		STREAKS
I = A M	winnin	II = X. I	I ISINI-	- I REAK

LONG: Win HOME ROAD

OVERALL 11/30/2023 — 12/8/2023 (4) 11/20/2023 — 11/28/2023 (5) 12/30/2023 — 1/10/2024 **(3)** 3/1/2024 — 3/14/2024 **(3)** 2/25/2024 — 3/7/2024 **(4)** 11/1/2023 — 11/28/2023 **(7)** Loss

\*showing most recent streaks

VELED	ያን ሮለ፤	MEG: M/30	1/3

MARGIN	1	2	3	4	5	6	7	8	9	10	11	12	13	14	15	16	17	18	19	20	21 2	22	23 24	25	5
Won By:	1	2	3	2	3	4	4	6	2	1	2		2			1	1		1			1			
Lost By:	2	5	1	1		2		2	5	3	3	1	2	2	2	4	2	2		1		1			

MARGIN 36 37 38 39 40 41 42 43 44 45 46 47 48 49 50+ 26 27 28 29 30 31 32 33 34 35

1

Won By: Lost By:

	AT START OF:	OVERALL	HOME	ROAD	FG%:	OVERALL	HOME	ROAD
_	2nd-Ahead:	26-8	15-3	11-5	-44%	4-21	3-11	1-10
	-Behind:	13-33	5-16	8-17	45-49%	15-14	8-6	7-8
	-Tied:	0-2	0-2	0-0	50-54%	13-6	4-2	9-4
	3rd-Ahead:	26-11	14-4	12-7	55-59%	7-2	5-2	2-0
	-Behind:	13-31	6-16	7-15	+60%	0-0	0-0	0-0
	-Tied:	0-1	0-1	0-0				
	4th-Ahead:	27-7	14-1	13-6				
	-Behind:	9-35	5-19	4-16				
	-Tied·	3_1	1_1	2-0				









	10000000000000000000000000000000000000	10 40 20 10 10 10 10 10 10 10 10 10 10 10 10 10	
BULLS RECORD WHEN	OVERALL	HOME	ROAD
Outrebounding opponent	25-15	13-6	12-9
Outrebounded by opponent	13-27	6-14	7-13
Tied in Rebounding	1-1	1-1	0-0
Shooting better than opponent	30-10	14-6	16-4
Shooting worse than opponent	9-33	6-15	3-18
Shooting same than opponent	0-0	0-0	0-0
	40.40	44.0	7.0
More FTM than opponent	18-16	11-8	7-8
Less FTM than opponent	20-26	9-13	11-13
Same FTM than opponent	1-1	0-0	1-1
More 3FGM than opponent	13-5	8-1	5-4
Less 3FGM than opponent	22-36	10-20	12-16
Same 3FGM than opponent	4-2	2-0	2-2
Same Show than opponent	4-2	2-0	2-2
More assists than opponent	20-4	10-3	10-1
Less assists than opponent	18-38	9-17	9-21
Same assists than opponent	1-1	1-1	0-0
More turnovers than opponent	14-17	7-8	7-9
Less turnovers than opponent	21-21	10-10	11-11
Same turnovers than opponent	4-5	3-3	1-2
Bench outscores opponent bench	14-7	10-3	4-4
Opponent bench outscores CHI	25-36	10-18	15-18
Bench scoring equal	0-0	0-0	0-0
Oversite the end of the	0-0	0-0	0.0
Scoring less than 80 points	0-0	0-0	0-0 0-0
Scoring between 80-89 points			
Scoring between 90-99 points	0-10	0-6	0-4
Scoring between 100-109	8-20	5-8	3-12
Scoring 110 or more points	31-13	15-7	16-6
Opponent scores less than 80	0-0	0-0	0-0
Opponent scores between 80-89	0-0	0-0	0-0
Opponent scores between 90-99	8-1	7-1	1-0
Opponent scores between 100-109	12-7	6-5	6-2
Opponent scores 110 or more	19-35	7-15	12-20
appendit occios i to of filoro	.5 50	0	

NUMBER OF TIMES RECORDING	POINTS 10+	20+	30+	REB 10+	AST 10+	BLK 3+	STL 3+	DD	TD
Lonzo Ball									
Onuralp Bitim	2								
Jevon Carter	14	1			1		4	1	
Alex Caruso	39	2		1	1	6	16	1	
Torrey Craig	11			3				1	
DeMar DeRozan	78	59	16	1	6	3	13	7	
Ayo Dosunmu	45	13	2		1	1	7	1	
Henri Drell									
Andre Drummond	28	4		30		4	6	18	
Andrew Funk									
Javonte Green	5	2		2		1		1	
Zach LaVine	21	12	3	1			2	1	
Justin Lewis									
Julian Phillips	2					1			
Adama Sanogo	1	1		1				1	
Terry Taylor									
Dalen Terry	3					1			
Nikola Vučević	68	35	1	47		5	2	45	
Coby White	74	37	7	2	3		2	5	
Patrick Williams	21	4				1	1		

NUMBER OF THESE SARING TEA		LUDEA	TIEO)			
NUMBER OF TIMES LEADING TEA						
	PTS	REB	AST	BLK	STL	MIN
Lonzo Ball				1		
Onuralp Bitim	1			2		
Jevon Carter			1	7	6	1
Alex Caruso		2	11	30	25	1
Torrey Craig		1		12	4	
DeMar DeRozan	45	2	32	16	21	30
Ayo Dosunmu	4		8	12	15	9
Henri Drell				1	1	
Andre Drummond		35		19	14	
Andrew Funk				1		
Javonte Green	2	1		3	2	
Zach LaVine	7	3	8	7	5	11
Justin Lewis						
Julian Phillips				2	2	
Adama Sanogo		1		1		
Terry Taylor				1		
Dalen Terry			1	9	4	
Nikola Vučević	10	45	7	24	11	6
Coby White	19	3	31	7	10	24
Patrick Williams	1		2	17	8	1

STARTING LINEUPS							
LAST USED	GAME	FORWARD	FORWARD	CENTER	GUARD	GUARD	RECORD
11/13	at Bucks	DeMar DeRozan	Torrey Craig	Nikola Vučević	Zach LaVine	Coby White	2-4
11/15	vs. Magic	Patrick Williams	Torrey Craig	Nikola Vučević	Zach LaVine	Coby White	0-1
11/22	at Thunder	DeMar DeRozan	Alex Caruso	Nikola Vučević	Patrick Williams	Coby White	0-1
11/28	at Celtics	DeMar DeRozan	Patrick Williams	Nikola Vučević	Zach LaVine	Coby White	2-5
11/30	vs. Bucks	Patrick Williams	Alex Caruso	Nikola Vučević	Ayo Dosunmu	Coby White	1-0
12/18	at 76ers	DeMar DeRozan	Patrick Williams	Nikola Vučević	Ayo Dosunmu	Coby White	1-3
1/5	vs. Hornets	Dalen Terry	DeMar DeRozan	Andre Drummond	Ayo Dosunmu	Coby White	1-0
1/8	at Hornets	DeMar DeRozan	Patrick Williams	Andre Drummond	Alex Caruso	Coby White	3-3
1/18	at Raptors	Alex Caruso	DeMar DeRozan	Nikola Vučević	Zach LaVine	Coby White	4-5
1/25	at Lakers	DeMar DeRozan	Patrick Williams	Nikola Vučević	Alex Caruso	Coby White	7-3
2/6	vs. Timberwolves	DeMar DeRozan	Nikola Vučević	Andre Drummond	Alex Caruso	Coby White	1-0
2/28	vs. Cavaliers	DeMar DeRozan	Nikola Vučević	Andre Drummond	Ayo Dosunmu	Coby White	1-1
3/21	at Rockets	DeMar DeRozan	Torrey Craig	Nikola Vučević	Alex Caruso	Ayo Dosunmu	2-2
3/25	vs. Wizards	DeMar DeRozan	Torrey Craig	Nikola Vučević	Ayo Dosunmu	Coby White	1-1
4/5	vs. Knicks	DeMar DeRozan	Alex Caruso	Nikola Vučević	Ayo Dosunmu	Coby White	11-11
4/7	at Magic	DeMar DeRozan	Javonte Green	Nikola Vučević	Ayo Dosunmu	Coby White	0-1
4/12	at Wizards	Dalen Terry	Torrey Craig	Javonte Green	Onuralp Bitim	Coby White	1-0
4/14	at Knicks	DeMar DeRozan	Javonte Green	Nikola Vučević	Alex Caruso	Coby White	1-2









GAMES MISSED DUE TO INJURIES NAME	INJURY/ILLNESS	DATES OUT	GAMES MISSED
Lonzo Ball	Left Knee; Surgery	10/25/23 through 4/14/24	82
Onuralp Bitim	General; Illness	12/2 through 12/6/23	2
	Nasal; Fracture	12/18/23 through 1/3/24	9
		•	11
Alex Caruso	Left Toe; Strain	11/12 through 11/13/23; 11/26	3
	Left Ankle; Sprain	12/11 through 12/16/23	4
	Cervical; Soreness	1/5	1
	Left Toe; Contusion	2/12	1
	Right Hamstring; Strain	2/28	1
	Left Ankle; Contusion	4/7; 4/12	2
	Lott / linio, contactor	, , , , , , , , , , , , , , , , , , ,	12
Forrey Craig	Right Heel; Soreness	12/18	1
Torrey Graig	Right Plantar Fascia; Sprain	12/20/23 through 1/31/24	21
	Right Knee; Sprain	2/22 through 3/6/24	7
	Night Milee, Sprain	2/22 tillough 3/0/24	29
JoMar Da Dazan	Laft Andre Carain	11/30	
DeMar DeRozan	Left Ankle; Sprain		1
Ayo Dosunmu	Upper Respiratory; Illness	11/3 through 11/4/23	2
	Right Quadricep; Contusion	4/9 through 4/14/24	4
			6
Henri Drell	Right Thumb; Sprain	12/20 through 12/26/23	4
Andre Drummond	Left Ankle; Sprain	4/11 through 4/14/24	3
Zach LaVine	Bilateral Low Back; Spasms	10/28	1
	Right Foot; Soreness	11/22 through 11/24/23; 11/30 through 12/2/23	4
	Right Foot; Injury Management	12/6	1
	Right Foot; Inflammation	12/8/23 through 1/3/24	14
	Right Ankle; Sprain	1/20 through 1/31/24	6
	Right Ankle; Sprain; Right Midfoot Inflammation	2/3 through 2/10/24	4
	Right Midfoot; Surgery	2/12 through 4/14/24	29
	, , , , , , , , , , , , , , , , , , ,	S .	59
Julian Phillips	Bilateral Fibula; Soreness; G League Assignment	1/13	1
	Right Foot; Soreness	3/14	1
	Right Foot; Sprain	3/16 through 3/27/24	6
	Right Midfoot; Sprain	3/29 through 4/14/24	9
	rught maroot, opram	0/20 th ough 1/1 1/2 1	17
Dalen Terry	Left Patella Tendon; Tendinitis	11/12 through 11/18/23	5
Dalon Tony	Right Ankle; Sprain	1/31 through 2/3/24	2
	NWT - Personal	3/6	1
	INWI - Personal	3/0	
	Laft Addicator Control	40/00	<b>8</b> 1
Nikola Vučević	Left Adductor; Contusion	12/26	
	Left Adductor; Strain	12/28/23 through 1/3/24	4
D. L. MAILT.	Pakiti's Occurre	2144	5
Coby White	Right Hip; Soreness	3/14	1
	Right Hip; Strain	3/16 through 3/18/24	2
			3
Patrick Williams	Right Ankle; Soreness	1/5	1
	Right Ankle; Strain	1/13 through 1/15/24	2
	Left Midfoot Soreness	1/28	1
	Left Midfoot; Bone Edema	1/30 through 3/6/24	15
	Left Midfoot; Surgery	3/7 through 4/14/24	20

	BULLS	AVG.	HIGH	OPP.	AVG.	HIGH
POINTS IN THE PAINT	3,966	48.4	74 at Raptors, 01/18/2024	3,720	45.4	60 (2) at Knicks, 04/14/2024
2ND CHANCE POINTS	1,116	13.6	32 vs. Cavaliers, 02/28/2024	1,133	13.8	32 at Knicks, 04/14/2024
FAST BREAK POINTS	1,021	12.5	28 vs. Timberwolves, 02/06/2024	1,088	13.3	31 at Bulls, 12/28/2023
BENCH POINTS	2,186	26.7	56 vs. Grizzlies, 01/20/2024	2,833	34.5	59 at Spurs, 01/13/2024
IND. HIGH OFF BENCH	25		Green, 25 vs. Knicks, 04/05/2024	28		Bogdanovic, 28 at Hawks, 02/12/2024
POINTS OFF TURNOVER	1,411	17.2	36 at Pistons, 04/11/2024	1,249	15.2	30 at Bulls, 01/30/2024









						G/	AME-BY	-GAME	STATS	- WITH	H OPPO	NENTS	}							
DATE	GAME	W/L	<b>FG</b> 39	<b>FGA</b> 94	PCT 0.415	<b>3FG</b> 12	<b>3FGA</b> 42	<b>PCT</b> 0.286	FŢ	<b>FTA</b> 18	<b>PCT</b> 0.778	OR	DR 29	REB 42	AST 26	<b>PF</b> 16	ŞŢ	ŢO	BS	PTS 104
10/25 21,369	Bulls vs. Thunder	L	45	82	0.415	12 19	39	0.286	14 15	18 18	0.778	13 5	38	42	30	16	10	13 16	3	104 124
10/27	Bulls	W	37 39	99 84	0.374 0.464	8 9	39 36	0.205 0.250	22 16	28 25	0.786 0.640	15 8	37 45	52 53	18 25	22 29	10 5	17 23	5 2	104 103
19,555 10/28	vs. Raptors Bulls	L	39	93	0.464	11	28	0.393	13	16	0.813	13	20	33	16	29	10	8	5	103
20,062	at Pistons	W	45 40	86 87	0.523 0.460	12 6	28 17	0.429 0.353	16 26	20 31	0.800	15 10	38 34	53 44	29 19	18 17	8	17 13	4 6	118 112
10/30 15,021	Bulls at Pacers	VV	36	88	0.400	12	46	0.353	21	25	0.840	11	36	47	26	24	7	17	5	105
11/1	Bulls	L	42 37	89	0.472	11	33	0.333	10	11	0.909	12	31	43	19 23	23	10	13	3	105
20,103	at Mavericks Bulls	L	43	81 89	0.457 0.483	20 11	48 28	0.417 0.393	20 10	28 14	0.714	13 9	32	45 42	21	11	7	15	4	114 107
20,645	vs. Nets	L	44 39	96 86	0.458 0.453	18 7	45 26	0.400 0.269	3 16	5 23	0.600	8	31 28	39 37	32 28	12 19	4	11	4	109 101
11/4 19,610	Bulls at Nuggets		42	81	0.519	16	36	0.444	23	30	0.767	10	39	49	31	18	10	12	4	123
11/6 18,031	Bulls	W	48 41	93 86	0.516 0.477	18 16	34 43	0.529 0.372	16 15	19 17	0.842 0.882	10 17	26 35	36 52	26 32	18 20	12 1	8 23	3 7	130 113
11/8	vs. Jazz Bulls	L	42	96	0.438	14	33	0.424	17	23	0.739	9	30	39	30	22	12	14	7	115
18,220 11/12	vs. Suns Bulls	W	38 44	90	0.422	19 11	48 30	0.396 0.367	21	25 25	0.840	13 11	41 29	54 40	32 22	20	7	22	10 6	116 119
19,088	vs. Pistons	VV	38	88	0.432	11	32	0.344	21	26	0.808	16	33	49	26	19	4	16	6	108
11/13 17,865	Bulls at Bucks	L	38 42	100 89	0.380 0.472	14 15	42 47	0.333 0.319	19 19	21 27	0.905	18 13	29 40	47 53	24 23	25 23	9	8	7 5	109 118
11/15	Bulls	L	33	83	0.398	9	33	0.273	19	22	0.864	14	39	53	16	25	7	19	4	94
19,092	vs. Magic Bulls	L	32 35	82 79	0.390 0.443	8 10	28 29	0.286 0.345	24 17	30 22	0.800	12 5	34 29	46 34	20 19	21	12	15 16	3	96 97
20,235	vs. Magic		38	79	0.481	11	34	0.324	16	23	0.696	10	36	46	24	22	7	19	7	103
11/18 18,063	Bulls vs. Heat	W	36 33	81 77	0.444 0.429	16 12	45 36	0.356 0.333	14 19	19 23	0.737 0.826	10 5	34 29	44 34	24 23	22 18	9	13 15	6	102 97
11/20	Bulls	L	37	81	0.457	11	37	0.297	15	16	0.938	7	29	36	21	16	2	11	7	100
19,258	vs. Heat Bulls	L	42 34	84	0.500 0.386	17 17	35 44	0.486 0.386	17 17	20 17	1.000	9	34 27	43 38	31 22	19 26	7	10	2	118 102
18,203	at Thunder		37	75	0.493	11	29	0.379	31	38	0.816	11	34	45	24	17	4	14	12	116
11/24	Bulls at Raptors	L	42 44	82 83	0.512 0.530	12 13	27 39	0.444 0.333	12 20	19 27	0.632	9 13	28 27	37 40	20 32	20 14	5 8	13 14	2 6	108 121
11/26	Bulls	L	40	83	0.482	12	32	0.375	17	22	0.773	10	30	40	21	18	3	11	2	109
16,687	at Nets Bulls	L	41 39	90	0.494	25 9	53 28	0.472 0.321	11 10	15 18	0.733	8	31 28	39 37	29 25	19 13	7	11	7	118 97
19,156	at Celtics		47	90	0.522	21	49	0.429	9	12	0.750	11	41	52	36	18	6	16	9	124
11/30	Bulls vs. Bucks	W	45 44	98 98	0.459 0.449	13 16	37 48	0.351 0.333	17 9	22 13	0.773	14 9	37 34	51 43	32 28	18 21	14 12	21 21	4 6	120 113
12/2	Bulls	W	48	88	0.545	17	40	0.425	11	15	0.733	12	29	41	32	21	6	13	8	124
20,511 12/6	vs. Pelicans Bulls	W	41 38	82 90	0.500 0.422	8 12	25 25	0.320 0.480	28 23	35 29	0.800	13 21	26 36	39 57	20	17 16	10	12	6	118
17,689	vs. Hornets		39	90	0.433	10	37	0.270	12	12	1.000	12	30	42	25	24	9	17	9	100
12/8 18,074	Bulls at Spurs	W	47 39	102 83	0.461 0.470	13 17	28 42	0.464 0.405	14 17	24 20	0.583 0.850	24 10	32 34	56 44	27 35	19 20	9	8	2 9	121 112
12/11	Bulls	L	47	114	0.412	15	34	0.441	20	25	0.800	18	33	51	25	27	3	6	4	129
17,440	at Bucks Bulls	L	36	86	0.512 0.419	15 13	37 40	0.405 0.325	30 21	37 23	0.811	6 11	42 30	48 41	34 26	21	5	11	9	133 106
20,775	vs. Nuggets		39	83	0.470	14	30	0.467	22	32	0.688	15	31	46	28	20	4	11	4	114
12/14 19,653	Bulls at Heat	W	45 37	93 80	0.484 0.463	14 15	36 34	0.389 0.441	20 27	30 35	0.667	11 8	32 34	43 42	32 26	23 20	8 2	5	2	124 116
12/16	Bulls	L	37	77	0.481	16	38	0.421	26	29	0.897	11	29	40	25	19	8	15	4	116
19,815 12/18	at Heat Bulls	W	43	83	0.518 0.472	13 12	35 29	0.371 0.414	19 12	25 15	0.760	8	23	31 45	26 24	19 15	7	10	9	118 108
19,773	at 76ers		38	88	0.432	11	32	0.344	17	19	0.895	9	35	44	23	17	8	12	8	104
12/20 21,234	Bulls vs. Lakers	W	48 42	88 94	0.545 0.447	18 12	34 37	0.529 0.324	10 12	11 15	0.909	7 8	41 32	48 40	25 27	15 11	7	16 14	6 7	124 108
12/21	Bulls	W	49	90	0.544	7	28	0.250	9	11	0.818	5	31	36	24	18	11	12	5	114
20,697	vs. Spurs Bulls	L	37 35	81 80	0.457 0.438	10 8	30 35	0.333 0.229	11 17	16 19	0.688 0.895	9 5	32 32	41 37	24	11 22	6	19 12	7 5	95 95
19,583	vs. Cavaliers		39	88	0.443	12	45	0.267	19	26	0.731	15	33	48	28	16	7	13	4	109
12/26 21,420	Bulls vs. Hawks	W	42 41	92 89	0.457 0.461	7 13	25 45	0.280 0.289	27 18	31 21	0.871 0.857	18 12	30 28	48 40	23 24	17 21	10	10 16	2	118 113
12/28	Bulls	L	40	97	0.412	7	27	0.259	17	22 22	0.773	13	34	47	19	20	7	8	4	104
21,568	vs. Pacers Bulls	W	43	85 79	0.506 0.506	19 7	42 25	0.452 0.280	15 18	30	0.682	6 12	41	47 53	30	21 15	5	14	9 5	120 105
21,648	vs. 76ers		36	92	0.391	9	38	0.237	11	15	0.733	12	24	36	24	22	12	8	5	92
1/2 19,772	Bulls at 76ers	L	37 38	96 80	0.385 0.475	7 12	37 30	0.189 0.400	16 22	23 30	0.696 0.733	19 6	32 37	51 43	17 28	21 22	9	18 19	7 6	97 110
1/3	Bulls	L	37	89	0.416	13	32	0.406	13	16	0.813	11	28	39	24	17	9	11	7	100
19,812	at Knicks Bulls	W	46 40	89 74	0.517 0.541	15 10	38 28	0.395 0.357	9 14	11 17	0.818 0.824	13 4	39 37	52 41	29 29	17 17	7	16 15	7 6	116 104
21,345	vs. Hornets	W	36	89	0.404	10	34	0.294	9 20	12 24	0.750	12 12	30	42 51	20	20	7	13 14	1	91
1/8 14,418	Bulls at Hornets		45 40	92 94	0.489 0.426	17	26 42	0.346 0.405	15	17	0.833 0.882	14	39 30	44	26	18 22	3	15	7 7	119 112
1/10	Bulls	W	42	95	0.442	19	47	0.404	21	25 20	0.840	8	38	46 50	31	19	9	14	4	124
21,149	vs. Rockets Bulls	L	48 50	101 86	0.475 0.581	11 18	45 40	0.244 0.450	12 13	16	0.600	9	41 30	50 36	29 31	18	1	14	3	119 131
21,153	vs. Warriors		49	94	0.521	20	47	0.426	22	30	0.733	13	31	44	39	16	7	5	4	140
1/13 18,354	Bulls at Spurs	W	46 39	90 95	0.511 0.411	15 18	34 46	0.441 0.391	15 20	20 23	0.750 0.870	7 12	40 35	47 47	31 26	18 19	5 7	9	8 4	122 116
1/15	Bulls	L	35	83	0.422	9	32	0.281	12	16	0.750	6	37	43	21	17	8	19	6	91
19,432	at Cavaliers Bulls	W	39 48	95 91	0.411	20 6	57 24	0.351 0.250	11 14	11 17	1.000 0.824	13 9	35	48 42	28 30	14 22	9	14	3 5	109 116
19,312	at Raptors		42	83	0.506	10	38	0.263	16	20	0.800	7	31	38	31	18	7	14	5	110





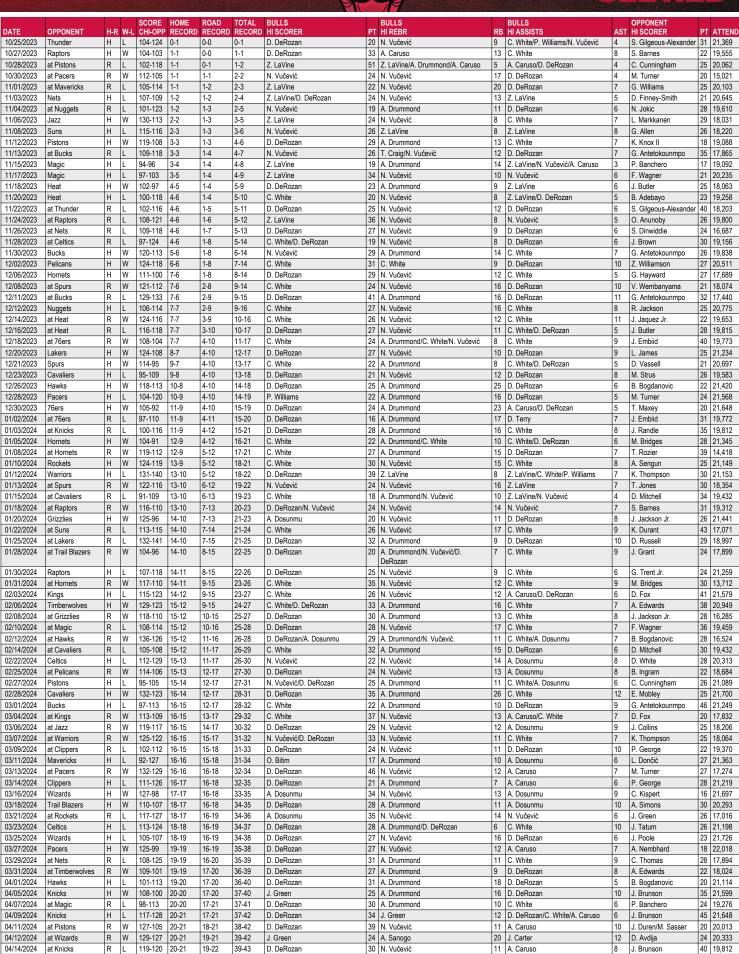


OANL									FILE								<b>Asol</b>			
DATE	GAME	W/L	FG	FGA	PCT	3FG	3FGA	PCT	FT	FTA	PCT	OR	DR	REB	AST	PF	ST	TO	BS	PTS
1/20	Bulls	W	47	<b>FGA</b> 91	0.516	3FG 14	3FGA 33	0.424	17	<b>FTA</b> 21	0.810	OR 13	39	52 30	32 32	18	11	12	5	125
21,441 1/22	vs. Grizzlies Bulls	L	32 45	75 93	0.427 0.484	13 14	42 37	0.310 0.378	19 9	23 14	0.826 0.643	3 14	29 33	32 47	28 25	13 18	6	16 10	4	96 113
17,071	at Suns		44	85	0.518	14	34	0.412	13	17	0.765	5	34	39	32	13	5	7	5	115
1/25 18,997	Bulls at Lakers	L	47 53	88 87	0.534	12 20	37 31	0.324 0.645	26 15	29 20	0.897 0.750	12 5	27 25	39 30	27 35	18 21	10	17 14	6	132 141
1/28	Bulls	W	42	90	0.467	8	32	0.250	12	17	0.706	5	35	40	27	19	7	5	10	104
17,899	at Trail Blazers Bulls	L	32	79 75	0.405 0.507	6 11	33 32	0.182 0.344	26 20	29 27	0.897 0.741	7	41	48 33	22	21 16	9	14	5 9	96 107
21,259	vs. Raptors	_	43	83	0.518	14	29	0.483	18	20	0.900	9	29	38	34	20	10	20	4	118
1/31	Bulls at Hornets	W	45 40	87 90	0.517 0.444	11 16	29 46	0.379 0.348	16 14	22 17	0.727 0.824	11 9	33 31	44 40	28 25	13 18	4	10 10	6	117 110
2/3	Bulls	L	42	91	0.462	11	34	0.324	20	22	0.909	11	36	47	24	20	13	16	3	115
21,579 2/6	vs. Kings Bulls	W	42 45	84 93	0.500 0.484	15 12	39 30	0.385	24 27	29 32	0.828 0.844	13	36 35	40 48	33 24	18	12	17	1 16	123 129
20,949	vs. Timberwolves		42	92	0.457	20	45	0.444	19	26	0.731	10	32	42	28	25	6	14	5	123
2/8 16,285	Bulls at Grizzlies	W	43 42	79 91	0.544 0.462	12 18	26 46	0.462 0.391	20 8	22 13	0.909 0.615	8 9	38 25	46 34	24 26	16 24	3 8	15 10	4	118 110
2/10	Bulls	L	43	99	0.434	12	37	0.324	10	14	0.714	18	25	43	21	24	10	8	6	108
19,459 2/12	at Magic	W	41 51	88 92	0.466 0.554	13 13	39 28	0.333 0.464	19 21	26 29	0.731 0.724	13	35 36	48 43	23	18	6	17	6	114 136
16,524	Bulls at Hawks		44	94	0.468	14	43	0.326	24	29	0.828	15	34	49	33	20	4	12	3	126
2/14	Bulls at Cavalians	L	38 40	83 83	0.458 0.482	14 12	33 37	0.424 0.324	15 16	17 21	0.882 0.762	9	35 30	44 36	18 31	21 18	5	15 8	3 2	105 108
19,432 2/22	at Cavaliers Bulls	L	44	94	0.468	10	28	0.357	14	16	0.875	13	32	45	30	17	6	13	2	112
20,313	vs. Celtics	W	45 41	83 95	0.542 0.432	23 13	47 40	0.489 0.325	16 19	21 21	0.762 0.905	5 12	31	36 49	27 29	16 15	10 12	14	11 0	129 114
2/25 18,684	Bulls at Pelicans	VV	40	88	0.455	16	41	0.390	10	14	0.714	12	37	49	25	17	5	19	7	106
2/27	Bulls vs. Pistons	L	39 37	98 75	0.398 0.493	2 14	29 37	0.069 0.378	15 17	18 23	0.833 0.739	15 8	24 39	39 47	22 22	18 19	11	6 20	3 8	95 105
21,089	Bulls	W	44	110	0.400	13	37	0.378	31	38	0.739	25	49	74	29	18	6	19	8	132
21,700	vs. Cavaliers	-	45 36	104 86	0.433 0.419	22 11	54 27	0.407 0.407	11 14	19 16	0.579	5 7	34	39 44	37 25	25 21	7	12 12	11	123 97
3/1 21,249	Bulls vs. Bucks	-	37	86	0.419	15	46	0.407	24	32	0.875 0.750	11	38	49	22	18	7	7	4	113
3/4	Bulls	W	42	84	0.500	11	32	0.344	18	22	0.818	7	25 31	32	28	17	9	10	2	113
17,832 3/6	at Kings Bulls	W	41	92 90	0.446	11 17	37 39	0.297 0.436	16 12	18 15	0.889	20	32	51 39	29 29	22 13	7	18	6	109 119
18,206	at Jazz	107	44	96	0.458	15	47	0.319	14	16	0.875	14	31	45	28	14	4	10	7	117
3/7 18,064	Bulls at Warriors	W	46 44	87 97	0.529 0.454	16 11	36 42	0.444 0.262	17 23	23 28	0.739 0.821	7	33 35	40 48	29 31	22	6	14	5 2	125 122
3/9	Bulls	L	37	86	0.430	13	35	0.371	15	19	0.789	12	26	38	27	19	7	12	3	102
19,370 3/11	at Clippers Bulls	L	42 35	84 89	0.500	12 7	35 34	0.343	16 15	18 22	0.889 0.682	9	36	45 43	29 19	20	7	16 13	6	112 92
21,363	vs. Mavericks		51	93	0.548	13	41	0.317	12	15	0.800	10	39	49	33	17	10	6	6	127
3/13 17,274	Bulls at Pacers	W	48 46	92 99	0.522 0.465	10 14	28 45	0.357 0.311	26 23	32 28	0.813 0.821	7 9	41 38	48 47	22 30	21 25	6	12 9	5 6	132 129
3/14	Bulls	L	41	86	0.477	16	35	0.457	13	16	0.813	11	25	36	28	14	4	13	2	111
21,219 3/16	vs. Clippers Bulls	W	48	80 85	0.600 0.576	20 8	40 24	0.500 0.333	10 21	14 29	0.714 0.724	12	29 39	35 51	32	16 16	9	10 15	2	126 127
21,697	vs. Wizards		36	84	0.429	13	32	0.406	13	22	0.591	9	23	32	27	21	12	16	7	98
3/18 20,293	Bulls vs. Trail Blazers	W	41 40	93 88	0.441 0.455	11 8	33 28	0.333 0.286	17 19	21 25	0.810 0.760	13 13	27 30	40 43	26 21	21 24	9 7	9	5 5	110 107
3/21	Bulls	L	42	93	0.452	12	31	0.387	21	25	0.840	12	31	43	23	17	8	11	3	117
17,016 3/23	at Rockets Bulls	L	47	93 82	0.505 0.573	17 9	45 24	0.378	16 10	20	0.800	13	36	49 29	27 36	21 18	7	16	6	127 113
21,198	vs. Celtics		44	86	0.512	21	48	0.438	15	17	0.882	12	29	41	28	9	5	12	3	124
3/25 21,726	Bulls vs. Wizards	L	36 39	87 97	0.414	10 14	35 49	0.286 0.286	23 15	28 18	0.821 0.833	9 14	37 38	46 52	27 32	14 21	9 8	12 14	8 5	105 107
3/27	Bulls	W	49	98	0.500	12	27	0.444	15	18	0.833	13	41	54	28	19	7	8	5	125
22,018 3/29	vs. Pacers Bulls	L	34	85 75	0.400 0.507	13 9	42 30	0.310	18 23	23 29	0.783 0.793	12 5	28	40 44	25 24	23 18	3	13	4 6	99 108
17,894	at Nets		43	91	0.473	25	44	0.568	14	22	0.636	12	31	43	26	22	9	7	3	125
3/31	Bulls at Timberwolves	W	42 38	80 81	0.525 0.469	17 11	29 37	0.586 0.297	8 14	12 21	0.667 0.667	8 8	35 29	43 37	30 28	18 10	11 12	16 14	3 5	109 101
18,024 4/1	Bulls	L	37	94	0.394	7	28	0.250	20	24	0.833	16	35	51	17	17	8	8	2	101
21,114	vs. Hawks	W	41	82 93	0.500 0.473	19 7	40 23	0.475 0.304	12 13	18 16	0.667 0.813	8 19	37 38	45 57	29 27	21 19	4 11	15 17	5	113 108
4/5 21,599	Bulls vs. Knicks	VV	36	83	0.434	10	29	0.345	18	24	0.750	9	29	38	22	15	9	18	5 2	100
4/7	Bulls	L	38	75 90	0.507	6	20	0.300	16 18	22	0.727	8	29	37 40	20	17	7	21	5 4	98 113
19,276 4/9	at Magic Bulls	L	42	90 88	0.467 0.534	11 10	34 28	0.324 0.357	18 13	19 19	0.947 0.684	10	30 27	40 39	24	17 18	12	10	5	113 117
21,648	vs. Knicks		46	83	0.554	17	36	0.472	19	20	0.950	6	25	31	31	15	6	11	4	128
4/11 20,013	Bulls at Pistons	W	51 38	96 77	0.531 0.494	14 14	36 35	0.389 0.400	11 15	15 23	0.733 0.652	11 7	31 31	42 38	28 27	15 12	14	9 20	5 2	127 105
4/12	Bulls	W	48	98	0.490	14	35	0.400	19	28	0.679	17	39	56	28	25	9	13	6	129
20,333 4/14	at Wizards Bulls	L	45 49	86 101	0.523	18 8	43 31	0.419 0.258	19 13	29 16	0.655 0.813	15	35 29	39 44	32 25	22	15	12	5 3	127 119
19,812	at Knicks		46	91	0.505	12	32	0.375	16	21	0.762	16	37	53	27	17	7	21	6	120
	OPPONENTS	82 82	3,448 3,370	7,339 7 131	0.470	941	2,630 3,235	0.358	1,369	1,731	0.791	916 820	2,677	3,593	2,048	1,541	638 555	1,004 1,147	394 404	9,206 9,324

















							BULI	S									OPPON	ENTS				
DATE	OPPONENT	W/L	BENCH PTS	AVC	INTHE PAINT A		SECOND	AVC	FAST BREAK	AVIC	POINTS OFFTO	AVC	BENCH PTS	AVC	INTHE PAINT	AVC	SECOND	AVC	FAST BREAK		POINTS OFFTO	AVG
10/25	Oklahoma City	VV/L	34	34.0		<b>VG</b> 4.0	19	<b>AVG</b> 19.0	BREAK 8	<b>AVG</b> 8.0	22	22.0	42	<b>AVG</b> 42.0	40	40.0	CHANCE 11	11.0	BREAK 17	17.0	16	16.0
10/27	Toronto	W	32	33.0		7.0	24	21.5	14	11.0	23	22.5	34	38.0	48	44.0	10	10.5	12	14.5	16	16.0
10/28	at Detroit	L	19	28.3		3.3	10	17.7	8	10.0	17	20.7	41	39.0	58	48.7	20	13.7	11	13.3	10	14.0
10/30	at Indiana	W	29	28.5		6.0	18	17.8	10	10.0	14	19.0	30	36.8	44	47.5	15	14.0	17	14.3	21	15.8
11/1	at Dallas	<u>L</u>	36	30.0		7.6	11	16.4	14	10.8	19	19.0	44	38.2	24	42.8	24	16.0	7	12.8	9	14.4
11/3	Brooklyn at Denver	L	25 35	29.2 30.0		7.0 6.9	4 14	14.3	8 16	10.3	16 22	18.5 19.0	33 41	37.3 37.9	46 48	43.3	7 12	14.5	21 15	14.2	18 18	15.0 15.4
11/6	Utah	W	54	33.0		7.0	16	14.5	12	11.3	30	20.4	43	38.5	46	44.3	16	14.1	17	14.6	1	13.6
11/8	Phoenix	ï	34	33.1		6.9	14	14.4	17	11.9	30	21.4	25	37.0	34	43.1	14	14.3	12	14.3	11	13.3
11/12	Detroit	W	31	32.9		7.4	13	14.3	16	12.3	25	21.8	51	38.4	46	43.4	24	15.3	13	14.2	9	12.9
11/13	at Milwaukee	L	28	32.5		6.5	22	15.0	13	12.4	22	21.8	38	38.4	42	43.3	22	15.9	15	14.3	10	12.6
11/15	Orlando	L	33	32.5		6.5	11	14.7	19	12.9	14	21.2	34	38.0	44	43.3	17	16.0	14	14.3	17	13.0
11/17	Orlando	L W	8 26	30.6		5.5 4.6	3 16	13.8	<u>4</u> 20	12.2 12.8	19 17	21.0	50 23	38.9	52	44.0 42.4	14 11	15.8	10	13.5	25 13	13.9 13.9
11/20	Miami Miami	VV I	21	29.7		4.0	10	13.7	5	12.3	13	20.7	42	37.8 38.1	22 42	42.4	12	15.5 15.3	6	12.7	13	13.8
11/22	at Oklahoma City	i i	16	28.8		3.1	14	13.7	4	11.8	25	20.5	41	38.3	42	42.4	10	14.9	6	12.7	15	13.9
11/24	at Toronto	Ĺ	23	28.5		3.3	14	13.7	9	11.6	20	20.5	32	37.9	50	42.8	17	15.1	11	12.2	15	13.9
11/26	at Brooklyn	L	13	27.6		2.8	14	13.7	7	11.3	13	20.1	40	38.0	30	42.1	13	14.9	7	11.9	20	14.3
11/28	at Boston	L	35	28.0		2.7	13	13.7	13	11.4	16	19.8	29	37.5	46	42.3		15.0	16	12.2	13	14.2
11/30	Milwaukee	W	31	28.2		3.2	17	13.9	20	11.9	25	20.1	21	36.7	44	42.4	17	15.1	11	12.1	19	14.5
12/2	New Orleans Charlotte	W	41 23	28.8		3.4	16 16	14.0	14 13	12.0 12.0	18 18	20.0	29 14	36.3 35.3	56 52	43.0 43.5	10 12	14.9	16 15	12.3 12.4	15 19	14.5 14.7
12/8	at San Antonio	W W	32	28.7		3.5	20	14.0	13	12.0	14	19.9	46	35.8	52 44	43.5		14.7	15	12.4	7	14.7
12/11	at Milwaukee	L	26	28.5		3.8	21	14.6	7	11.8	8	19.2	36	35.8	50	43.8	12	14.4	13	12.5	9	14.1
12/12	Denver	Ĺ	23	28.3		3.6	13	14.5	16	12.0	10	18.8	50	36.4	44	43.8	11	14.3	9	12.4	19	14.3
12/14	at Miami	W	36	28.6		3.9	14	14.5	15	12.1	17	18.7	50	36.9	38	43.5	8	14.0	16	12.5	5	14.0
12/16	at Miami	L	22	28.4		3.6	12	14.4	15	12.2	18	18.7	52	37.4	44	43.6	10	13.9	15	12.6	24	14.3
12/18	at Philadelphia	W	29	28.4		3.6	9	14.2	13	12.3	14	18.5	23	36.9	44	43.6	15	13.9	13	12.6	13	14.3
12/20 12/21	LA Lakers	W W	37 29	28.7		3.8	12 8	14.1	15 11	12.3 12.3	23 20	18.7	33 34	36.8 36.7	54 46	43.9	10 8	13.8 13.6	21	12.9	18 8	14.4
12/23	San Antonio Cleveland	I	14	28.2		3.8	4	13.9	16	12.3	19	18.7	22	36.2	46	44.0	30	14.1	6	13.2	12	14.2
12/26	Atlanta	W	33	28.4		4.1	24	13.9	9	12.3	17	18.7	39	36.3	52	44.3		14.3	7	12.8	16	14.2
12/28	Indiana	L	23	28.2		4.6	11	13.8	7	12.2	13	18.5	40	36.4	38	44.1	12	14.3	31	13.3	20	14.4
12/30	Philadelphia	W	19	27.9		5.1	17	13.9	8	12.0	13	18.4	26	36.1	46	44.1	20	14.4	15	13.4	18	14.5
1/2	at Philadelphia	L	45	28.4		5.3	19	14.1	11	12.0	19	18.4	16	35.5	38	43.9	8	14.3	30	13.9	13	14.4
1/3	at New York Charlotte	L W	15 38	28.1		5.1 5.1	14 5	14.1	13 25	12.0 12.4	18 19	18.4	18 22	35.1 34.7	54 36	44.2	18 10	14.4	14	13.9	21 16	14.6 14.6
1/8	at Charlotte	W	40	28.6		5.6	17	13.9	4	12.4	18	18.4	32	34.7	42	43.9	14	14.2	8	13.6	8	14.5
1/10	Houston	W	20	28.4		5.2	11	13.8	16	12.3	8	18.1	35	34.6	56	44.3	9	14.1	17	13.7	20	14.6
1/12	Golden State	Ĺ	22	28.3		5.4	10	13.8	12	12.3	8	17.9	45	34.9	40	44.2	21	14.3	19	13.8	22	14.8
1/13	at San Antonio	W	42	28.6		5.4	12	13.7	14	12.3	15	17.8	59	35.5	36	44.0	9	14.1	14	13.8	10	14.7
1/15	at Cleveland	L	23	28.5		5.2	16	13.8	13	12.3	12	17.6	44	35.7	36	43.8	26	14.4	15	13.9	18	14.8
1/18	at Toronto	W	27	28.4		5.9	13	13.7	6	12.2	21	17.7	34	35.7	50	43.9	5	14.2	21	14.0	7	14.6
1/20	Memphis at Phoenix	W	56 19	29.0		6.0 6.1	17 17	13.8	18 15	12.3 12.4	15 10	17.7 17.5	35 21	35.6 35.3	34 46	43.7 43.7	9	14.0	5 6	13.8 13.6	7 22	14.4 14.6
1/25	at LA Lakers	L	32	28.9		6.3	18	14.0	19	12.4	20	17.5	31	35.2	56	44.0	4	13.7	12	13.6	26	14.8
1/28	at Portland	W W	35	29.0		6.4	6	13.8	15	12.6	17	17.5	16	34.8	40	43.9	11	13.6	4	13.4	7	14.7
1/30	Toronto	L	23	28.9		6.4	7	13.7	20	12.7	14	17.5	30	34.7	48	44.0	19	13.7	17	13.5	30	15.0
1/31	at Charlotte	W	19	28.7		6.6	13	13.7	7	12.6	12	17.3	37	34.8	46	44.0	12	13.7	14	13.5	21	15.1
2/3	Sacramento	L W	16	28.4		6.7	14	13.7	15	12.6	17	17.3	44	34.9	50	44.2	5	13.5	24	13.7	19	15.2
2/6	Minnesota at Memphis	W	20 31	28.3		6.8	16 15	13.7	28 12	12.9 12.9	22 15	17.4 17.4	18 35	34.6	40 48	44.1	11 15	13.5 13.5	13 7	13.7	15 20	15.2 15.3
2/10	at Orlando	I VV	12	28.0		6.8	20	13.8	10	12.9	31	17.4	35	34.6	48	44.2	11	13.4	3	13.4	9	15.2
2/12	at Atlanta	W	25	28.0		7.2	7	13.7	7	12.8	10	17.5	55	35.0	56	44.4	16	13.5	21	13.5	13	15.1
2/14	at Cleveland	L_	18	27.8	28 4	6.8	8	13.6	7	12.7	9	17.3	32	34.9	52	44.6	7	13.4	17	13.6	22	15.2
2/22	Boston	L	25	27.7		6.9	14	13.6	6	12.5	17	17.3	32	34.9	30	44.3	6	13.2	14	13.6	20	15.3
2/25	at New Orleans	W	19	27.6		6.9	15	13.6	17	12.6	19	17.4	27	34.8	46	44.4	14	13.2	9	13.5	20	15.4
2/27	Detroit	L W	23	27.5 27.4		6.9	18	13.7	8	12.4	25	17.5	26 34	34.6	42	44.3	10	13.2		13.5	92	15.2
3/1	Cleveland Milwaukee	J VV	20	27.3		7.0 7.0	32 14	14.0	4	12.4 12.2	13 4	17.4 17.2	32	34.6	46 40	44.3	11 11	13.2		13.4	22 12	15.4 15.3
3/4	at Sacramento	W	11	27.0		7.1	12	14.0	12	12.2	24	17.3	38	34.6	50	44.4	24	13.3		13.2	12	15.2
3/6	at Utah	W	23	26.9	48 4	7.1	8	13.9	15	12.3	14	17.3	35	34.6	54	44.5	22	13.4	4	13.1	7	15.1
3/7	at Golden State	W	20	26.8	40 4	7.0	5	13.8	8	12.2	13	17.2	58	35.0	58	44.7	23	13.6	16	13.1	22	15.2
3/9	at LA Clippers	L	15	26.6		6.8	13	13.8	13	12.2	14	17.1	34	35.0	52	44.8	18	13.7	13	13.1	17	15.3
3/11	Dallas	L \	41	26.9		6.9	23	13.9	13	12.2	10	17.0	51	35.2	60	45.1	19	13.7	14	13.1	16	15.3
3/13	at Indiana LA Clippers	W	16 35	26.7 26.8		7.0 6.9	8 17	13.8	12 5	12.2 12.1	16 15	17.0 17.0	47 36	35.4 35.4	<u>58</u> 38	45.3 45.2	11 14	13.7	10 7	13.1	15 15	15.3 15.3
3/16	Washington	W	31	26.9		7.2	16	13.9	21	12.1	22	17.0	36	35.4	46	45.2	7	13.6	14	13.0	25	15.4
3/18	Portland	W	26	26.9		7.2	18	13.9	15	12.3	19	17.1	28	35.3	56	45.3	11	13.6	21	13.1	9	15.3
3/21	at Houston	Ë	28	26.9	54 4	7.3	11	13.9	14	12.3	22	17.2	49	35.5	46	45.3	16	13.6	23	13.3	15	15.3
3/23	Boston	L	32	27.0	54 4	7.4	2	13.7	17	12.4	14	17.1	27	35.4	38	45.2	23	13.7	8	13.2	11	15.2
3/25	Washington	L	30	27.0		7.4	13	13.7	13	12.4	19	17.1	41	35.5	44	45.2		13.8	13	13.2	11	15.2
3/27	Indiana	W	29	27.0		7.6	19	13.8	9	12.3	15	17.1	36	35.5	38	45.1	13	13.8		13.2	7	15.1
3/29	at Brooklyn at Minnesota	L W	24 12	27.0 26.8		7.6 7.4	14 5	13.8	15 19	12.4 12.5	5 21	16.9 17.0	22 19	35.3 35.1	34 48	45.0 45.0		13.9 13.8	12 7	13.1	16 17	15.1 15.1
4/1	Atlanta	J VV	20	26.7		7.5	11	13.6	12	12.5	20	17.0	35	35.1	40	44.9		13.7		13.0	13	15.1
4/5	New York	W	39	26.9		7.7	16	13.7	10	12.4	18	17.1	33	35.0	50	45.0	9	13.7	15	13.1	22	15.2
4/7	at Orlando	L	20	26.8		7.6	12	13.7	11	12.4	11	17.0	43	35.1	48	45.1	21	13.8		13.1	28	15.3
4/9	New York	L	15	26.6	66 4	7.8	15	13.7	8	12.3	13	16.9	10	34.8	54	45.2	7	13.7	14	13.1	13	15.3
4/11	at Detroit	W	24	26.6		8.0	16	13.7	20	12.4	36	17.2	30	34.8	42	45.1		13.7	14	13.1	10	15.2
4/12	at Washington	W	51	26.9		8.1	11	13.7	13	12.4	20	17.2	28	34.7	50	45.2	6	13.6	25	13.2	19	15.3
4/14	at New York 2023-24 TOTALS	39-43	2,186	26.7 26.7		8.4 8.4	9 1,116	13.6 13.6	13 1,021	12.5 12.5	18 1,411	17.2	24 2,833	34.5 34.5	60 3,720	45.4 45.4		13.8 13.8	15 1,088	13.3 13.3	11 1,249	15.2 15.2
	2020-24 TOTALO	J7"4J	4,100	20.1	0,300   4	J.4	1,110	13.0	1,021	12.0	1,911	11.2	۷,000	J4.J	0,120	40.4	1,133	10.0	1,000	10.0	1,243	13.2







1-0 vs. ATL 4/17/24

	119	
TEAM TREND	TTL	LAST GAME
Bulls shoot 50.0% or better	1-0	vs. ATL 4/17/24
Opp shoots 50.0% or better	0-0	
Bulls shoot 45.0% or better	1-0	vs. ATL 4/17/24
Bulls shoot 44.0% or below	0-0	
Bulls shoot 40.0% or below	0-0	
Opp shoots 45.0% or better	1-0	vs. ATL 4/17/24
Opp shoots 40.0% or below	0-0	
Bulls w/10+ 3-pointers made	1-0	vs. ATL 4/17/24
Opp w/10+ 3-pointers made	1-0	vs. ATL 4/17/24
Bulls w/15+ 3-pointers made	0-0	
Opp w/15+ 3-pointers made	0-0	
Bulls 3FG% 40.0% or better	1-0	vs. ATL 4/17/24
Opp 3FG% 40.0% or better	0-0	
Bulls FT% 80.0 or better	1-0	vs. ATL 4/17/24
Opp FT% 80.0 or better	1-0	vs. ATL 4/17/24
Bulls FT% below 70.0	0-0	
Opp FT% below 70.0	0-0	
Bulls FTM >= Opp FTA	0-0	
Opp FTM >= Bulls FTA	1-0	vs. ATL 4/17/24
Bulls FG% >= Opp FG%	1-0	vs. ATL 4/17/24
Opp FG% >= Bulls FG%	0-0	
Bulls w/30+ FTA	0-0	
Opp w/30+ FTA	0-0	
Bulls w/20+ asts	1-0	vs. ATL 4/17/24
Opp w/20+ asts	1-0	vs. ATL 4/17/24
Bulls w/25+ asts	1-0	vs. ATL 4/17/24
Opp w/25+ asts	1-0	vs. ATL 4/17/24
Bulls w/30+ asts	0-0	
Opp w/30+ asts	1-0	vs. ATL 4/17/24
Bulls asts >= Opp asts	0-0	
Opp asts >= Bulls asts	1-0	vs. ATL 4/17/24
Bulls w/12 or fewer TOs	1-0	vs. ATL 4/17/24
Opp w/12 or fewer TOs	1-0	vs. ATL 4/17/24
Bulls w/20+ TOs	0-0	
Opp w/20+ TOs	0-0	
Bulls TO >= Opp TO	0-0	
Opp TO >= Bulls TO	1-0	vs. ATL 4/17/24
Bulls w/50+ REB	1-0	vs. ATL 4/17/24
Opp w/50+ REB	0-0	
Bulls REB >= Opp REB	1-0	vs. ATL 4/17/24
Opp REB >= Bulls REB	0-0	
Bulls w/10+ more REB than Opp	0-0	
Opp w/10+ more REB than CHI	0-0	
Bulls w/10+ stls	0-0	
Opp w/10+ stls	0-0	
2+ Bulls w/double-double	0-0	
2+ Opp w/double-double	1-0	vs. ATL 4/17/24
3+ Bulls w/double-double	0-0	
3+ Opp w/double-double	0-0	
Bulls PITP >= Opp PITP	1-0	vs. ATL 4/17/24
Opp PITP >= Bulls PITP	0-0	
Bulls 2CP >= Opp 2CP	0-0	
	1-0	vs. ATL 4/17/24
Opp 2CP >= Bulls 2CP Bulls FB Pts >= Opp FB Pts	1-0	vs. ATL 4/17/24

PLAYER TREND	TTL	LAST GAME
DeMar DeRozan w/20+ pts	1-0	vs. ATL 4/17/24
DeMar DeRozan w/15+ pts	1-0	vs. ATL 4/17/24
DeMar DeRozan w/10+ pts	1-0	vs. ATL 4/17/24
Nikola Vučević w/20+ pts	1-0	vs. ATL 4/17/24
Nikola Vučević w/15+ pts	1-0	vs. ATL 4/17/24
Nikola Vučević w/10+ pts	1-0	vs. ATL 4/17/24
Nikola Vučević w/10+ REB	1-0	vs. ATL 4/17/24
Nikola Vučević w/double-double	1-0	vs. ATL 4/17/24
Coby White w/30+ pts	1-0	vs. ATL 4/17/24
Coby White w/25+ pts	1-0	vs. ATL 4/17/24
Coby White w/20+ pts	1-0	vs. ATL 4/17/24
Coby White w/15+ pts	1-0	vs. ATL 4/17/24
Coby White w/10+ pts	1-0	vs. ATL 4/17/24
Coby White w/3+ 3FGM	1-0	vs. ATL 4/17/24

April







	<b>2023 Regular Season</b> (As of April 18, 2024)	
BY BULLS	AN INDIVIDUAL	BY OPPONENT
30 PTS, DeMar DeRozan: (CHI L, 119-120 (OT)) @ New York, 04/14/24	Scored 30+ points	40 PTS, Jalen Brunson: (CHI L, 119-120 (OT)) @ New York, 04/14/24
46 PTS, DeMar DeRozan: (CHI W, 132-129 (OT)) @ Indiana, 03/13/24	Scored 40+ points	40 PTS, Jalen Brunson: (CHI L, 119-120 (OT)) @ New York, 04/14/24
51 PTS, Zach LaVine: (CHI L, 102-118) @ Detroit, 10/28/23	Scored 50+ points	71 PTS, Donovan Mitchell: (CHI L, 134-145 (OT)) @ Cleveland, 01/02/23
20 REB/15 REB, Adama Sanogo/Torrey Craig: (CHI W, 129-127) @ Washington, 04/12/24	Had 15+ Rebounds	15 REB, Richaun Holmes: (CHI L, 105-107) vs. Washington, 03/25/24
20 REB, Adama Sanogo: (CHI W, 129-127) @ Washington, 04/12/24	Had 20+ Rebounds	21 REB, Domantas Sabonis: (CHI W, 113-109) @ Sacramento, 03/04/24
26 REB, Andre Drummond: (CHI W, 132-123 (2OT)) vs. Cleveland, 02/28/24	Had 25+ Rebounds	26 REB, DeAndre Jordan: (CHI L, 86-96) vs. LA Clippers, 03/01/15
10 OREB, Adama Sanogo: (CHI W, 129-127) @ Washington, 04/12/24	Had 10+ Offensive Rebounds	10 OREB, Domantas Sabonis: (CHI W, 113-109) @ Sacramento, 03/04/24
17 AST, Kris Dunn: (CHI L, 116-119 (OT)) vs. Indiana, 01/04/19	Had 15+ assists	15 AST, Caris LeVert: (CHI W, 132-123 (2OT)) vs. Cleveland, 02/28/24
* Never Has Happened *	Had 20+ assists	20 AST, Tyrese Haliburton: (CHI L, 104-120) vs. Indiana, 12/28/23
6 BLK, Daniel Gafford: (CHI L, 73-83) vs. Charlotte, 12/13/19	Had 5+ Blocks	5 BLK, Isaiah Hartenstein: (CHI L, 100-116) @ New York, 01/03/24
11 BLK, Joakim Noah: (CHI W, 93-82) vs. Philadelphia, 02/28/13	Had 10+ Blocks	10 BLK, Hassan Whiteside: (CHI L, 103-107) @ Portland, 11/29/19
5 STL, Alex Caruso: (CHI L, 119-120 (OT)) @ New York, 04/14/24	Had 5+ Steals	5 STL, De'Aaron Fox: (CHI L, 115-123) vs. Sacramento, 02/03/24
12 FGM/12 FGM/11 FGM, Coby White/Nikola Vučević/DeMar DeRozan: (CHI L, 119-120 (OT)) @ New York, 04/14/24	Made 10+ Field Goals	14 FGM/10 FGM, Jalen Brunson/Donte DiVincenzo: (CHI L, 119-120 (OT)) @ New York, 04/14/24
15 FGM, DeMar DeRozan: (CHI W, 132-129 (OT)) @ Indiana, 03/13/24	Made 15+ Field Goals	16 FGM, Giannis Antetokounmpo: (CHI L, 97-113) vs. Milwaukee, 03/01/24
* Never Has Happened *	Made 20+ Field Goals	22 FGM, Donovan Mitchell: (CHI L, 134-145 (OT)) @ Cleveland, 01/02/23
7 3FGM, Alex Caruso: (CHI W, 109-101) @ Minnesota, 03/31/24	Made 7+ 3-Pointers	7 3FGM, Jalen Brunson: (CHI L, 117-128) vs. New York, 04/09/24
11 3FGM, Coby White: (CHI L, 105-107) vs. Washington, 03/25/24	10+ 3-Pointer Attempts	14 3FGM, Donte DiVincenzo: (CHI L, 119-120 (OT)) @ New York, 04/14/24
15 FTM, DeMar DeRozan: (CHI W, 132-129 (OT)) @ Indiana, 03/13/24	Made 15+ Free Throws	17 FTM, Shai Gilgeous-Alexander: (CHI L, 102-116) @ Oklahoma City, 11/22/23
20 FTM, DeMar DeRozan: (CHI L, 119-123) @ Boston, 11/04/22	Made 20+ Free Throws	20 FTM, Donovan Mitchell: (CHI L, 134-145 (OT)) @ Cleveland, 01/02/23
7 TO/5 TO, DeMar DeRozan/Ayo Dosunmu: (CHI L, 98-113) @ Orlando, 04/07/24	5+ Turnovers	6 TO, OG Anunoby: (CHI L, 119-120 (OT)) @ New York, 04/14/24
10 FD, DeMar DeRozan: (CHI L, 105-107) vs. Washington, 03/25/24	10+ Fouls Drawn	10 FD, Jalen Brunson: (CHI W, 108-100) vs. New York, 04/05/24
12 FGM/12 FGM/11 FGM, Coby White/Nikola Vučević/DeMar DeRozan: (CHI L, 119-120 (OT)) @ New York, 04/14/24	Two Players with 10+ Field Goals Made	14 FGM/10 FGM, Jalen Brunson/Donte DiVincenzo: (CHI L, 119-120 (OT)) @ New York, 04/14/24
5 3FGM/5 3FGM, Coby White/Torrey Craig: (CHI W, 121-112) @ San Antonio, 12/08/23	Two Players with 5+ 3-Pointers Made	7 3FGM/7 3FGM/5 3FGM, Dennis Schroder/Mikal Bridges/Cam Thomas: (CHI L, 108-125) @ Brooklyn, 03/29/24
19 PTS, 18 REB, 10 AST, Nikola Vučević: (CHI W, 126-112) @ Philadelphia, 01/06/23	Had a triple-double	27 PTS, 12 REB, 14 AST, Luka Dončić: (CHI L, 92-127) vs. Dallas, 03/11/24
22 PTS, 20 REB, Adama Sanogo: (CHI W, 129-127) @ Washington, 04/12/24	Had a 20/20 game	21 PTS, 20 REB, Victor Wembanyama: (CHI W, 121-112) @ San Antonio, 12/08/23







## SEERED

2nd period, Onuralp Bitim: (CHI W, 129-127) @ Washington, 04/12/24	Had a four-point play	1st period, Donovan Mitchell: (CHI L, 105-108) @ Cleveland, 02/14/24
129 PTS, (CHI W, 129-127) @ Washington, 04/12/24	A TEAM Scored 120+ points	120 PTS, (CHI L, 119-120 (OT)) @ New York, 04/14/24
132 PTS, (CHI W, 132-129 (OT)) @ Indiana, 03/13/24	Scored 130+ points	141 PTS, (CHI L, 132-141) @ LA Lakers, 01/25/24
144 PTS, (CHI W, 144-115) vs. Dallas, 12/10/22	Scored 140+ points	141 PTS, (CHI L, 132-141) @ LA Lakers, 01/25/24
168 PTS, (CHI W, 168-161 (4OT)) @ Atlanta, 03/01/19	Scored 150+ points	150 PTS, (CHI L, 126-150) @ Minnesota, 12/18/22
.608 (45-74), (CHI L, 122-125) vs. Indiana, 03/05/23	Shot .600+ from the field	.600 (48-80), (CHI L, 111-126) vs. LA Clippers, 03/14/24
22 PTS, (CHI W, 127-105) @ Detroit, 04/11/24	Won by 20+ points	35 PTS, (CHI L, 92-127) vs. Dallas, 03/11/24
30 PTS, (CHI W, 121-91) @ Charlotte, 03/31/23	Won by 30+ points	35 PTS, (CHI L, 92-127) vs. Dallas, 03/11/24
44 PTS, (CHI W, 131-87) vs. Brooklyn, 02/24/23	Won by 40+ points	42 PTS, (CHI L, 96-138) vs. Golden State, 01/14/22
* Never Has Happened *	Won by 50+ points	56 PTS, (CHI L, 77-133) vs. Boston, 12/08/18
64 REB, (CHI W, 129-127) @ Washington, 04/12/24	Had 60+ rebounds	60 REB, (CHI L, 105-107) vs. Washington, 03/25/24
36 AST, (CHI L, 113-124) vs. Boston, 03/23/24	Had 35+ assists	37 AST, (CHI W, 132-123 (2OT)) vs. Cleveland, 02/28/24
16 BLK, (CHI W, 129-123 (OT)) vs. Minnesota, 02/06/24	Had 15+ blocks	15 BLK, (CHI L, 96-104) vs. Milwaukee, 01/09/13
15 STL, (CHI L, 119-120 (OT)) @ New York, 04/14/24	Had 15+ steals	15 STL, (CHI L, 103-108) vs. LA Clippers, 01/31/23
42 AST, (CHI W, 151-135) @ Milwaukee, 04/14/08	Had 40+ assists	41 AST, (CHI L, 112-124) @ LA Clippers, 03/27/23
51 FGM, (CHI W, 127-105) @ Detroit, 04/11/24	Made 50+ field goals	51 FGM, (CHI L, 92-127) vs. Dallas, 03/11/24
20 3FGM, (CHI W, 126-112) @ Philadelphia, 01/06/23	Made 20+ 3-pointers	25 3FGM, (CHI L, 108-125) @ Brooklyn, 03/29/24
38 FTM, (CHI L, 111-117) vs. Brooklyn, 11/16/19	Made 35+ free throws	35 FTM, (CHI L, 107-110) @ Brooklyn, 03/08/20
1st OT, (CHI W, 132-129 (OT)) @ Indiana, 03/13/24	Overtime Win	1st OT, (CHI L, 108-114 (OT)) @ Orlando, 02/10/24
2nd OT, (CHI W, 132-123 (2OT)) vs. Cleveland, 02/28/24	Double-Overtime Win	2nd OT, (CHI L, 128-132 (2OT)) @ New Orleans, 01/22/18
3rd OT, (CHI W, 168-161 (4OT)) @ Atlanta, 03/01/19	Triple-Overtime Win	4th OT, (CHI L, 144-147 (4OT)) vs. Detroit, 12/18/15
4th OT, (CHI W, 168-161 (4OT)) @ Atlanta, 03/01/19	Quadruple-Overtime Win	4th OT, (CHI L, 144-147 (4OT)) vs. Detroit, 12/18/15
	THE BULLS (SINGLE-SEASON)	
2/9/2022 — 2/24/2022 (6)	Won 5 straight	
3/30/2011 — 4/21/2011 (12)	Won 10 straight	
2/11/2022 — 2/24/2022 (5)	Won 5 straight at home	
1/20/2011 — 3/25/2011 (14)	Won 10 straight at home	
11/14/1997 — 1/21/1998 (17)	Won 15 straight at home	
3/1/2023 — 3/26/2023 (6)	Won 5 straight on road	
1/26/1993 — 11/21/1996 (10)	Won 10 straight on road	
* Never Has Happened *	Won 15 straight on road	-
11/20/2023 — 11/28/2023 (5)	Lost 5 straight	
12/30/2018 — 1/19/2019 (10)	Lost 10 straight	-
4/2/2022 — 10/4/2022 (7)	Lost 5 straight at home	
11/1/2023 — 11/28/2023 (7)	Lost 5 straight on road	-



