

DALLAS MAVERICKS (2-1)

VS. OKLAHOMA CITY THUNDER (1-2)

Game 4 · Monday, May 13, 2024 · 8:30 p.m. CT · American Airlines Center (Dallas, TX) · TNT · 97.1 The Eagle · Zona MX 99.1 FM

THE 2023-24 DALLAS MAVERICKS MEDIA GUIDE IS AVAILABLE ONLINE AT HTTPS://MAVS.COM/MEDIAGUIDE • FOLLOW @MAVSPR ON X FOR STATS AND INFO

GAME NOTES PRESENTED BY

ZUZJ- ATE	-24 REG. SEA	SCORE		RECORD
0/25	@ Spurs	126-119	w	1-0
0/27	vs. Nets	125-120	w	2-0
0/30	@ Grizzlies	125-110	W	3-0
1/1	vs. Bulls	114-105	W	4-0 4-1
1/3	@ Nuggets	114-125	L W	4-1 5-1
1/5 1/6	vs. Hornets @ Magic	124-118 117-102	w	6-1
1/8	ws. Raptors	116-127	v.	6-2
1/10	vs. Clippers	144-126	w	7-2
1/12	@ Pelicans	136-124	w	8-2
1/14	@ Pelicans	110-131	L	8-3
1/15	@ Wizards	130-117	W	9-3
1/18	@ Bucks	125-132	L	9-4
1/19	vs. Kings	113-129 104-101	L W	9-5 10-5
1/25	@ Lakers @ Clippers	88-107	w	10-5
1/28	vs. Rockets	121-115	w	11-6
2/1	vs. Grizzlies	94-108	ï	11-7
2/2	vs. Thunder	120-126	Ĺ	11-8
2/6	vs. Jazz	147-97	w	12-8
2/8	@ Trail Blazers	125-112	W	13-8
2/11	@ Grizzlies	120-113	w	14-8
2/12	vs. Lakers	127-125	w	15-8 15-9
2/14	vs. Timberwolves @ Trail Blazers	101-119 131-120	W	16-9
2/16 2/18	@ Irail Blazers @ Nuggets	131-120 104-130	W L	16-10
2/20	ws. Clippers	111-120	į.	16-11
2/22	@ Rockets	96-122	Ĺ	16-12
2/23	vs. Spurs	144-119	w	17-12
2/25	@ Suns	128-114	W	18-12
2/27	vs. Cavaliers	110-113	L	18-13
2/28	@ Timberwolves	110-118	L	18-14
2/30 /1	@ Warriors	132-122	w	19-14 19-15
/1 /3	@ Jazz vs. Trail Blazers	90-127 126-97	L W	19-15 20-15
13 15	vs. Trail Blazers	139-103	w	21-15
17	vs. Timberwolves	115-108	w	22-15
/9	vs. Grizzlies	103-120	L	22-16
/11	vs. Knicks	128-124	w	23-16
/13	vs. Pelicans	108-118	L	23-17
/15	vs. Pelicans	125-120	w	24-17
/17 /22	@ Lakers vs. Celtics	110-127 110-119	L	24-18 24-19
/22 /24	vs. Celtics vs. Suns	110-119 109-132	L L	24-19
/24 /26	vs. Suns @ Hawks	109-132	w	25-20
1 26 127	vs. Kings	148-143	w	25-20
/29	vs. Magic	131-129	w	26-21
/31	@ Timberwolves	87-121	L	26-22
/3	vs. Bucks	117-129	L	26-23
/5	@ 76ers	118-102	w	27-23
/6	@ Nets	119-107	W	28-23
//8	@ Knicks vs. Thunder	122-108 146-111	W	29-23 30-23
/10 /12	vs. Thunder vs. Wizards	146-111 112-104	w	31-23
/12 /14	vs. Wizards vs. Spurs	112-104	w	32-23
/22	vs. Suns	123-113	w	33-23
/25	@ Pacers	111-133	ï	33-24
27	@ Cavaliers	119-121	L	33-25
28	@ Raptors	136-125	W	34-25
/1	@ Celtics	110-138	L_	34-26
/3	vs. 76ers	116-120	L	34-27 34-28
/5 /7	vs. Pacers vs. Heat	120-137 114-108	L W	34-28 35-28
// /9	@ Pistons	142-124	w	36-28
/11	@ Bulls	127-92	w	37-28
/13	vs. Warriors	109-99	w	38-28
/14	@ Thunder	119-126	L	38-29
/17	vs. Nuggets	107-105	W	39-29
/19	@ Spurs	113-107	W	40-29
/21 /25	vs. Jazz	113-97 115-105	w	41-29 42-29
/25 /26	@ Jazz @ Kings	115-105 132-96	w	42-29 43-29
126	@ Kings	107-103	w	43-29
129 131	@ Rings @ Rockets	107-103	w	45-29
/2	@ Warriors	100-104	ï	45-30
/4	vs. Hawks	109-95	w	46-30
/5	vs. Warriors	108-106	w	47-30
/7	vs. Rockets	147-136*	W	48-30
/9	@ Hornets	130-104	W	49-30
/10	@ Heat	111-92	W	50-30
/12	vs. Pistons	89-107		50-31

All Times Dallas Time (CT)

2023-24 REG. SEASON RECORD BY MONTH Oct: (3-0); Nov: (8-6); Dec: (8-8); Jan: (7-8); Feb: (8-3); Mar. (11-4); Apr. (5-3)

PROBABLE START

PLAYER / 2023-24 REGULAR SEASON AVERAGES

NOTES

#55 Derrick Jones Jr. F • 6-6 • 210 • UNLV/USA • 8th Season									
GP/GS	PPG	RPG	APG	SPG	BPG	MPG			
76/66	8.6	3.3	1.0	0.7	0.7	23.5			
#25 P.J.	Washir	igton Ji	·.						
F • 6-	7 • 230 •	Kentucky	//USA • 5	th Seaso	n				
GP/GS	PPG	RPG	APG	SPG	BPG	MPG			
73/45	12.9	5.6	1.9	1.0	0.8	30.4			

Daniel Gafford

C • 6-10 • 234 • Arkansas/USA • 5th Season
 PPG
 RPG
 APG
 SPG
 BPG
 MPG

 11.0
 7.6
 1.6
 0.9
 2.1
 24.5

Kyrie Irving

G • 6-2 • 191 • Duke/USA • 13th Season

 PPG
 RPG
 APG
 SPG
 BPG
 MPG

 25.6
 5.0
 5.2
 1.3
 0.5
 35.0
 GP/GS

Luka Dončić

G • 6-7 • 230 • Real Madrid/Slovenia • 6th Season

ı	GP/GS	PPG	RPG	APG	SPG	BPG	MPG
	70/70	33.9	9.2	9.8	1.4	0.5	37.5

GAME 3 STATS: 3 points (1-10 FG, 0-3 3FG, 1-1 FT), 4 rebounds, 1 assist and 3 steals vs. OKC (5/11)/24). NOTES: Jones Jr. recorded the most 20-point games in his career in a season (6) and 10-point games in a season (27). He recorded his first double-double this season (11/10/23) after a 11-10 vs. LAC and notched his second with a 12-10 effort (1/7/24).

and notched his second with a 12-10 effort (17/124).

GAME 3 STATS: 27 points (11-23 FG, 5-12 3FG), 6 rebounds and 2 assists vs. OKC (5/11/24). NOTES: Washington Jr. notched a playoff careerhigh 29 points, becoming just the sixth player in Mavs history to notch at least seven 3-pointers in a playoff game...became the second player in Mavs history to record a game with at least 30 points, five steals and two blocks (4/5/24)(Mark Aguirre vs. DEN, 12/5/87).

GAME 3 STATS: 8 points (4-5 FG, 0-2 FT), 5 rebounds, 3 assists and 1 block vs. OKC (5/11/24). NOTES: Gafford set the longest streak of made field goals in the play-by-play era with 33 after going 5-of-5 vs. GSW (3/13/24), the second-longest streak in NBA history...recorded the franchise record for most field goal makes in a game without a miss (12 FGs, at CHA, 4/9/24).

field goal makes in a game without a miss (12 FGs, at CHA, 4/9/24).

GAME 3 STATS: 22 points (10-17 FG, 2-6 3FG), 5 rebounds, 7 assists, 1 steal and 1 block vs. OKC (5/11/24). MOTES: Irving's 48 points vs. HOU (4/7/24) is his Maverick career-high...became the second player in Mavericks history to record at least 40 points and 10 assists in a game (Luka Dončić) (1/11/24). became the fifth player in Mavericks playoff history to record 40-5-5 in a postseason game after 40-7-5 vs. LAC (4/28/24).

GAME 3 STATS: 22 points (7-17 FG, 1-4 3FG, 7-10 FT), 15 rebounds, 5 assists and 2 steals vs. OKC (5/11/24). NOTES: Dončić notched 73 points at ATL (1/26/24) to set a new career-high and franchise-record for single-game scoring...set the single-season franchise record for most 3-pointers in a game (258, now 262) after his first 3 at GSW (4/2/24)...passed Mark Aguirre for most points in a single season in franchise history with 2,332 points after facing CHA (4/9/24)...became the first player in NBA history to average 33.0 points, 9.0 rebounds and 9.0 assists in a season...fied Oscar Robertson (4) for the most rebounds and 9.0 assists in a season...tied Oscar Robertson (4) for the most 35-point, 10-assist games against any one franchise in NBA postseason history after Game 6

FOLLOW THE MAVS ... OFFICIAL WEBSITE: MAVS.COM | TWITTER: @DALLASMAVS | FACEBOOK: FACEBOOK.COM/DALLASMAVS

2023-24 REGULAR SE	ASON MAVERICKS I	RECORDS			UPCOMING GAMES			
	RECORD	HOME	ROAD	OT	DATE	OPPONENT	TIME (CT)	TV
OVERALL	50-32	25-16	25-16	1-0	Wed, May. 15	at OKC	8:30 pm	
WESTERN	31-21	17-9	14-12	1-0	Sat, May. 18	vs. OKC	7:30 pm	
EASTERN	19-11	8-7	11-4		Mon, May. 20	at OKC	7:30 pm	-
SOUTHWEST	11-5	5-3	6-2	1-0				
STREAKS OVERALL:	LOST 2 HOME	LOST 1	ROAD:	LOST 1				

MAVERICKS BROADCAST INFORMATION: Bally Sports Southwest will televise 72 and WFAA will televise 10 of the Mavericks' regular-season games with Mark Followill, Derek Harper, Devin Harris, and Jeff "Skin" Wade calling the action. UniMás (Ch. 49) will broadcast 10 of the Mavericks' regular-season games with Victor Villalba and Pedro Silva calling. All Mavericks games will be broadcast on 97.1 The Freak (KEGL) with Chuck Cooperstein and Brad Davis on the call. Games can also be heard in Spanish on Zona MX 99.1 FM (KFZO) with Victor Villalba or Alex Villareal providing the play-by-play.

INJURY REPORT/PLAYER STATUS:

Please refer to the official NBA Injury Report Portal here: NBA Injury Report: 2023-24 Season | NBA Official

Luka Doncić (LOO-kuh DON-chitch); Danté Exum (DAHN-tay X-umm); Maxi Kleber (CLEE-bah); Markieff Morris (mar-KEEF); Olivier-Maxence Prosper (oh-LIV-ee-ay MAX-ahnce

3/31: Recalled Olivier-Maxence Prosper from the Texas Legends ... 3/22: Assigned Olivier-Maxence Prosper to the Texas Legends ... 3/18: Assigned Olivier-Maxence Prosper from the Texas Legends ... 3/18: Assigned Olivier-Maxence Prosper to the Texas Legends ... 3/16: Recalled F Olivier-Maxence Prosper from the Texas Legends ... 3/4: Signed F Alex Fudge to a Two-Way contract, Assigned Olivier-Maxence Prosper to the Texas Legends ... 3/3: Signed G AJ Lawson to a multi-year contract; Recalled F Olivier-Maxence Prosper from the Texas Legends ... 2/22: Recalled F Olivier-Maxence Prosper from the Texas Legends ... 2/23: Assigned Olivier-Maxence Prosper to the Texas Legends ... 2/23: Assigned Olivier-Maxence Prosper to the Texas Legends ... 2/28: Assigned Olivier-Maxence Prosper to the Texas Legends ... 2/28: Assigned Olivier-Maxence Prosper to the Texas Legends ... 2/28: Assigned Olivier-Maxence Prosper to the Texas Legends ... 2/8: Acquired F Prosper to the Lexas Legends ... 242: Recalled F Olivier-Maxence Prosper from the 1exas Legends ... 242: Assigned Olivier-Maxence Prosper to the 1exas Legends ... 248: Acquired P P.J. Washington and two second-round picks from CHA in exchange for F Grant Williams, G Seth Von protected 2027 first-round pick acquired C Daniel Gafford from WAS and sent C Richaun Holmes and a 2024 first-round pick via OKC to WAS, Acquired a 2024 first-round pick via OKC in exchange for a 2028 first-round pick swap from DAL to OKC ... 244: Recalled F Olivier-Maxence Prosper from the Texas Legends ... 271: Assigned Olivier-Maxence Prosper to the Texas Legends ... 172: Recalled F Olivier-Maxence Prosper from the Texas Legends ... 174: Recalled F Olivier-Maxence Prosper to the Texas Legends ... 174: Recalled F Olivier-Maxence Prosper from the Texas Legends ... 175: Recalled F Olivier-Maxence Prosper from the Texas Legends ... 175: Recalled F Olivier-Maxence Prosper from the Texas Legends ... 175: Recalled F Olivier-Maxence Prosper from the Texas Legends ... 176: Recalled F Olivier-Maxence Prosper from the Texas Legends ... 176: Recalled F Olivier-Maxence Prosper from the Texas Legends ... 176: Recalled F Olivier-Maxence Prosper from the Texas Legends ... 176: Recalled F Olivier-Maxence Prosper from the Texas Legends ... 176: Recalled F Olivier-Maxence Prosper from the Texas Legends ... 176: Recalled F Olivier-Maxence Prosper from the Texas Legends ... 176: Recalled F Olivier-Maxence Prosper from the Texas Legends ... 176: Recalled F Olivier-Maxence Prosper from the Texas Legends ... 176: Recalled F Olivier-Maxence Prosper from the Texas Legends ... 176: Recalled F Olivier-Maxence Prosper from the Texas Legends ... 176: Recalled F Olivier-Maxence Prosper from the Texas Legends ... 176: Recalled F Olivier-Maxence Prosper from the Texas Legends ... 176: Recalled F Olivier-Maxence Prosper from the Texas Legends ... 176: Recalled F Olivier-Maxence Prosper from the Texas Legends ... 176: Recalled F Olivier-Maxence Prosper from the Texas Lege Texas Legends ... 1/4: Assigned F Olivier-Maxence Prosper to the Texas Legends ... 1/2: Signed G Brandon Williams to a Two-Way contract ... 1272: Waived G Dexter Dennis ... 11/12: Signed G Brandon Williams to a Two-Way contract ... 1272: Waived G Dexter Dennis ... 11/11: Recalled F Olivier-Maxence Prosper from the Texas Legends ... 11/11: Assigned F Olivier-Maxence Prosper from the Texas Legends ... 11/11: Assigned F Olivier-Maxence Prosper from the Texas Legends ... 11/11: Assigned F Olivier-Maxence Prosper from the Texas Legends ... 11/11: Assigned F Olivier-Maxence Prosper from the Texas Legends ... 11/11: Assigned F Olivier-Maxence Prosper from the Texas Legends ... 10/12: Signed G Dexter Dennis ... 11/11: Assigned F Olivier-Maxence Prosper from the Texas Legends ... 10/12: Signed G Dexter Dennis ... 11/11: Assigned F Olivier-Maxence Prosper from the Texas Legends ... 10/12: Signed G Dexter Dennis ... 11/11: Assigned F Olivier-Maxence Prosper from the Texas Legends ... 10/12: Signed G Dexter Dennis ... 11/11: Assigned F Olivier-Maxence Prosper from the Texas Legends ... 11/11: Assigned F Olivier-Maxence Prosper from the Texas Legends ... 11/11: Assigned F Olivier-Maxence Prosper from the Texas Legends ... 11/11: Assigned F Olivier-Maxence Prosper from the Texas Legends ... 11/11: Assigned F Olivier-Maxence Prosper from the Texas Legends ... 11/11: Assigned F Olivier-Maxence Prosper from the Texas Legends ... 11/11: Assigned F Olivier-Maxence Prosper from the Texas Legends ... 11/11: Assigned F Olivier-Maxence Prosper from the Texas Legends ... 11/11: Assigned F Olivier-Maxence Prosper from the Texas Legends ... 11/11: Assigned F Olivier-Maxence Prosper from the Texas Legends ... 11/11: Assigned F Olivier-Maxence Prosper from the Texas Legends ... 11/11: Assigned F Olivier-Maxence Prosper from the Texas Legends ... 11/11: Assigned F Olivier-Maxence Prosper from the Texas Legends ... 11/11: Assigned F Olivier-Maxence Prosper from the Texas Legends ... 11/11: Assigned F Olivier-Maxence Prosper from the Texas L Markieff Mornis. 3/18: Signed F Derrick Jones Jr. ... 3/14's Signed F Greg Brown III, G Jordan Walker, and G/F Joe Welskamp ... 7/14's Signed G Seth Curry, G Dante Exum, and G Mike Miles Jr. ... 7/12: Acquired F Grant Williams from BOS as part of a three-team sign-and-trade deal that sent second-round picks in 2025 and 2028 from San Antonio to Dallas, Reggie Bullock, and a 2030 first-round pick swap from Dallas to San Antonio, a 2030 second-round pick, and a 2025 second-round pick swap from Dallas to San Antonio, a 2030 second-round pick, and a 2025 second-round pick swap from Dallas to San Antonio, a 2030 second-round pick, and a 2025 second-round pick swap from Dallas to Boston, and a 2024 second-round pick from San Antonio to Boston ... 7/8': Re-signed C Dwight Powell ... 777: Signed G Kyrie Irving ... 76'. Acquired the draft rights to the 12th overall pick in the 2023 NBA Draft, Dereck Lively II, from OKC in exchange for the draft rights to the 12th overall pick in the 2023 NBA Draft, Olivier-Maverope Prosper, and Richaut Holmes from SAC in exchange for seast-conciderations. Olivier-Maxence Prosper, and Richaun Holmes from SAC in exchange for cash considerations

QUICK HITS

- GAME 4: The No. 5 seed Mavericks (50-32) are facing the No. 1 seed Thunder (57-25) in their second round playoff series. Dallas leads the series, 2-1, after Oklahoma City recorded a 17-95 win at Paycom Center in Game 1 (57724), Dallas recorded a 119-110 win in Oklahoma (59/24) and Dallas recorded a 105-101 win in Dallas (5/11/24). The Mavericks' starting backcourt of Luka Doncić (22 points, 15 rebounds, 5 assists and 2 steals) and Kyrie Irving (22 points, 5 rebounds, 7 assists, 1 steal and 1 block) combined for 44 points, 20 rebounds, 12 assists, 3 steals and 1 block) combined for 44 points, 20 rebounds, 12 assists, 3 steals and 1 block) combined for 44 points, 20 rebounds, 12 assists, 3 steals and 1 block) combined for 44 points, 20 rebounds, 12 assists, 3 steals and 1 block) combined for 44 points, 20 rebounds, 12 assists, 3 steals and 1 block) combined for 44 points, 20 rebounds, 12 assists, 3 steals and 1 block) combined for 44 points, 20 rebounds, 12 assists, 3 steals and 1 block to Tollais in the Game 3 win. The Mavericks and Thunder are squaring off in the postseason for the sixth time ever and the first since facing each other in 2016. The Thunder won the 2023-24 season series, 3-1, though Luka Dončić missed the last two meetings with the Thunder in 2023-24 due to left hamstring and ankle soreness (3/14/24).
- FIRST ROUND RECAP: In the first round, the Mavericks defeated the Clippers 4-2 after Los Angeles recorded a 109-97 win at Crypto.com Arena in Game 1 (4/21/24), Dallas recorded a 96-93 win in Los Angeles in Game 2 (4/23/24), Dallas recorded a 101-90 win in Dallas (4/26/24), Los Angeles recorded a 116-111 win in Dallas (4/28/24), Dallas recorded a 123-93 win in Los Angeles (5/1/24) and Dallas recorded a 114-101 win to clinch the series in Dallas (5/3/24).





	DI AVED					PRIOR TO MRAILIONE COUNTRY		THUTTED
NO.	PLAYER	POS.	HT.	WT.	BIRTHDATE	PRIOR TO NBA/HOME COUNTRY	NBA EXP.	TWITTER
13	Greg Brown III*	F	6-8	217	9/1/01	Texas/USA	2	
77	Luka Dončić	G	6-7	230	2/28/99	Real Madrid/Slovenia	5	@luka7doncic
0	Danté Exum	G	6-5	214	7/13/95	Australian Institute of Sport/Australia	6	
3	Alex Fudge*	F	6-8	200	5/6/03	Florida/USA	R	
21	Daniel Gafford	С	6-10	234	10/1/98	Arkansas/USA	4	
8	Josh Green	G/F	6-6	210	11/16/00	Arizona/Australia	3	@JoshBGreen
10	Tim Hardaway Jr.	G	6-5	205	3/16/92	Michigan/USA	10	@T_HardJR
1	Jaden Hardy	G	6-4	198	7/5/02	NBA G League Ignite/USA	1	@JadenHardy1
11	Kyrie Irving	G	6-2	191	3/23/92	Duke/USA	12	@Kyrielrving
55	Derrick Jones Jr.	F	6-6	210	2/15/97	UNLV/USA	7	
42	Maxi Kleber	F/C	6-10	240	1/29/92	Bayern Munich/Germany	6	@MaxiKleber
9	AJ Lawson	G	6-6	185	7/15/00	South Carolina/Canada	1	@ItsAJLawson
2	Dereck Lively II	С	7-1	234	2/12/04	Duke/USA	R	
88	Markieff Morris	F/C	6-9	245	9/2/89	Kansas/USA	12	@Keefmorris
7	Dwight Powell	С	6-10	240	7/20/91	Stanford/Canada	9	@DwightPowell33
18	Olivier-Maxence Prosper	F	6-8	215	7/3/02	Marquette/Canada	R	
25	P.J. Washington Jr.	F	6-7	230	8/23/98	Kentucky/USA	4	
00	Brandon Williams*	G	6-1	190	11/22/99	Arizona/USA	1	

^{*}Player under two-way contract.

STAFF

Head Coach: Jason Kidd (California)

Assistant Coaches: Sean Sweeney (St. Thomas), Jared Dudley (Boston College), Alex Jensen (Utah), Eric Hughes (Cal State East Bay), Darrell Armstrong (Fayetteville State), Josh Broghamer (Northern Iowa), Marko Milić (Slovenia), God Shammgod (Providence), Keith Veney (Marshall)

Athletic Performance Director: Jeremy Holsopple (Kentucky)
Head Athletic Trainer: Dionne Calhoun (San Diego State)
Assistant Athletic Trainer: Heather Mau (Adelphi)

PRONUNCIATION GUIDE

Luka Dončić (LOO-kuh DON-chitch); Danté Exum (DAHN-tay X-umm); Maxi Kleber (CLEE-bah); Markieff Morris (mar-KEEF); Olivier-Maxence Prosper (oh-LIV-ee-ay MAX-ahnce)

HOW THE MAVERICKS WERE BUILT

FREE AGENTS

2024 - Alex Fudge (Signed to a Two-Way contract 3/4/24)

2023 - Greg Brown III (Signed to a Two-Way contract by Dallas 10/21/23)

- Danté Exum (Signed by Dallas 7/14/23)
- Josh Green (Signed contract extension 10/23/23)
- Kyrie Irving (Signed by Dallas 7/7/23)
- Derrick Jones Jr. (Signed by Dallas 8/18/23)
- Markieff Morris (Signed by Dallas 9/16/23)
- Dwight Powell (Re-signed by Dallas 7/9/23)
- Brandon Williams (Signed to a Two-Way contract 12/28/23)
- 2022 Maxi Kleber (Signed contract extension 9/8/22)
 - AJ Lawson (Signed to a Two-Way contract by Dallas 12/26/22)
- 2021 Tim Hardaway Jr. (Signed by Dallas 8/9/21)
- 2018 Luka Dončić (Signed contract extension 8/10/21)

OBTAINED VIA TRADE

- 2024 Daniel Gafford (Acquired from WAS in trade that sent C Richaun Holmes and a 2024 first-round pick via OKC to WAS, Acquired a 2024 first-round pick via OKC in exchange for a 2028 first-round pick swap from DAL to OKC 2/8/24)
 - P.J. Washington Jr. (Acquired alongside two second-round picks from CHA in exchange for F Grant Williams, G Seth Curry and a top-two protected 2027 first-round pick 2/8/24)
- 2023 Dereck Lively II (Draft rights from Oklahoma City in exchange in exchange for the draft rights to the 10th overall pick Cason Wallace and Davis Bertans 7/6/23)
 - Olivier-Maxence Prosper (Draft rights from Sacramento along with Richaun Holmes in exchange for cash considerations 7/6/23)
- 2022 Jaden Hardy (Selected by Sacramento in the 2nd round 37th overall pick of the 2022 NBA Draft draft rights traded to Dallas)

NUMERICAL ROSTER

- 00 Brandon Williams
- 1 Jaden Hardy
- 3 Alex Fudge
- 8 Josh Green
- 10 Tim Hardaway Jr.
- 13 Greg Brown III
- 21 Daniel Gafford
- 42 Maxi Kleber
- 77 Luka Dončić

- 0 Danté Exum
- 2 Dereck Lively II
- 7 Dwight Powell
- 9 AJ Lawson
- 11 Kyrie Irving
- 18 Olivier-Maxence Prosper
- 25 P.J. Washington Jr.
- 55 Derrick Jones Jr.
- 88 Markieff Morris

2023-24 POSTSEASON	PPG	OPP. PPG	FG%	3FG%	FT%	RPG	APG	SPG	TO	BPG
Thunder	107.0	96.7	.474	.384	.776	43.7	24.0	7.43	12.4	6.57
Mavericks	106.8	103.3	.453	.354	.710	42.8	21.9	7.00	12.1	6.00



2023-24 POS	TSEASON VS. THUNDER		2023-24 REG	ULAR SEASON VS. THU	NDER	SERIES	SERIES HISTORY VS. THUNDER					
DATE	SITE	TIME/RESULT	DATE	SITE	RESULT		ALL-TIME	STREAKS	LAST WIN	LAST LOSS		
5/7/24	Oklahoma City	L, 95-117	12/2/23	Dallas	L, 120-126	Overall	84-90	Lose 2	5/11/24	5/7/24		
5/9/24	Oklahoma City	W, 119-110	2/10/24	Dallas	W, 146-111	Home	48-37	Win 1	5/11/24	4/23/16		
5/11/24	Dallas	W, 105-101	3/14/24	Oklahoma City	L, 119-126	Road	36-53	Lose 3	5/9/24	5/7/24		
5/13/24	Dallas	8:30 pm	4/14/24	Oklahoma City	L, 86-135							
5/15/24	Oklahoma City	8:30 pm										
5/18/24	Dallas	7:30 pm										
5/20/24	Oklahoma City	7:30 pm										

SERIES NOTES: The No. 5 seed Mavericks (50-32) are facing the No. 1 seed Thunder (57-25) in their second round playoff series...Dallas leads the series, 2-1, after Oklahoma City recorded a 117-95 win at Paycom Center in Game 1 (5/7/24). Dallas recorded a 119-110 win in Oklahoma (5/9/24) and Dallas recorded a 105-101 win in Dallas (5/11/24)...The Mavericks' starting backcourt of Luka Doncić (22 points, 15 rebounds, 5 assists and 2 steals) and Kyrie Irving (22 points, 5 rebounds, 7 assists, 1 steal and 1 block) combined for 44 points, 20 rebounds, 12 assists, 3 steals and 1 block for Dallas in the Game 3 win...The Mavericks and Thunder are squaring off in the postseason for the sixth time ever and the first since facing each other in 2016...In 1984, Dallas and the then-Seattle Supersonics met in the first round as the No. 4 and No. 5 seeds, respectively, with the Mavericks winning the series 3-2 in five games...In 1987, Dallas and Seattle met in the first round as the No. 2 and No. 7 seeds, respectively, with the Supersonics winning the series 3-1 in four games...In 2011, Dallas and Oklahoma City met in the third round as the No. 3 and No. 4 seeds, respectively, with the Mavericks winning the series 4-1 in five games en route to earning their second NBA Finals trip and their first championship...The following year in 2012, the second-seeded Thunder defeated the seventh-seeded Mavericks 4-0 in the first round...In 2016, Oklahoma City and Dallas met in the first round as the No. 3 and No. 6 seeds, respectively, with the Thunder winning the series 4-1 in five games...The Mavericks are 84-90 (.483) all-time against the Thunder franchise (48-37 at home, 36-53 on the road)...The Mavericks lost the 2023-24 season series 1-3, after Oklahoma City recorded a 126-120 win in Dallas (12/2/23), the Mavericks recorded a 146-111 win in Dallas (2/10/24), the Thunder recorded a 126-119 win in Oklahoma City (3/14/24) and the Thunder recorded a 135-86 win in Oklahoma City (4/14/24)...The Mavericks have won one of the last five, four of the last 10, 11 of the last 20 and 45 of the last 80 meetings with the Thunder...The Mavericks lost the 2022-23 season series, 1-2, after the teams split the first two games of the series at American Airlines Center (10/29/22 and 12/12/22) before the Thunder won the last game of the series in Oklahoma City (1/8/23)...In the first matchup of the 2023-24 season series, the Thunder defeated the Mavericks 126-120 in Dallas (12/2/23)...In the second matchup, the Mavericks defeated the Thunder 146-111 in Dallas (2/10/24)...In the third matchup, the Thunder defeated the Mavericks 126-119 in Oklahoma City (3/14/24)...Seven of the last nine meetings have been decided by single digits, with six out of the nine games being by seven-orfewer points...In the first game of the 2022-23 season series, the Thunder defeated the Mavericks 117-111 in Dallas in overtime (10/29/22), marking the second straight loss to the Thunder in Dallas with both losses were decided by exactly 6 points in overtime... The Mavericks snapped the two-game losing streak against the Thunder with a 121-114 win at American Airlines Center (12/12/22)...Following their victory on 12/12/22, the Mavericks won five of the last seven, seven of the last 10, and 12 of the last 18 matchups...The Mavericks have also won six of the last nine showdowns in Dallas...In the rubber match of the 2022-23 season series, the Thunder defeated the Mavericks at Paycom Center (1/8/23) to take the season series for the first time against the Mavericks since the 2016-17 season where the Thunder won the series 2-1...The Mavericks have taken three out of five, four of the last seven, and five of the last 10 meetings in Oklahoma City (after the Thunder won 10-of-12 in OKC from December 2011 to November 2017)...Dallas is 11-17 all-time in games played in Oklahoma City (3/2/09 to 3/14/24)...The two teams also met in the 2022 preseason at the BOK Center in Tulsa. Oklahoma, and the Mayericks recorded a 98-96 win...The Mayericks took the 2021-22 season series. 3-1...Luka Dončić is averaging 28.0 points, 8.8 rebounds and 8.8 assists per game in 13 career games (8-5 record) against Oklahoma City...Dončić missed two games of the 2023-24 season series due to left hamstring and ankle soreness (3/14/24 and 4/14/24)...In his last five games against the Thunder, Dončić is averaging 35.4 points (.479 FG%), 11.2 rebounds and 11.0 assists as he has tallied five-straight 30+ point performances including 36 points, 15 rebounds and 18 assists vs. Oklahoma City (12/2/23), a 31-point, 16-rebound, 10-assist effort vs. Oklahoma City (10/29/22) and a 38-point, 11-rebound, 8-assist outing vs. Oklahoma City (12/12/22)......Dončić missed the last game of the 2022-23 season series due to left ankle soreness...In five games against the Thunder in the 2022 calendar year, Dončić nearly averaged a 30-point triple-double (28.6 ppg, 10.6 rpg, 10.0 apg).

CONNECTIONS: Mavericks guard Kyrie Irving spent two seasons teaming with Thunder forward Gordon Hayward in Boston (2017-19)...Mavericks guard Dante Exum and Hayward spent three seasons together in Utah (2014-18)...Thunder guard Shai Gilgeous-Alexander (Toronto), Thunder guard Luguentz Dort (Montreal), Mavericks center Dwight Powell (Toronto), Mavericks forward Olivier-Maxence Prosper (Montreal) and Mavericks two-way guard AJ Lawson (Toronto) all hail from Canada...Thunder guard Josh Giddey (Melbourne), Irving (Melbourne), Exum (Melbourne) and Mavericks forward Josh Green (Sydney) and are both natives of Australia...Green (Mountain Ridge HS; Glendale, AZ; Hillcrest Prep; Phoenix, AZ) also attended high school in the Phoenix area, as did Thunder guard Jalen Williams (Perry HS; Gilbert, AZ)...Mavericks two-way forward Greg Brown III (Dallas), Thunder guard Cason Wallace (Dallas) and Thunder guard/forward Kenrich Williams (Waco) all grew up in Texas...Wallace attended Richardson High School in Richardson, Texas, and went on to play collegiately at the University of Kentucky...Kenrich Williams attended University High School in Waco, Texas, and went on to play collegiately at TCU in Fort Worth...Mavericks assistant coach Darrell Armstrong (Gastonia), Thunder guard/forward Aaron Wiggins (Greensboro) and Thunder assistant coach Eric Maynor (Raeford) are all from North Carolina...Thunder assistant coach Mike Wilks attended Rice University (1997-2001) in Houston, Texas...Mavericks Assistant GM/VP of Basketball Operations Michael Finley and Thunder assistant coach Chip Engelland were both a part of the 2007 San Antonio Spurs championship team as a player and assistant coach, respectively.

PREVIOUS MEETING

		MAVER	ICKS 10	5, THUN	NDER 10	01 – MAY	′ 11, 20:	24 – AM	IERICAN	AIRLIN	ES CEN	TER – C	ALLAS	, TX – G	AME #9	(6-3, 3-1	HOME)		
TEAM	1	2	3	4	ОТ	FINAL	FG	FGA	FG%	3FG%	FT%	OR	DR	TR	Α	PF	ST	TO	BS
OKC	23	29	26	23	-	101	38	81	.469	.333	.789	6	35	41	23	22	7	14	11
DAL	26	25	31	23	-	105	39	91	.429	.333	.640	15	33	48	21	16	7	14	2
TEAM		HIGH PTS		Н	IGH REB		HIGH A	ST	TEAM		HIGH F	TS			HIGH RE	В		HIGH A	ST
DAL	P.	Washington	n: 27	L. I	Dončić: 15		K. Irving	g: 7	OKC	S. G	ilgeous-Ale	exander: 3	1	S. Gilg	eous-Alexa	ander: 10		J. William	ıs: 8

PLAYER NOTES: P.J. Washington Jr. scored a team-high 27 points (11-23 FG, 5-12 3FG), 6 rebounds and 2 assists. Luka Dončić scored 22 points (7-17 FG, 1-4 3FG, 7-10 FT), 15 rebounds, 5 assists and 2 steals. Kyrie Irving recorded 22 points (10-17 FG, 2-6 3FG), 5 rebounds, 7 assists, 1 steal and 1 block. Daniel Gafford recorded 8 points (4-5 FG, 0-2 FT), 5 rebounds, 3 assists and 1 block. Off the bench, Dereck Lively II recorded 12 points (2-7 FG, 8-12 FT) to go along with 8 rebounds and 1 assist, while Tim Hardaway Jr. recorded 8 points to go along with 2 rebounds, 1 assist and 1 steal. Maxi Kleber and Olivier-Maxence Prosper were inactive due to injury/illness. Shai Gilgeous-Alexander led the Thunder with a gamehigh 31 points (10-23 FG, 2-3 3FG, 9-10 FT) with 10 rebounds, 6 assists, 2 steals and 4 blocks, while Jalen Williams recorded 16 points to go along with 6 rebounds, 8 assists and 1 block

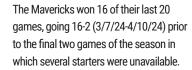
NOTES: There were 14 lead changes and eight ties in the game. The Mavericks' largest lead was nine, while the Thunder's was 10. In the 1st quarter, the Mavericks outscored the Thunder 26-23 in the quarter. The Mavericks reached their largest lead with a nine-point lead, 24-15, with 2:52 remaining in the quarter. In the 2nd quarter, the Thunder outscored the Thunder 29-25 in the quarter to take a 52-51 lead into halftime. In the 3rd quarter, the Thunder reached their largest lead of the game with a 10-point lead, 65-55, with 8:33 remaining in the quarter. The Mavericks outscored the Thunder 31-26 in the quarter, taking an 82-78 lead into the final quarter. In the 4th quarter, the Mavericks and Thunder each scored 23 points in the quarter en route to a 105-101 Mavericks Game 3 win in Dallas.



50-WIN EXPERIENCE

The **Dallas Mavericks** qualified for the playoffs for the fourth time in the last five seasons and the 25th overall playoff appearance in the franchise's 44-year history.

The Mavericks have secured a playoff spot for the 19th time in the last 24 years. Only Boston (20) and San Antonio (19) have as many appearances in that span of time (since 2000-01). To garner a playoff spot, the team recorded their 50th win (at MIA, 4/10/24), marking the 16th 50-win season in franchise history and Dallas' second under Head Coach Jason Kidd (52-20, 2021-22). Prior to Jason Kidd's tenure, the Mavericks did not reach 50 wins in a season since six years prior in 2014-15.



The 16-2 stretch marked the Mavericks' best 18-game span since the 2010-11 season when the team won the NBA Championship.

During that stretch of games, the Mavericks went on several win streaks, going 4-0, 7-0 and 5-0 to capture the No. 5 seed in the Western Conference and will face the No. 4 seed Los Angeles Clippers (51-31) in the first round. The team faces the Clippers in the postseason for the third time in the past five years, with the Clippers having the 2-0 series advantage aginst Dallas in that span of time.

SPRINGTIME TRADITION

FIRST ROUND HISTORY:

The Mavericks are 12-13 (.480) all-time in first-round playoff series. Dallas holds an all-time record of 60-67 (.472) in first round games (37-24 at home, 21-45 on the road).

W, 3-2 vs. Seattle (1984)

L, 3-1 to Portland (1985)

W, 3-1 vs. Utah (1986)

L, 3-1 to Seattle (1987)

W, 3-1 vs. Houston (1988)

L, 3-0 to Portland (1990)

W, 3-2 vs. Utah (2001)

W, 3-0 vs. Minnesota (2002)

W, 4-3 vs. Portland (2003)

L, 4-1 to Sacramento (2004)

W, 4-3 vs. Houston (2005)

W, 4-0 vs. Memphis (2006)

L, 4-2 to Golden State (2007)

L, 4-1 to New Orleans (2008)

W, 4-1 vs. San Antonio (2009)

L, 4-2 to San Antonio (2010) W, 4-2 vs. Portland (2011)

L, 4-0 to Oklahoma City (2012)

L. 4-3 to San Antonio (2014)

L, 4-1 to Houston (2015)

L, 4-1 to Oklahoma City (2016)

L, 4-2 to the L.A. Clippers (2020)

L, 4-3 to the L.A. Clippers (2021)

W, 4-2 vs. Utah (2022).

The Mavericks are 20-23 (.465) all-time in NBA playoff series (15-20 in best-of-7 series, 5-3 in best-of-5 series). Dallas is 109-124 (.468) all-time in postseason games, including 92-109 (.458) in best-of-seven series playoff games. The Mavericks have made five Western Conference Finals appearances (1988, 2003, 2006, 2011, 2022) and advanced to the NBA Finals twice (2006, 2011). They won their first NBA championship in 2011 after defeating Miami in six games (in a 2006 Finals rematch).

SECOND ROUND HISTORY:

The Mavericks are 5-6 (.455) all-time in second-round playoff series. Dallas holds an all-time record of 28-35 (.444) in secondround games (18-11 at home, 10-24 on the road). Prior to this season, Dallas has only moved on to the second round twice as a non-top-four seed (No. 5, 2001; No. 6, 2009), losing both series.

L, 4-1 to Los Angeles Lakers (1984)

L, 4-2 to Los Angeles Lakers (1986)

W, 4-2 vs. Denver (1988)

L, 4-1 vs. San Antonio (2001)

L, 4-1 vs. Sacramento (2002)

W, 4-3 vs. Sacramento (2003)

L, 4-2 vs. Phoenix (2005)

W, 4-3 vs. San Antonio (2006)

L, 4-1 vs. Denver (2009)

W, 4-0 vs. Los Angeles Lakers (2011) W, 4-3 vs. Phoenix (2022).

THUNDEROUS

The Mavericks face the Oklahoma City Thunder franchise for the sixth time in the NBA playoffs (1984, 1987, 2011, 2012, 2016), three times in a best-of-7 series. The Mavericks faced Seattle twice in a best-of-5 series, splitting the two meetings (1984, 1987).

By beating the Clippers in the first round of the 2023-24 NBA playoffs, the Mavericks qualify for the Western Conference Semifinals for the second time in the past three seasons after failing to do so 10 seasons prior to 2022 (since 2011 when the team won the NBA title).

In the last series matchup between the Mavericks and the Thunder in the postseason (2016), Oklahoma City won in five games, losing just Game 2 at home. In Game 1, the Thunder handed the Mavericks their third worse playoff loss in franchise history, losing the game by 38 points (108-70). The team's 70 points is the fewest points scored in a playoff game in franchise history. In Game 2, Kevin Durant went 7-of-33 from the field, the most field goal misses in a single game in Durant's entire career. The remaining three games were double-digit losses by the Mavericks to end their 2016 postseason run.





R2, GAME TWO: IT'S A WASH

The **Dallas Mavericks** beat the Oklahoma City Thunder in Game 2 on May 9, 2024 to move to 3-2 in Game 2s under Mavericks head coach Jason Kidd's tenure, the second Game 2 he has won this season. The team bounced back after a Game 1 loss to the Thunder, losing 117-95 to move to 0-5 in Game 1s under Kidd. The series is tied 1-1 after Game 2.

The back-and-forth battle in Game 2 saw Luka Dončić rejuvenate his shot from downtown, hitting four first quarter 3-pointers and ending the game with five 3-pointers (5/8 3FG). He recorded 29 points, 10 rebounds, seven assists, three steals and one block against the Thunder after scoring just 19 points the game before.

P.J. Washington Jr. posted postseason career highs with 29 points (11-18 FG, 7-11 3FG), 11 rebounds, four assists, two steals and a block. His seven 3-pointers made tied his career-high threes behind the arc. He joins five other players in Mavericks playoff history to notch at least seven 3-pointers (9, Jason Terry; 8, Dorian Finney-Smith; 8, Maxi Kleber; 7, Vince Carter; 7, Luka Dončić).

Washington Jr. (29-11) and Dončić(29-10) are the only duo in NBA history to notch at least 25 points, 10 rebounds and five 3-pointers in a playoff game. Stephen Curry and Kevin Durant are the only other pair of teammates to have at least 25 points, 10 rebounds and three 3-pointers in a game. In franchise history, there has only been two instances of two-or-more Maverick teammates notching at least 25 points and 10 rebounds in a playoff game, including

R2, GAME THREE: TRIPLE THREAT

The Dallas Mavericks beat the Oklahoma City Thunder 105-101 in Game 3 at the American Airlines Center to take a 2-1 series lead (5/11/24).

The 105-101 win marked the fifth time the Mavericks have held their opponent to 101-or-fewer points in the playoffs this season. The Mavericks are 15-0 through the regular season or postseason this year when holding their opponent to 101-or-fewer points. A large part of the win is contributed to the Mavericks' 15-6 offensive rebound differential, which led to a 16-9 score differential in second chance scoring. Game 2 marked the second time this postseason that the Mavericks have had 15-or-more offensive rebounds in a game. The last time Dallas had multiple games with 15-plus offensive rebounds in a single playoff run was 2008, when the team did so on three different occasions (15 offensive rebounds at NOH, 4/29/08; 16 vs. NOH, 4/27/08; 17 at NOH, 4/19/08).

With **P.J. Washington Jr.** (27), **Kyrie Irving** (22), and **Luka Dončić** (22), the Mavericks had three starters record at least 22 points in the same game since 2007 (4/25/07; Josh Howard, Dirk Nowitzki, Jason Terry). The duo of Irving and Dončić have played in 60 games together, through the regular season and playoffs (5/11/24). With Washington Jr.'s 27 points in Game 3 vs. OKC (5/11/24), it marked the first time in the 60 instances where both Dončić and Irving played that one of the two had not led the team in scoring.

Washington Jr. notched a Mavericks-high 27 points, six rebounds and two assists alongside five 3-pointers, becoming the sixth player in Mavericks playoff history to record back-to-back games with at least five 3-pointers (Luka Dončić, Spencer Dinwiddie, Tim Hardaway Jr., Michael Finley and Nick Van Exel). He also notched his second consecutive game with at least 27 points, the second time in his career he has recorded two straight games of 25-or-more points (regular season or postseason) (10/29/22-10/31/22).

Luka Dončić recorded 22 points (7-17 FG, 1-4 3FG, 7-10 FT), 15 rebounds, five assists and two steals vs. OKC (5/11/24). He joins Nikola Jokić, Anthony Davis and Bam Adebayo as the only players this season to have a 20-10-5 game in the playoffs. Dončić's 22-15 marked just the second time in his career he has had a 20-15 game in the playoffs. In Mavericks history, only Ron Tarpley, Dirk Nowitzki, Josh Howard and Mark Aguirre have also done so, and only Dirk Nowitzki (19) and Ron Tarpley (3) have had multiple of such playoff games.

Irving went 4-of-4 in the fourth quarter for eight points. In the fourth quarter this playoffs, Irving has the second-most efficient fourth-quarter scoring (min. 40 FGA) with 25-of-47 shooting (.532), behind just Tyrese Maxey (.558). Irving led the league in total fourth quarter scoring last year and ranked seventh in fourth quarter scoring, averaging 7.3 points in the fourth quarter of the regular season.



The **Dallas Mavericks** beat the Los Angeles Clippers, 114-101, in six games to secure the series in and move onto the Western Conference Semifinals for the second time in the last three seasons. The win marked the franchise's first playoff series win against the Clippers after failing to do so twice previously (2020, 2021). In advancing, the Mavericks go to their 12th franchise second-round appearance.

Luka Dončić and Kyrie Irving combined for 338 points in the first round, the most by a duo in their first playoffs series together in NBA history.

GAME ONE: SECOND QUARTER STRUGGLE

The **Dallas Mavericks** fell the Los Angeles Clippers in Game 1 of the first round, losing 109-97 after recording just eight points in the second quarter. The team's eight points in the second quarter tie for the fifth-fewest points scored in a quarter in the playoffs in franchise history (4 points at SAC, 5/11/02; 7 at MIA, 6/15/06; 7 at MIA, 6/18/06; 7 vs. LAL, 5/6/84). In every game the team recorded a quarter with eight or fewer points, Dallas lost those games. Of the six games that the team had quarters with eight-or-fewer points, four of them were on the road including recent Game 1 at LAC (4/21/24).

Luka Dončić and Kyrie Irving became the first duo in franchise history to record 30 points each in the same game in their debut as teammates in the playoffs. The Mavericks only have six other instances of a pair of teammates recording 30 points in the same game in the postseason, most recently Jalen Brunson and Dončić vs. GSW (5/20/22).

GAME TWO: UNDER THE CENTURY MARK

For the first time this season, the Dallas Mavericks won a game while scoring less than 100 points after beating the Los Angeles Clippers, 96-93, in Game 2 (4/23/24). The Mavericks were 0-10 in games they scored 103-or-fewer points before beating the Clippers.

Among playoff games within the last six years, 96 points was the fewest scored in a win and the fifth fewest points recorded in a game by the Mavericks. Within the last 10 years, the Mavericks had only two other wins while scoring under 100 points in the playoffs (98 at UTA, 4/28/22; 85 at OKC, 4/18/16).

The Mavericks won despite scoring under 100 points due to a defensive performance that saw the team hold the Clippers to just 93 points, the fifth-fewest points allowed in a playoff game by the Mavericks in the last 10 seasons. Holding LAC to 8-of-30 shooting from behind the arc, .267 is the fifth-lowest shooting percentage by an opponent in the playoffs in the last 10 years for the Mavericks. The Clippers' 93 points is the third-fewest points they have scored in a playoff game in the past five years (80 vs. PHO, 6/26/21; 89 at DEN, 9/15/20). The .368 FG% is the fourth-lowest FG% by the Clippers in their playoff history.

Alongside his 32-6-9-1-1 performance in Game 2, Luka Dončić additionally held his own defensively, hold the Clippers players to 2-of-17 from the floor when he was their primary defender. Of the eight players he faced as a primary defender on their shot attempts, only James Harden (1-5 FG vs. Dončić) and Amir Coffey (1-1 FG vs. Dončić) scored a field goal against the Slovenian international, per ESPN.

GAME THREE: DEFENSIVE LOCKDOWN

Putting on another defensive showing, the Mavericks held the Clippers to just 90 points in a 101-90 win in Game 3 (4/26/24). The Clippers' 90 points is the fewest points the Mavericks have allowed in a game this season. Prior to Game 3, the fewest points allowed by the Mavericks this season (regular or postseason) was 92 at MIA (4/10/24). The Mavericks have held their opponents to 93-or-fewer points in back-to-back games for the first time this season and for the eighth time in playoff history for Dallas. For the first time in playoff history, the Mavericks have won a game while shooting worse than .265 (9-34 3FG) from deep (min. 25 3FGA) after doing so vs. LAC. Prior to Game 3 (4/26/24), the team was 0-5 in the postseason in such instances. The team scored just 101 points, which is their second-fewest points scored in a win. Prior to Game 2 (4/23/24), the Mavericks were 0-10 this season when scoring fewer than 104 points. After Game 3's win, the team has now won back-to-back games while scoring fewer than 103 points.

Per ESPN, the Mavericks had 10 dunks in the first half of Game 3, the second-most dunks a team has had in a playoff half over the last 25 years.

Daniel Gafford recorded eight points, four rebounds, two steals and three blocks. He is the first Mavericks player since Al-Farouq Aminu (4/21/15) to record at least two steals and three blocks in a playoff game. Prior to Aminu, no Maverick had done so in 16 years.

GAME FOUR: CLOSE BUT NO CIGAR

The **Dallas Mavericks** fell the Los Angeles Clippers in Game 4 (4/28/24) of the first round, 116-111, failing short of an NBA-record-tying 31-point comehack

Paul George notched 16 points in the first quarter after shooting 6-of-9 from the field and 3-of-5 from deep. His 16 points in the first quarter tied for the most points in the opening frame he has ever scored in a playoff game and the fifth-most points recorded in a playoff quarter in his career. The Clippers tied a franchise-record for most 3-pointers in a playoff half with 14 3-pointers made in the first half, helping the team to a 31-point lead.

Kyrie Irving recorded a game-high 40 points (14-25 FG, 6-12 3FG, 6-6 FT), seven rebounds and five assists against the Clippers (4/28/24) for his first career 40-5-5 game in the playoffs. He has only one other instance of 40-5-5 as a Maverick in either the regular season or playoffs (42-7-7 vs. NOP, 1/15/24). Luka Dončić notched 29 points (10-24 FG, 1-9 3FG, 8-10 FT), 10 rebounds, 10 assists and one block vs. LAC. His 29-10-10 marked his fourth playoff triple-double. He is the only player in Mavericks history to record a triple-double in the postseason. Dončić's 29-10-10 marked his fourth playoff triple-double against the Clippers. Outside of Dončić, every other triple-double recorded against the Clippers in the playoffs combined is five (1, Russell Westbrook; 1, James Harden; 1, Draymond Green; 1, Devin Booker; 1, Nikola Jokić).

GAME FIVE: 30 BALL

The **Dallas Mavericks** beat the Los Angeles Clippers in Game 5 (5/1/24), 123-93, to take the series lead 3-2. Winning by 30 points, the Mavericks issued Los Angeles their largest playoff loss in Clippers history and the second-worst loss at home this season for LA (37-point loss vs. BOS, 12/23/23). Over the last 15 years, the Clippers have only suffered four losses at home, regular season or playoffs, where the team lost by 30-or-more points — two of which were against the Mavericks (30-point loss vs. DAL, 5/1/24; 37 vs. BOS, 12/23/23; 51 vs. DAL, 12/27/20; 32 vs. HOU, 4/3/19).

The 30-point win also tied for the fourth-largest playoff win by the Mavericks in franchise history and the second-largest playoff win on the road in franchise history (30-point win at LAC, 5/1/24; 33 at PHX, 5/15/22; 36 vs. LAL, 5/8/11; 40 vs. HOU, 5/7/05; 30 vs. UTA, 5/1/01). Within the last seven years, there have only been four instances of 30-or-more-point blowouts in the playoffs on the road in the NBA, two of which were caused by the Mavericks (30 at LAC, 5/1/24; 33 at PHX, 5/15/22).

Luka Dončić notched 35 points (14-26 FG, 2-8 3FG, 5-5 FT), seven rebounds, 10 assists and one steal in Game 5 (5/1/24), leading all players in points and rebounds that game. His 35 points is more than double the next highest scorer in the game, with no other player on either team having more than 15 points. His 35 points and 10 assists in Game 5 is his fourth of such games in the playoffs, tying him for fifth-most 35-point, 10-assist playoff games in NBA history (LeBron James, Jerry West, Michael Jordan, Oscar Robertson). All of Dončić's 35-point, 10-assist games have come against the Clippers, making him and Oscar Robertson the only two players in NBA history with at least four 35-point, 10-assist games against any one NBA franchise (Robertson vs. BOS). Since joining the league in 2018-19, only Trae Young and Dončić have at least four of such games in the postseason.

In Game 5, Maxi Kleber notched five 3-pointers, shooting 5-of-7 (.714) from deep against the Clippers. His five 3-pointers is his most 3-pointers in a game this season (prev. 4 vs. MIL, 2/3/24). Of games in which he recorded five-or-more 3-pointers, regular season or playoffs, Kleber only has one game with better 3-point shooting efficiency (8-11 3FG vs. UTA, 4/18/22).

Dereck Lively II notched his second-straight game with perfect shooting from the floor, going 5-5 from the field (alongside seven rebounds, one assist and one block) in Game 5. He became one of 26 rookies in NBA history to have a double-figure scoring game on perfect shooting and the first to do it since 2016-17 when Dāvis Bertāns notched 13 points on 4-of-4 shooting from the field at GSW (5/16/17). He also became the first player since Lavoy Allen to record at least five field goal makes on perfect shooting as a rookie in the playoffs.

GAME SIX: CLIP THAT

The Dallas Mavericks beat the Clippers in a playoff series for the first time in franchise history, including their first Game 6 win against LA.

Kyrie Irving scored just two points in the first half but finished the game with 30 points for his 18th playoff game with at least 30 points after a 28-point outburst in the second half. His 28 points in the second half tied for his most-points in a playoff half in his career. Irving's 28-point second half tied for the fourth-most points scored in a half in the playoffs in franchise history (33, H2, Dirk Nowitzki vs. PHX, 6/1/06; 29, H1, Dončić at LAC, 6/6/21; 29, H2, Nowitzki vs. DEN, 5/11/09; 29, H1, Nowitzki at MIN, 4/28/02). Irving had the second-most point by a Maverick in a playoff half in the last 17 years.

Dereck Lively II is the only rookie in NBA playoff history to notch back-to-back double-figure scoring games on perfect shooting from the field after notching 10 points tonight (3-3 FG, 5/3/24; 12 points, 5-5 FG, 5/1/24). Going 3-of-3 tonight from the field, Lively II has made his last 12 field goal attempts over his last three playoff games. He is the only second player in NBA history to record three consecutive playoff games with perfect shooting (min. 3 FGA) (3-game streak, DeAndre Jordan, 5/1/14-5/5/14).

STORM IS BREWING

Earlier this season, the Dallas Mavericks played the Oklahoma City four times, losing the series, 1-3. Below is a breakdown of the four game:

Dec. 2, OKC at DAL

The Mavericks lost to the Thunder, 126-120, at home in a game where Kyrie Irving did not play. Despite facing a 24-point deficit in the fourth quarter, trailing 58-82, the Mavericks went on a 30-0 run to take the lead, building a six-point gap late in the game. The 30-0 run marked the longest unanswered run by Dallas in franchise history, beating out a 28-0 run against the Warriors in 2020-21, that was the then-largest unanswered run in team history. Not only was the 30-0 run a franchise-best, but it also marked the longest unanswered run in NBA history since at least 1996-97, when PXP (play-by-play) began to be tracked. Additionally, the Mavericks recorded 12 blocked shots as a team tonight, the first time doing so since the 2021-22 season (12 vs MEM, 2/23/22).

In the game, Luka Dončić notched 36 points, 15 rebounds and 18 assists for his then-59th career triple-double, tying Larry Bird for the then-ninth-most triple-doubles in NBA history. Dončić's 36-15-18 marked his second career 35-15-15 game (36-15-16, vs CHI, 1/17/2021) and the 10th in NBA history. He and Oscar Robertson are the only players to have multiple games of 35-15-15. There has never been a 35-15-15 game with at least five 3-pointers in NBA history before Dončić's efforts tonight.

Dereck Lively II recorded 20 points (9-9 FG), 16 rebounds and seven blocks, coming the first rookie in NBA history in the shot clock era (1954-55) to record 20-plus points and 15-plus rebounds while having a 100-percent FG percentage. His 20 points and 15 rebounds are just the fourth time in franchise history that a rookie has recorded at least 20 points and 15 rebounds in a game (21-16, Luka Dončić, 4/9/2019; 29-16, Sam Perkins, 3/16/1985; 38-16, Jay Vincent, 2/12/1982) and the first time a Mavericks rookie has done so while also having at least five blocks. Lively's seven blocks marks just the second time in Mavericks history a rookie has recorded seven-or-more blocks in a game (7 blocks, Bernard James, 2/22/2013).

Feb. 10, OKC at DAL

The Mavericks recorded 146 points in a 146-111 win, which is their eighth-most points recorded in a game in franchise history and sixth-most points scored in regulation in Mavericks history. The team outscored the Thunder 47-30 in the opening frame, tying for the most points recorded in a quarter this season. The 47-point first quarter marked the highest-scoring opening quarter in franchise history (prev. 46 vs. SEA 3/22/92; 46 vs. SEA 3/11/87). The 146 points recorded against the Thunder is the most by the Mavericks against the Thunder franchise since 1986 (147 at SEA, 11/6/86). The 146 points is tied for the 16th-most points scored against the Thunder in their franchise history and is the most points recorded against them this season. Winning by 35, the Mavericks recorded their second-highest win margin in franchise history against the Thunder franchise (44-point victory margin at SEA, 4/11/85).

Off the bench for his Mavericks debut, Daniel Gafford recorded 19 points (7-11 FG, 5-6 FT), nine rebounds and one block in just 17 minutes of play, recording the second-most points scored in a debut game while coming off the bench in franchise history (25, Christian Wood).

March 14, DAL at OKC

The Mavericks, playing without Dončić, lost to the Thunder 126-119. Irving notched 36 points and 12 assists, the most assists in a double-double he has had as a Maverick.

April 14, DAL at OKC

In the final game of the regular season, the Mavericks lost to the Thunder, 135-86, for their second-worst regular season loss in franchise history (58-point loss at SAC, 12/29/92), losing against OKC by 49 points.

PLAYOFF PERFORMERS

Prior to Game 1 at LAC (4/21/24), **Luka Dončić** has averaged 32.5 points (.473 FG%, .366 3FG%, .692 FT%), 9.3 rebounds and 7.9 assists per game in the playoffs through 28 games played. He has the second-highest points per game averages in NBA history in the playoffs, behind just Michael Jordan (33.4 points per game). The only other player in postseason history that has more assists than him while averaging at least 25 points (min. 20 games) is Trae Young who has averages 26.4 points and 9.0 assists through 27 games.

In franchise postseason history, Dončić tied Dirk Nowitzki for most 40-point games with Dallas after his 40-11-3 performance vs. GSW in the 2022 Western Conference Finals matchup. He owns the team's only triple-doubles in the playoffs, having three of such occasions (43-17-13 vs. LAC, 8/23/20; 31-10-11 at LAC, 5/22/21; 13-10-10 at LAC, 8/21/20).

Of double-doubles recorded in the playoffs in Mavericks history, Dončić surpassed with Ron Tarpley for the second-most in the franchise with 18 of such instances (22 points, 10 rebounds vs. LAC, 4/26/24). Both trail Dirk Nowitzki's 75 double-doubles in the playoffs. Dončić is tied with Nowitzki for most 40-point double-doubles with five.

DEADLINE DEALER

On June 28, 2021, General Manager **Nico Harrison** joined the Mavericks. Harrison joined the Mavericks after spending 19 years at Nike, where he most recently held the title of Vice President of North America Basketball Operations.

Harrison re-tooled the roster in his first season, as the Mavericks entered the season with eight players (out of 17, including two-way's) on the roster who were not with the team at the end of last year's playoff run. Harrison made a deadline deal to acquire Spencer Dinwiddie and Dāvis Bertāns in exchange for Kristaps Porzingis in the most notable move of his tenure. He also signed Reggie Bullock, Sterling Brown and Frank Ntilikina in the offseason, an added Marquese Chriss, Theo Pinson and Moses Wright to the roster by the end of the year after navigating through a season where 27 different players played minutes for the Mavericks.

Last season, at the deadline, Harrison traded for Kyrie Irving and Markieff Morris in exchange for Dorian Finney-Smith, Spencer Dinwiddie, a 2029 first-round pick and two second-round picks. Before the season started, Harrison drafted Jaden Hardy in the 2022 NBA Draft, the sole draft pick by the team that draft. He signed Kemba Walker, JaVale McGee and Justin Holiday to contracts through preseason and in the regular season, making moves to bolster the roster.



WASHINGTON AND GAFFORD

P.J. Washington Jr. was acquired by the Dallas Mavericks from the Charlotte Hornets on February 8, 2024 at the NBA trade deadline alongside two second-round picks for Grant Williams, Seth Curry and a 2028 top-2 protected first-round pick.

Washington Jr., who played high school basketball at Lone Star High School in Frisco, Texas, returns to Dallas after averaging 13.6 points, 5.3 rebounds and 2.2 assists through 44 games with the Hornets this season. He leaves Charlotte with the franchise's fifth-most 3-pointers (536) and fifth-most blocks in Hornets history (295).

Daniel Gafford was acquired by the Dallas Mavericks from the Washington Wizards on February 8, 2023 at the NBA trade deadline in exchange for Richaun Holmes and a 2024 first-round pick via the Oklahoma City Thunder.

Gafford comes to the Mavericks after averaging 10.9 points, 8.0 rebounds, 1.5 assists, 1.0 steals and 2.2 blocks with the Wizards through 45 games (45 starts) this season. At the time of the trade, Gafford is one of three players in the NBA this season to average at least one steal and two blocks per game (Victor Wembanyama, Anthony Davis). He had the seventh-highest blocks per game average (2.2) in the NBA this season.



THE DEADLINE DIFFERENCE

POINT	S PER GAME POST-TRADE	DEADLINE
RANK	TEAMS	PPG
1	INDIANA	121.5
2	LOS ANGELES	121.2
3	BOSTON	120.9
4	OKC	119.0
5	DALLAS	117.2
6	GOLDEN STATE	116.1
7	HOUSTON	115.3
8	DENVER	115.0
9	PHOENIX	114.5
10	SACRAMENTO	113.7
11	CHICAGO	113.7
12	ATLANTA	113.0
13	MINNESOTA	112.7
14	WASHINGTON	112.5

The **Dallas Mavericks** averaged 117.2 points after the trade deadline on Feb. 8 that saw the Mavericks acquire P.J. Washington Jr. and Daniel Gafford, which ranked for the fifth-best offense after the NBA trade deadline.

The team played 31 games (including Feb. 8 at NYK) after the trade deadline concluded at 3 p.m. ET on Feb. 8, going 22-9 over the final stetch of the season. Since Gafford was inserted into the starting lineup, the Mavericks went 21-3 to close out the season.

During the final stretch of games prior to the last two games, the Mavericks have only allowed 105.9 points per game, which is ranked seventh-fewest points allowed in the NBA since March 7. On the flip side, the Mavericks have notched 118.2 points a game in this recent stretch of games, which is the fifth-highest points per game of any team in the league during this time. The Mavericks, Celtics and Nuggets are the only team that are top 10 in fewest points allowed and most points scored since March 7.

Prior to the trade deadline, the Mavericks only won two games in which the team made 12-or-fewer 3-pointers in a game. After the deadline, the Mavericks won eight of such games, going 8-4 in such instances.



AT THE BUZZER

Kyrie Irving hit a left-handed driving hook shot from 21 feet away from the basket to beat the Denver Nuggets, 107-105 (3/17/24). The shot came moments after Luka Dončić tied the game with a 30-foot 3-point make with 25 seconds left in the game.

Irving's shot was just his second career game-winning buzzer beater, the first being against Toronto (12/16/22). The shot came exactly a year from the day Maxi Kleber converted a 3-pointer to beat the Los Angeles Lakers, 111-110 (3/17/23), in a shot that was assisted by Irving. Within the last six years, there have only been three other game-winning buzzer beater in franchise history, including Kleber's 3-pointer over the Lakers. The other two are Dončić's 3-pointer against Boston to beat the Celtics 107-104 (11/6/21), and against the Grizzlies (4/14/21) after Grayson Allen missed two free throws to keep the scoreline within two points, and Dončić converted a 3-point floater to win the game.

Within the last 10 years, there have only been two other game-winning buzzer beaters against a defending champion, Saddiq Bey's shot against the Warriors (1/4/23) and Dwyane Wade's make against the Warriors (2/27/19). Irving's game-winning buzzer beater is the only game-winning buzzer beater over a defending champion in franchise history as far back as data can track (1997-98).

X MARKS THE SPOT



With the Mavericks' game against the Sacramento Kings (3/29/24) tied 103-103 with 28.1 seconds left in the game, **Danté Exum** hit the game hit a critical go-ahead 3-pointer to take the lead against the Kings, 106-103.

Dallas would go on to win the game 107-103 after Luka Dončić missed the first of this two free throws but nailed his second to make it a two-possession game with less than four seconds in the game.

With his go-ahead 3-pointer against the Kings, Exum recorded the first go-ahead or game-tying field goal of his career. Later in the season, he notched his second of such shot after tying the game with a buzzer-beating 3-pointer vs. HOU (3/31/24), 129-129. The Mavericks went on to win the game 147-136, the team's seventh game this season with at least 140 points.



CLUTCH-TIME MAVERICKS

The Dallas Mavericks ended the regular season having been in 32 clutch situations this season. A "clutch" game in the NBA is defined by a game that is within a score margin of five points within the last five minutes. Within such instances, the Mavericks have a 23-9 record in clutch games, the second-best record in such situations in the league behind just the Los Angeles Lakers (24-9). The team has the fifth-best shooting percentage in clutch moments (47.5 FG%), the fourth-best 3-point shooting percentage in clutch moments (36.8 3FG%) and the third-best free throw shooting percentage in the clutch (85.5).

WIN PERCENTAGE IN THE CLUTCH, 202	3-24	FIELD GOAL PERCENTAGE IN THE CLUTCH,	2023-24	FREE THROW PERCENTAGE IN THE CLUTCH, 2023-24			
<u>TEAMS</u>	WIN%	<u>TEAMS</u>	FG%	TEAMS	FT%		
LOS ANGELES LAKERS	72.7	DENVER NUGGETS	53.0	MEMPHIS GRIZZLIES	87.6		
DALLAS MAVERICKS	71.9	OKLAHOMA CITY THUNDER	52.5	LOS ANGELES CLIPPERS	87.4		
DENVER NUGGETS	65.0	CHICAGO BULLS	48.4	DALLAS MAVERICKS	85.5		
BOSTON CELTICS	63.6	INDIANA PACERS	48.3	PHOENIX SUNS	84.7		
OKLAHOMA CITY THUNDER	63.2	DALLAS MAVERICKS	47.5	PHILADELPHIA 76ERS	84.7		
CHICAGO BULLS	61.4	CHARLOTTE HORNETS	47.2	DETROIT PISTONS	84.2		



DALLAS KAI-LIGHTS

On February 6, 2023, G **Kyrie Irving** was traded to the Mavericks from the Brooklyn Nets in exchange for Dorian Finney-Smith, Spencer Dinwiddie, a 2029 first-round pick and a 2027 second-round pick and a 2029 second round pick.

The addition of Irving added a different facet to the Mavericks. Last season, Irving led the league in fourth quarter scoring, totaling 551 fourth-quarter points and averaged 9.3 points in the final frame. This season in 2023-24, Irving is seventh in the league with a 7.3 average in the fourth quarter.

Against Houston (4/7/24), Irving recorded a Mavericks-high 48 points (15-25 FG, 3-8 3FG, 15-17 FT), seven rebounds and two assists. Of his 48 points, he notched a season-high 19 points in the fourth quarter, the most points scored in the fourth quarter by a Mavericks player this season, while spearheading the way for the Mavericks to record their tied-seventh-largest comeback in franchise history.

In January, Irving recorded 44 points (15-26 FG, 6-10 3FG, 8-9 FT), four rebounds, 10 assists and two steals against the New York Knicks (1/11/24) in a game where Dončić was absent.

His 44-point outing against the Knicks marked his second-most points recorded in a game as a Mavericks player. His previous high was 41 points at ATL (4/2/23), a number he has since surpassed three times with his 44 vs. NYC (1/11/24), 42 points vs. NOP (1/15/24) and 48 vs. HOU (4/7/24). His 44 and 42 points marked the first time he has recorded 40 points twice in a span of three games as a Maverick.

Irving's 44-point, 10-assist efforts against the Knicks (1/11/24) made him the second player in Mavericks history to record at least 40 points and 10 assists in a game (Luka Dončić). Although Dončić has done so many times, Irving is the only other player to do so with points and assists, and the ninth player in franchise history to record a 40-point double-double overall.

ONE OF A KAI-ND

After recording 42 points vs. NOP (1/15/24), **Kyrie Irving** notched a five-game streak of recording 30-or-more points, tied for the second-longest streak of 30-plus-point games in his career (6-game streak, 1/19/23-1/28/23; 5-game streak, 3/14/19-3/23/19). He is one of seven players this season to record at least a five-game streak of 30-plus points (Joel Embiid, Luka Dončić, Trae Young, Kevin Durant, Shai Gilgeous-Alexander, Giannis Antetokounmpo). Including Irving, only three players in Mavericks history has had at least five consecutive games with 30-or-more points, one of which was Luka Dončić who extended a franchise-record with 11 consecutive games of 30-plus points (Mark Aguirre).

In the three-game span from Jan. 11, 2024 to Jan. 15, 2024, Irving totaled 119 points, tying his third-most points across any three-game span in his career (119, 1/25/20-1/31/20; 125, 3/10/22-3/23/22; 132, 3/8/23-3/15/22). At the start of the new year, Irving recorded nine rebounds at UTA (1/1/24), nine vs. POR (1/3/24) and nine vs. POR (1/5/24), marking the first time in his career he has recorded at least three consecutive games with nine-or-more rebounds. In addition to the eight rebounds he recorded vs. MIN (1/7/24) and eight vs. MEM (1/9/24), Irving recorded eight-plus rebounds in at least five consecutive games for the first time in his career.

Since joining the Mavericks in Feb. 2023 last season, Irving averaged 26.0 points through 78 games played, adding 5.0 rebounds and 5.4 assists. In games he has appeared in, the Mavericks are 47-31. However, for stretches in January this season and four games last season, Irving was without Dončić for 11 games. In games without Dončić, Irving averaged 30.0 points, 5.4 rebounds and 6.6 assist, and the Mavericks went 7-4 in such games.

After playing against the reigning champions Denver Nuggets on March 17, Irving appeared in his 18th consecutive game, the longest streak of games he has appeared in since 2016. He ended his streak of games played at 31 after missing the penultimate game of the season vs. DET (4/12/24). Irving ended the season .003 field goal percentage away from his second career 50-40-90 season after he shot .497 FG%, .411 3FG, .905 FT%.







WORLD'S FINEST

Luka Dončić and **Kyrie Irving** became just the third duo in NBA history to end the season recording at least 25 points, five rebounds and five assists each. Dončić finished the season winning the first scoring title in Mavericks history with 33.9 points per game, while adding 9.2 rebounds and 9.8 assists per game. Irving averaged 25.6 points, 5.0 rebounds and 5.2 assists. The only other duos who have done so in the same season are Stephen Curry and Kevin Durant (2018, 2019) and James Harden and Russell Westbrook (2020).

The duo is the only pair in franchise history to record at least 25 points per game in the same season, having done so twice (2022-23; 2023-24). The only pairs of teammates to average at least 20 points in the season are (Mark Aguirre, Rolando Blackman; Mark Aguirre, Adrian Dantley; Jim Jackson, Jamal Mashburn; Michael Finley, Dirk Nowitzki; Luka Dončić and Kristaps Porziņģis).

At MIL (11/18/23), Irving and Dončić had 16 and 15 field goal makes, respectively, marking the second time in team history that two players have had 15-or-more field goal makes in the same game for the Mavericks (Mark Aguirre, Rolando Blackman, 1983-84). In the last five years, only five pairs of teammates in the NBA have had at least 15 field goals in the same game.

With Irving's highest-scoring game as a Maverick vs. HOU (4/7/24) (48 points) and Dončić's near 35-point triple-double that game (37-9-12), the duo combined for at least 35 points in the same for the fourth time as Mavericks, surpassing the duo of Mark Aguirre and Rolando Blackman for the most-35-points-in-the-same-game instances.

Last season, the pair recorded 40 points vs. PHI (3/2/23), marking the first time in franchise history that Dallas had two 40-point scorers in the same game. It marked just the third time in NBA history that two teammates have recorded at least 40 points and five assists in the same game in a non-overtime game in either the regular season or playoffs. Irving in 2016 had such an instance with LeBron James after the pair both had 41 points and six and seven assists, respectively (vs. GSW, 6/13/16).

THREAT FROM DEEP

The **Dallas Mavericks** finished third in the league this season in 3-pointers made with 1,197, shooting 1,197-for-3,242 for a .369 clip from behind the arc. The team's 1,197 3-pointers total for the season ranked for the second-most 3-pointers in a single season in franchise history (1,246, 2022-23).

The Mavericks are the second team in NBA history to record 15-or-more threes in a game for the first five games of the season, tied with the 2019-20 New Orleans Pelicans who also did so for the first five games of the season. After failing to make 15 3-pointers against the Charlotte Hornets (14, 11/5/23), the Mavericks have recorded 15-or-more threes in their following four games to make them the first team in NBA history to record 15-or-more 3-pointers in nine of a team's first 10 games.

The Mavericks had two players shoot over 40.0% from behind the arc (min. 100 3FGA): Dante Exum and Kyrie Irving. Exum ranked second in the league in 3FG% after shooting .491 from deep (min. 100 3FGA), only behind OKC's Aaron Wiggins (.492 3FG%). Of players who attempted more than 400 3-pointers this season, Irving ranked 10th overall with a .411 3-point percentage (.461, Grayson Allen; .442, Mike Conley; .429, CJ McCollum; .424, Sam Hauser; .415, D'Angelo Russell; .414, Naz Reid; .413, Malik Beasley, .413, Paul George; .413, Kevin Durant).

With Dončić (284), Hardaway Jr. (211) and Irving (173), the Mavericks saw three players record at least 170 3-pointers in the same season for the first time in franchise history, and the second time in franchise history that the team had three players record at least 150 3-pointers in the same season (2022-23, Dončić, Hardaway Jr., Reggie Bullock). They are one of three teams this season to have at least three players with at least 170 3-pointers this season (Atlanta; Boston).

GAFF DOES NOT MISS

Daniel Gafford led the league in field goal percentage this season after making 348-of-480 from the field for a .725 field goal percentage and recorded the second-highest field goal percentage in franchise history (min. 400 FGA) (.726 FG%, Wilt Chamberlain, 1972-73).

With the Mavericks, Gafford went 145-of-186 from the field for a .780 shooting percentage post-trade deadline. He and Dereck Lively II became the first pair of teammates to record a .725 field goal percentage in the same season in NBA history (min. 200 FGA), and Gafford becomes the second player in NBA history to record at least a .725 FG% (min. 200 FGA) in multiple seasons (.732, 2022-23) (Mitchel Robinson).

Gafford and Rudy Gobert are the only players to have at least .693 field goal percentage through a season (min. 400 FGA) multiple times. Since joining the league in 2019-20, only Robert Williams (.731) has a higher field goal percentage than Gafford (.731), although the former has attempted 735 less shots.

Since 2020-21, only Gafford, Gobert, Jakob Poeltl, Clint Capela, Jarrett Allen and Myles Turner have had four seasons with at least 75 blocks. This season, Gafford has 153 blocks, the most blocks in a season in his career (prev. 99 blocks, 2022-23, 2021-22). He has the seventh-most blocks in the league this season and becomes just the second Maverick to have 150-or-more blocks in a season (Shawn Bradley).

Gafford set a new record in the play-by-play era (1996-97) for most consecutive field goal makes in a row without a miss after hitting 33 straight field goals, two away from tying Wilt Chamberlain's record (35) for most consecutive field goal makes. His 33 straight field goal makes is the second-longest in NBA history. Going 9-of-9 from the field vs. CHI, his former team, Gafford recorded the most consecutive field goal makes in a game since the play-by-play era (since 1996-97), surpassing Derrick Favors' 22 straight makes in 2019-20 by finishing the game with 28 straight makes (7-7 FG vs. IND, 3/5/24; 5-5 vs. MIA, 3/7/24; 7-7 at DET, 3/9/24; 9-9 at CHI, 3/11/24) before later extending the total to 33.

Later in the season, Gafford set the second-longest consecutive field goal make streak in the play-by-play era (1996-97) after going 12-of-12 from the field at CHA (4/9/24), which marked a franchise record for most field goals made in a game without a miss in franchise history (previous: Brandan Wright, 10-10, at LAL 4/4/14). He had a 23 consecutive field goal make streak that ended with his second shot against DET (4/12/24) missing, becoming the second-longest in the play-by-play era (His 33 streak). He is the only player in the play-by-play era to have multiple streaks of at least 20 FGM.

He is one of six players in NBA history to record back-to-back games with at least 15 points on 100-percent shooting (DeAndre Jordan; Boris Diaw; Tyrone Hill; Foots Walker; Wilt Chamberlain), and the first player to do it since DeAndre Jordan in 2016 after going 9-of-9 at CHI (3/11/24) and 7-of-7 at DET (3/9/24).

In his first game as a Maverick (vs. OKC, 2/10/24), Gafford recorded 19 points and nine rebounds, the second-most points coming off the bench in a Mavericks debut (25, Christian Wood, 10/19/22). In his second game with Dallas (vs. WAS, 2/12/24), Gafford recorded 16 points, 17 rebounds, two assists, two steals and five blocks for his third career 15-15 game. His five blocks and two steals made him the first Maverick in the last five years to have at least five blocks and two steals. His 14 rebounds in the first half is a career-high and is the most by a Maverick in a half since 2018 (14 vs. LAC, 12/2/18, DeAndre Jordan).



LOOKING LIVELY, ROOK

Dereck Lively II led all rookies in field goal percentage (min. 200 FGA), and third amongst all rookies in rebounds per game and blocks per game. His 77 blocks on the season is the third-most in franchise history by a rookie (81, Sean Rooks; 79, Roy Tarpley), and he recorded 77 blocks with 20 less games played than Roy Tarpley and 17 games less than Sean Rooks.

Lively ended the season with the highest field goal percentage by any rookie in NBA history (min. 40 games played) after shooting .747 from the field in his first year. He had a streak of nine games with a block to start his NBA career (10/25-11/12/23), becoming the only Mavericks rookie to accomplish that feat. He is one of 20 players in NBA history to have a block in the first nine games of their career since 1970-71.

With two instances of 20-plus points on .910 field goal percentage in the same season, Lively became just the fifth rookie in NBA history to have multiple of such occasions in a season. He also recorded 20 points (9-9 FG) and a career-high 16 rebounds and seven blocks vs. OKC (12/2/23), becoming the first rookie in NBA history within the shot-clock era to record a 10-15 game on perfect shooting from the field.



RECORD-BREAKING SEASON

- Became the **first player in NBA history** to average at least 33.0 points (33.9), 9.0 rebounds (9.2) and 9.0 assists (9.8) in a season.
- Led the league in points per game (33.9) and total points (2,370) both Mavs franchise records.
- Posted a NBA-high 16 30-point triple-doubles, the 5th-most in a single-season in NBA history.
- Has produced a career-high 50 30-point efforts, breaking his own single-season franchise record of 44 set in 2022-23.
- Set NBA record for most consecutive 30-point triple-doubles with six.
- Set the record for most consecutive 35-point triple-doubles with five.
- Produced the **first 25-point triple-double in a half in NBA history** when he recorded 29 points, 10 rebounds and 10 assists in the opening half vs. Utah on Dec. 6.
- Notched his 75th career triple-double, becoming the ninth player in NBA history at POR (12/16/23).
 to reach the milestone and moving one triple-double shy of tying James Harden
 Recorded the mos (76) for the eighth-most triple-doubles in NBA history.

- · Led the league in 35-point games (32) and 40-point efforts (13).
- Also led the league in 35-point triple-doubles (11) and 40-point triple-doubles (2).
- Recorded **Mavs franchise-record 21 triple-doubles** in 2023-24 after recording his 77th career triple-double with a 39-point, 12-rebound, 10-assist showing at CHA (4/9/24), beating his previously set record of 17 in 2019-20.
- Most 3-pointers made in a single season in franchise history with 284 as of 4/10 at Miami, second only to Steph Curry in 2023-24.
- Recorded ninth consecutive 30-point, 5-rebound, 5-assist game, tying Oscar Robertson for the longest streak in NBA history (12/18/23).
- Recorded **10 consecutive games with at least 30 points** (12/18/23), the longest streak of his career and a franchise-high.
- Surpassed Dirk Nowitzki for most 35 point games in franchise history (79) after 40 at POR (12/16/23).
- Recorded the most 15-5-5 quarters in the play-by-play era with five.

THERE'S MAGIC IN THE AIR

Luka Dončić garnered a career-high and franchise-most 73 points in a 148-143 win over the Atlanta Hawks at State Farm Arena on January 26, 2024. In a record-setting night, Dončić tied for the fourth-most points scored in a game in NBA history, with only three other players recording 73-or-more points (Wilt Chamberlain, Kobe Bryant and David Thompson). His 73 points was the most points recorded in a game this season and the most recorded in a game since Kobe Bryant's 81 in 2006.

Dončić's 73 points was one of 15 games with a player scoring 70-or-more points in NBA history and one of 11 games with the player doing so with a 70-point double-double. Only Dončić and Wilt Chamberlain have had at least one 73-plus point double-double in NBA history. With 73 points (25-33 FG, 8-13 3FG, 15-16 FT), 10 rebounds, seven assists and a steal, Dončić became the second player in NBA history to have multiple games with 60-plus points, 10-plus rebounds and five-plus assists and the first in over 50 years (Elgin Baylor, 63-31-7 vs. PHW on 12/8/61; 64-17-8 vs. BOS, 11/8/59). His seven assists marked the most assists in a 70-point effort in a non-overtime game (Donovan Mitchell, 71 points & 11 assists vs. CHI in overtime).

Missing just eight shots the entire night and going 25-for-33, Dončić recorded the most efficient 70-point game in NBA history with a .758 field goal percentage. Only Wilt Chamberlain's 66 points on 29-for-35 shooting (.829) and Karl Malone's 61 points on 21-for-26 shooting (.808) are the 60-plus-point efforts on higher efficiency than Dončić's 73 points on 25-for-33 shooting (.758). There were only two efforts with at least 50 points in NBA history with better efficiency where the player recorded at least 50 points and eight 3-pointers (50 points with 9 3-pointers, Kyrie Irving at CHA on 3/8/22; 50 points with 8 3-pointers, Jamal Murray at CLE on 2/19/21). With 33 field goal attempts, Dončić was the only player in NBA history to record at least 70 points with 33-or-fewer field goal attempts. Dončić's 25 field goals made marked a new franchise-record, breaking Mark Aguirre's record 21 field goals made (at DEN, 3/24/84) that Dončić once tied in his 60-21-10 effort vs. NYK (21 FGM, 12/27/22).

At halftime, Dončić had 41 points (16-21 FG) against the Hawks, setting a new franchise record for points in a single half (previous: 34, Dirk Nowitzki, 2nd half, vs UTA 11/3/09). His 41-point half is the 15th 40-point half in the past 20-plus years in NBA history. His 16 field goals made is the third-most in a half in NBA history (18, Kobe Bryant vs. TOR, 1/22/0; 17, Brandon Jennings vs. GS, 11/14/09), doing so with the third-highest efficiency (min. 15 FGM) behind Kenneth Lofton Jr.'s 15-for-18 (.833) shooting at OKC (4/9/23) and Brandon Jennings' 17-for-21 (.810) shooting vs. GS (11/14/09).

Dončić (73) and **Josh Green** (21) combined for 94 points between the two, tying Kobe Bryant (81) and Smush Parker (13) for the most combined points by any two teammates in the last 40 years (94 points). They are tied for the third-most combined points by any two teammates in the last 60 years (98 points, 51, Kiki Vandeweghe & 47, Alex English vs. DET, 12/13/83; 95, 45, Mike Mitchell & 50, George Gervin vs. MIL, 3/6/82).



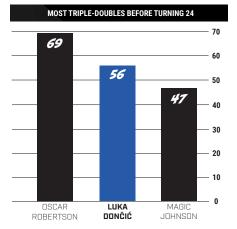
TRIPLE-DONČIĆ

Luka Dončić has a franchise-best 77 triple-doubles, which are already more than every other current and former Maverick combined (40). Dončić recorded a league-high 17 triple-doubles in 2019-20, becoming the youngest player in NBA history (21 years, 168 days) to lead the league outright in the category, becoming the franchise's all-time leader. He set a single-season franchise record for most triple-doubles in a season with 21 in 2023-24. He has missed a triple-double by 1 rebound or 1 assist on 32 occasions in his career through the regular season or postseason (10 time this season).

MOST TRIPLE-DOUBLES BY A MAVERICK IN FRANC	HISE HISTORY
PLAYER	TPL-DBL
LUKA DONČIĆ	77
JASON KIDD	21
MICHAEL FINLEY	6

MOST TRIPLE-DOUBLES BY A MAVERICK IN SINGLE	SEASON
PLAYER	TPL-DBL
LUKA DONČIĆ 2023-24	21
LUKA DONČIĆ 2019-20	17
LUKA DONČIĆ 2021-22	11
LUKA DONČIĆ 2020-21	11
LUKA DONČIĆ 2022-23	10
JASON KIDD 1995-98	9

MOST 30-POINT TRIPLE-DOUBLES BY A MAVER	ICK
PLAYER	TPL-DBL
LUKA DONČIĆ	46
JASON KIDD	2
MICHAEL FINLEY	2



Dončić holds the record for the most triple-doubles (32) prior to the age of 22. In fact, he had more than double the combined triple-doubles of the next two placeholders (Magic Johnson, 13; Ben Simmons, 12). Dončić also broke the record for most triple-doubles before turning 23 years old with his game vs. CHI (1/9/2022) and holds the all-time record with 45 (Oscar Robertson, 38).

Statistical research assistance provided by the Elias Sports Bureau, STATS LLC, Basketball-Reference.com, NBA.com/Stats, ESPN

2023-24 TRIPLE-DOUBLES LEADERBOARD	
PLAYER	TPL-DBL
DOMANTAS SABONIS	26
NIKOLA JOKIĆ	25
LUKA DONČIĆ	21

ALL-TIME 40-POINT TRIPLE-DOUBLES LEADERBO	DARD
PLAYER	TPL-DBL
OSCAR ROBERTSON	33
JAMES HARDEN	16
RUSSELL WESTBROOK	13
LUKA DONČIĆ	8
WILT CHAMBERLAIN	7
LEBRON JAMES	6

ALL-TIME 35-POINT TRIPLE-DOUBLES LEADERB	OARD
PLAYER	TPL-DBL
OSCAR ROBERTSON	59
RUSSELL WESTBROOK	29
LUKA DONČIĆ	27
JAMES HARDEN	24
NIKOLA JOKIĆ	17
LEBRON JAMES	14
WILT CHAMBERLAIN	13

ALL-TIME 30-POINT TRIPLE-DOUBLES LEADERBO	DARD
PLAYER	TPL-DBL
OSCAR ROBERTSON	106
RUSSELL WESTBROOK	48
LUKA DONČIĆ	46
LEBRON JAMES	38
JAMES HARDEN	35
NIKOLA JOKIĆ	33
GIANNIS ANTETOKOUNMPO	18
WILT CHAMBERLAIN	21
LARRY BIRD	17
MAGIC JOHNSON	17

ALL-TIME 20-POINT TRIPLE-DOUBLES LEADERB	OARD
PLAYER	TPL-DBL
OSCAR ROBERTSON	174
RUSSELL WESTBROOK	132
LEBRON JAMES	97
NIKOLA JOKIĆ	94
MAGIC JOHNSON	85
LUKA DONČIĆ	71
JAMES HARDEN	64
WILT CHAMBERLAIN	54
LARRY BIRD	40

25-10-10



Dončić became the first player in NBA history to record a 25-point triple-double through a single half after facing the Utah Jazz (12/6/23). He ended the night with a 40-point triple-double (40-10-11), sitting the entirety of the fourth in a blowout win, 147-97. The 50-point win was the franchise's sixth 50-point win and tied for the third-largest win in franchsie history.

After his 73-point performance at ATL (1/26/24) in which he recorded 10 rebounds and seven assists as well as 73 points and his proceeding performance against the Sacramento Kings (1/27/24), he became the first player to average a 50-point tripledouble over the span of two games. He recorded 28 points, 10 rebounds and 17 assists at SAC.

CAREER REGULAR SEASON RECORD (8TH SEASON): 322-296 (.521)
REGULAR SEASON RECORD WITH MAVERICKS (3RD SEASON): 139-106 (.567)

CAREER PLAYOFF RECORD (5 PLAYOFF APPEARANCES): 24-27 (.471)
PLAYOFF RECORD WITH MAVERICKS (2 PLAYOFF APPEARANCES): 15-12 (.556)

Jason Kidd was named the 10th head coach in Mavericks history on June 28, 2021.

Kidd, who was inducted to the Naismith Memorial Basketball Hall of Fame in 2018, is in his third stint in Dallas after spending eight of his 19 seasons as a player with the team and helping the Mavericks to the 2011 NBA title.

Kidd joins the Mavericks after most recently serving two seasons as an assistant coach with the Los Angeles Lakers, where he was part of the franchise's 2020 NBA championship season.

Kidd's coaching career began in 2013 when he helmed the Brooklyn Nets for one season. He is the third person since the NBA-ABA merger (1976) to become a head coach in the season after he retired as a player. As a rookie head coach, Kidd earned a pair of Eastern Conference Coach of the Month awards (January and March), leading the Nets to 44-38 record and an appearance in the Eastern Conference Semifinals.

	JASON KIL	DD'S OVERA	LL RECC	IRD			
	REGULAR SE	ASON		POSTSEASON			
2013-14	Nets	44-38	.537	5-7	.417		
2014-15	Bucks	41-41	.500	2-4	.333		
2015-16	Bucks	33-49	.402				
2016-17	Bucks	42-40	.512	2-4	.333		
2017-18	Bucks	23-22	.511				
2021-22	Mavericks	52-30	.634	9-9	.500		
2022-23	Mavericks	37-44	.457				
2023-24	Mavericks	50-32	.610	6-3	.667		
TO.	TALS	322-296	.521	24-27	.471		
hood oogob	of the Milwa	ikoo Bucke	in a tra	neaction t	hat cont		

JASON KII	DD'S	ALL-	TIME RECORD VS	. THE	NBA	(ENTERING 5/13/24)		
VS. EAST CONFERE	NCE:	159-	165					
TEAM	W	L	TEAM	W	L	TEAM	W	L
76ers	15	7	Bucks	4	5	Hawks	10	11
Celtics	10	13	Bulls	9	14	Heat	15	8
Knicks	12	8	Cavaliers	7	18	Hornets	11	13
Nets	15	2	Pacers	9	15	Magic	13	9
Raptors	8	15	Pistons	14	11	Wizards	7	16
ATLANTIC	60	45	CENTRAL	43	63	SOUTHEAST	56	57
VS. WEST CONFERE	NCE	: 163	-131					
TEAM	W	L	TEAM	W	L	TEAM	W	L
Jazz	11	11	Clippers	9	10	Grizzlies	12	9
Nuggets	8	10	Kings	14	7	Mavericks	4	6
Thunder	9	12	Lakers	12	7	Pelicans	10	11
Timberwolves	11	9	Suns	12	7	Rockets	13	8
Trail Blazers	15	6	Warriors	9	11	Spurs	14	7
NORTHWEST	54	48	PACIFIC	56	42	SOUTHWEST	53	41
CAREER REGULAR	SEAS	SONI	RECORD: 322-296					
REGULAR SEASON	REC	ORD	WITH MAVERICKS	: 139	-106			

2023-24 COACHES CHALLENGE	TOTAL	SUCCESSFUL	UNSUCCESSFUL	PCT
Dallas Mavericks	7	4	3	57.1%

On July 1, 2014, Kidd became the head coach of the Milwaukee Bucks in a transaction that sent two second round draft picks to Brooklyn (2015, 2019). He became the first coach in NBA history to lead two teams to the postseason in his first two seasons after helping the Bucks to a 41-41 record and improving on their 15-win season from a year earlier. Kidd finished third in NBA Coach of the Year voting following the 2014-15 season.

In three-plus seasons with Milwaukee, Kidd amassed a 139-152 record and appeared in the playoffs twice before parting ways with the franchise midway through the 2017-18 season.

Kidd was drafted second overall by the Mavericks in 1994 NBA Draft and spent two-and-a-half seasons in Dallas before being traded to Phoenix during the 1996-97 campaign. He shared Rookie of the Year honors with Grant Hill after averaging 11.7 points, 5.4 rebounds and 7.7 assists in his first season.

Kidd returned to Dallas from New Jersey in an eight-player trade in February 2008. Following the trade, Kidd teamed up with former Mavericks superstar Dirk Nowitzki and together they led the Mavericks to the 2011 NBA title, defeating Miami 4-2 to bring the Larry O'Brien Trophy to DFW.

He averaged 12.6 points, 6.3 rebounds, 8.7 assists and 1.9 steals in 1,391 games (1,350 starts) with Dallas, Phoenix, New Jersey and New York. In 500 games with Dallas (all starts), he averaged 10.5 points, 5.5 rebounds, 8.4 assists 1.9 steals and 34.6 minutes.

Kidd's 12,091 career assists and 2,684 career steals are the second-most in NBA history behind John Stockton. His 107 career triple-doubles represent the fourth-most in NBA history. Kidd was a 10-time NBA All-Star, five-time All-NBA First Team selection and four-time All-Defensive First Team pick.

Kidd played two seasons at the University of California. The Oakland, California, native led the Golden Bears to consecutive appearances in the NCAA Tournament and, as a sophomore, was an All-American and the Pac-10 Player of the Year. He also won two Olympic gold medals as a member of Team USA (2000, 2008).

Season	Age	Tm	Lg	Pos	G	GS	MP	FG	FGA	FG%	3P	ЗРА	3P%	2P	2PA	2P%	eFG%	FT	FTA	FT%	ORB	DRB	TRB	AST	STL	BLK	TOV	PF	PTS
1994-95	21	DAL	NBA	PG	79	79	33.8	4.2	10.8	.385	0.9	3.3	.272	3.3	7.6	.433	.426	2.4	3.5	.698	1.9	3.5	5.4	7.7	1.9	0.3	3.2	1.8	11.7
<u>1995-96</u> *	22	DAL	NBA	PG	81	81	37.5	6.1	16.0	.381	1.6	4.9	.336	4.4	11.1	.401	.433	2.8	4.1	.692	2.5	4.3	6.8	9.7	2.2	0.3	4.0	1.9	16.6
1996-97	23	тот	NBA	PG	55	45	35.7	3.9	9.6	.403	1.1	3.0	.370	2.8	6.6	.418	.460	2.0	3.0	.679	1.2	3.4	4.5	9.0	2.3	0.4	2.6	2.1	10.9
1996-97	23	DAL	NBA	PG	22	22	36.0	3.4	9.2	.369	1.0	3.0	.323	2.5	6.3	.391	.421	2.1	3.1	.667	1.4	2.7	4.1	9.1	2.0	0.4	3.0	1.9	9.9
1996-97	23	<u>PHO</u>	NBA	PG	33	23	35.5	4.2	9.9	.423	1.2	3.0	.400	3.0	6.8	.434	.485	2.0	2.9	.688	1.0	3.8	4.8	9.0	2.4	0.4	2.3	2.2	11.6
<u>1997-98</u> *	24	<u>PHO</u>	NBA	PG	82	82	38.0	4.4	10.5	.416	0.9	2.8	.313	3.5	7.6	.454	.458	2.0	2.5	.799	1.3	4.9	6.2	9.1	2.0	0.3	3.2	1.7	11.6
1998-99	25	<u>PHO</u>	NBA	PG	50	50	41.2	6.2	14.0	.444	0.9	2.5	.366	5.3	11.5	.461	.476	3.6	4.8	.757	1.7	5.0	6.8	10.8	2.3	0.4	3.0	2.2	16.9
<u>1999-00</u> *	26	<u>PHO</u>	<u>NBA</u>	PG	67	67	39.0	5.2	12.8	.409	0.8	2.5	.337	4.4	10.3	.427	.442	3.0	3.7	.829	1.4	5.8	7.2	10.1	2.0	0.4	3.4	2.2	14.3
2000-01 *	27	<u>PHO</u>	<u>NBA</u>	PG	77	76	39.8	5.9	14.2	.411	0.9	3.0	.297	5.0	11.2	.442	.443	4.3	5.2	.814	1.2	5.2	6.4	9.8	2.2	0.3	3.7	2.2	16.9
2001-02 *	28	<u>NJN</u>	NBA	PG	82	82	37.3	5.4	13.9	.391	1.4	4.4	.321	4.0	9.4	.424	.442	2.5	3.0	.814	1.6	5.7	7.3	9.9	2.1	0.2	3.5	1.7	14.7
2002-03 *	29	<u>NJN</u>	NBA	PG	80	80	37.4	6.4	15.6	.414	1.6	4.6	.341	4.9	10.9	.445	.465	4.2	5.0	.841	1.4	4.9	6.3	8.9	2.2	0.3	3.7	1.6	18.7
2003-04 *	30	<u>NJN</u>	NBA	PG	67	66	36.6	5.5	14.3	.384	1.4	4.4	.321	4.1	9.9	.411	.433	3.1	3.7	.827	1.3	5.1	6.4	9.2	1.8	0.2	3.2	1.6	15.5
2004-05	31	<u>NJN</u>	NBA	PG	66	65	36.9	5.2	13.0	.398	2.0	5.4	.360	3.2	7.5	.425	.473	2.2	2.9	.740	1.4	6.0	7.4	8.3	1.9	0.1	2.5	1.7	14.4
2005-06	32	<u>NJN</u>	<u>NBA</u>	PG	80	80	37.2	4.6	11.3	.404	1.7	4.9	.352	2.8	6.4	.445	.481	2.4	3.1	.795	1.1	6.2	7.3	8.4	1.9	0.4	2.4	2.0	13.3
<u>2006-07</u> *	33	<u>NJN</u>	<u>NBA</u>	PG	80	80	36.7	4.6	11.4	.406	1.6	4.5	.343	3.1	6.8	.448	.475	2.2	2.9	.778	1.7	6.5	8.2	9.2	1.6	0.3	2.7	1.8	13.0
2007-08 *	34	TOT	NBA	PG	80	80	36.3	3.8	9.9	.385	1.5	3.9	.381	2.3	6.0	.387	.460	1.7	2.1	.818	1.2	6.3	7.5	10.1	1.7	0.3	3.3	2.1	10.8
2007-08 *	34	<u>NJN</u>	<u>NBA</u>	PG	51	51	37.2	3.9	10.8	.366	1.6	4.6	.356	2.3	6.1	.374	.443	1.8	2.2	.820	1.1	6.9	8.1	10.4	1.5	0.3	3.6	1.8	11.3
2007-08 *	34	DAL	NBA	PG	29	29	34.9	3.6	8.4	.426	1.2	2.6	.461	2.4	5.8	.411	.498	1.5	1.9	.815	1.2	5.2	6.5	9.5	2.1	0.4	2.8	2.6	9.9
2008-09	35	DAL	<u>NBA</u>	PG	81	81	35.6	3.2	7.6	.416	1.6	4.0	.406	1.6	3.6	.427	.522	1.1	1.3	.819	1.0	5.1	6.2	8.7	2.0	0.5	2.3	2.1	9.0
<u>2009-10</u> *	36	DAL	<u>NBA</u>	PG	80	80	36.0	3.6	8.4	.423	2.2	5.2	.425	1.4	3.2	.420	.554	1.0	1.2	.808	0.6	5.0	5.6	9.1	1.8	0.4	2.4	1.8	10.3
2010-11	37	DAL	<u>NBA</u>	PG	80	80	33.2	2.7	7.5	.361	1.7	4.9	.340	1.0	2.6	.400	.472	0.8	1.0	.870	0.4	4.0	4.4	8.2	1.7	0.4	2.2	1.5	7.9
2011-12	38	DAL	NBA	PG	48	48	28.7	2.1	5.7	.363	1.6	4.6	.354	0.4	1.0	.400	.507	0.5	0.6	.786	0.3	3.8	4.1	5.5	1.7	0.2	1.9	1.7	6.2
2012-13	39	<u>NYK</u>	<u>NBA</u>	SG	76	48	26.9	2.0	5.4	.372	1.5	4.3	.351	0.5	1.1	.452	.511	0.5	0.6	.833	0.7	3.6	4.3	3.3	1.6	0.3	1.0	1.6	6.0
Career			NBA		1391	1350	36.0	4.5	11.2	.400	1.4	4.1	.349	3.0	7.1	.429	.464	2.2	2.8	.785	1.3	5.0	6.3	8.7	1.9	0.3	2.9	1.8	12.6

MAVERICKS DALLAS

Forward • 6-8 • 217 • 09/01/01 • Texas/USA • 2 Years Pro #13 Greg Brown III GP MPG 2023-24 HIGHS CAREER HIGHS GS PPG RPG APG SPG BPG FG% 3FG% FT% 2023-24 0 2.5 1.5 0.7 0.00 0.67 6.6 .455 .333 .444 17 at OKC 4/5/22 PTS 7 vs. POR 1/5/24 Career 70 6 3.8 2.3 0.6 0.43 0.47 11.0 .424 .296 .616 3 vs. POR 1/5/24 FGM 6 at OKC 4/5/22 TIMES FGA 5 vs. POR 1/5/24 13 vs. ORL 2/8/22 RECORDING **POINTS** REB AST **BLK** STL 3FGM 1 vs. POR 1/5/24 4 at SAS 4/3/22 10+ 20+ 30+ 10+ 10+ 3+ 3+ DBL-DBL TPL-DBL 3FGA 2 vs. POR 1/5/24 7 vs. ORL 2/8/22 2023-24 3 at HOU 12/22/23 5 vs. ORL 2/8/22 FTM Career 6 FTA **5** at DEN 12/18/23 6 2 times (@ DET, 3/21/22) RECENT GAMES **OREB** 1 3 times (vs. POR, 1/5/24) **5** vs. SAS 3/23/22 **OPPONENT** W/L FT-A OR DR TR A PF ST TO DREB 4 at HOU 12/22/23 9 vs. SAS 3/23/22 4/14 at OKC Inactive - Personal TREB 5 at HOU 12/22/23 14 vs. SAS 3/23/22 4/12 vs. DET Inactive - Personal 2 at HOU 12/22/23 ASTS 5 at NOP 4/7/22 4/10 at MIA W Inactive - Personal 4/9 at CHA W Inactive - Personal STLS 3 vs. DEN 2/27/22 4/7 vs. HOU W Inactive - Personal **BLKS** 3 vs. POR 1/5/24 3 vs. POR 1/5/24 Inactive - G League Two-Way — 61 on the season.; DNP - Coach's Decision — 3 on the season.; Inactive - G League -MINS 30 at NOP 4/7/22 12 at HOU 12/22/23

2023-24: Made his Mavericks debut vs. MIN (12/14/23), recording one assist.

on the season.; Inactive - Personal — 7 on the season.

NOTES: Signed an Exhibit 10 contract with the Dallas Mavericks (8/14/23)...Selected by the New Orleans Pelicans with the 43rd overall pick in the 2021 NBA Draft...Holds career averages of 4.0 points, 2.4 rebounds and 11.5 minutes in 64 games (6 starts) with Portland...Played one season at Texas and averaged 9.3 points (.420 FG%, .330 3-PT%, .708 FT%), 6.2 rebounds, 1.0 blocks and 20.6 minutes in 26 games (24 starts)...selected All-Big 12 Honorable Mention and named to the All-Big 12 Newcomer and Freshman teams...ranked fourth on Texas in scoring and second in both rebounding and blocks...Mother was a three-year letter winner on the track and field team at Texas from 1998-2000...father was a three-year letter winner on the football team at Texas from 1998-2000.

Guard • 6-7 • 230 • 02/28/99 • Real Madrid/Slovenia • 5 Years Pro

	GP	GS	PPG	RPG	APG	SPG	BPG	MPG	FG%	3FG	3%	FT%
2023-24	70	70	33.9	9.2	9.8	1.41	0.54	37.5	.487	.38	2	.786
Career	400	400	28.7	8.7	8.3	1.17	0.46	34.9	.470	.34	7	.747
TIMES RECORDING	POIN	TS			REB	AST	BLK	STL				
	10+		20+	30+	10+	10+	3+	3+	DBL-D	BL	TPI	L-DBL
2023-24	70		65	50	33	37	1	9	49			21
Career	394	1	340	182	155	141	6	45	218			77

#77 Luka Dončić

Inactive - Personal — 1 on the season.

LOO-kuh DON-chitch

FT-A		DR nactive	<u>, , , , , , , , , , , , , , , , , , , </u>	Α	PF	ST	TO	BS	PTS
			<u>, , , , , , , , , , , , , , , , , , , </u>						
	lr	active	- Iniurv						
7-8	1	8	9	9	4	0	3	0	29
5-7	2	10	12	10	2	0	4	1	39
9-9	2	7	9	12	5	0	7	2	37
	5-7	5-7 2	5-7 2 10	5-7 2 10 12	5-7 2 10 12 10	5-7 2 10 12 10 2	5-7 2 10 12 10 2 0	5-7 2 10 12 10 2 0 4 9-9 2 7 9 12 5 0 7	5-7 2 10 12 10 2 0 4 1 9-9 2 7 9 12 5 0 7 2

Injury List — Missed 1 game due to Left Calf; Strain (10/25); Missed 1 game due to Left Quad; Strain (12/22); Missed 1 game due to Left Quad; Soreness (12/28); Missed 1 game due to Right Ankle; Swelling (1/5); Missed 4 games due to Right Ankle; Sprain (1/11 through 1/15/24; 1/31); Missed 1 game due to Left Hamstring; Soreness (3/14); Missed 1 game due to Right Knee; Soreness (4/5); Missed 2 games due to Left Ankle; Soreness (4/12 through 4/14/24)

	2023-24 HIGHS	CAREER HIGHS
PTS	73 at ATL 1/26/24	73 at ATL 1/26/24
FGM	25 at ATL 1/26/24	25 at ATL 1/26/24
FGA	33 at ATL 1/26/24	35 at NOP 2/17/22
3FGM	9 2 times (@ HOU, 3/31/24)	9 2 times (@ HOU, 3/31/24)
3FGA	17 at CHA 4/9/24	17 at CHA 4/9/24
FTM	18 vs. ORL 1/29/24	18 3 times (vs. ORL, 1/29/24)
FTA	21 vs. ORL 1/29/24	22 2 times (@ HOU, 1/2/23)
OREB	5 vs. BOS 1/22/24	6 vs. CHI 1/17/21
DREB	17 at BKN 2/6/24	17 at BKN 2/6/24
TREB	18 2 times (@ BKN, 2/6/24)	21 vs. NYK 12/27/22
ASTS	18 vs. OKC 12/2/23	20 vs. WAS 5/1/21
STLS	4 4 times (vs. UTA, 3/21/24)	5 at DEN 1/7/21
BLKS	3 at PHX 12/25/23	4 at CHA 1/13/21
MINS	46 vs. SAC 1/27/24	53 at LAL 1/12/23

2023-24 SEASON: Opened the season against the Spurs (10/25/23) with 33 points, 13 rebounds, 10 assists and two steals, the first time in franchise history that a player recorded a triple-double to open the season and just the third player in NBA history to do so with a 30-point triple-double (Oscar Robertson, 10/21/1961, 10/15/1966; Giannis Antetokoumpo, 10/24/2019)...Scored 49 points vs. BKN (10/27/23), surpassing Mark Aguirre (69) for the second-most 35-point games in Mavericks history (70)...Recorded 35 points, 12 rebounds and 12 assists vs MEM (10/30/23), becoming the third player in league history to record a 35-point triple-double in the first three games of a season...became the second Maverick to record six straight double-double in the first six games of a season (DeAndre Jordan, 2018-19)...recorded 31 points, seven rebounds and eight assists vs. TOR (11/8/23), passing Chris Paul for 25th all-time most 20-5-5 games with 233...recorded 41 points, nine rebounds and nine assists vs. HOU (11/28/23), just the second time in his career he has recorded at least nine assists and zero turnovers in a game (at SAS, 12/31/22)...became the second player in NBA history to have multiple games with at least 40 points, nine assists and zero turnovers in a game (vs. HOU, 11/28/23) (Stephon Marbury, 2/17/1999, 1/17/2003)...passed Tracy McGrady (30 games) for sole possession of ninth-place for most 40-plus point games by a player under 25-years-old after recording 41 vs. HOU (11/28/23)...recorded 36 points, 15 rebounds and 18 assists vs. OKC (12/2/23), tying Larry Bird for ninth-most triple-doubles in NBA history with 59...tied Magic Johnson for second-most triple-doubles (59) by a player younger than 25 years old after his efforts vs. OKC (12/2/23)...recorded his 12th game with two-plus blocks and two-plus steals vs. OKC (12/2/23)...recorded his second 35-15-15 career game, the 10th overall in NBA history...became just the second player in NBA history to have multiple games of 35-15-15 after playing vs. OKC (12/2/23) (Oscar Robertson)...first player in NBA history to record 35-15-15 with at least five made 3-pointers in the same game...recorded 18 assists vs. OKC (12/2/23), which is the fourth-most in a game in his career...recorded his first career triple-double in a half vs. UTA (12/6/23) after putting up 29 points, 10 rebounds and 10 assists in the first half, just the sixth triple-double in a first half in NBA history since at least 1996-97 (Russell Westbrook, 4/11/16, 12/31/16; Nikola Jokić, 2/15/18, 2/7/23; Domantas Sabonis, 5/1/21)....became the first player in NBA history since at least 1996-97 to record a 25-point triple-double in a half (vs. UTA, 12/6/23)...recorded 16 points, five rebounds and five assists in the first quarter vs. UTA (12/6/23), his fifth career 15-5-5 quarter, only one of two players with multiple such instances (2, Giannis Antetokounmpo)...notched a 40-point triple-double through three quarters, the third time in NBA history since at least 1996-97 that a 40-point triple double has occurred after just three quarters (James Harden, 12/31/16, 1/11/19)...passed Larry Bird (59) for sole possession of ninth place on the NBA's all-time triple-doubles list (60)...recorded 39 points (15-27 FG, 2-7 3FG, 7-7 FT), six rebounds, 13 assists and two steals vs. MIN (12/14/23) to tie Dirk Nowitzki for most 35-point games in franchise history (78)...surpassed Nowitzki for most 35-point games in franchise history (79) after recording 40 points at POR (12/16/23)... recorded 40 points (15-28 FG, 4-12 3FG, 6-6 FT), 12 rebounds, 10 assists at POR (12/16/23) for his eighth career 40-point triple-double, passing Wilt Chamber/ain (7) for fourth-most in NBA (12/10/25)...lecorded 40 points (15-26 FG, 4-12 5FG, 4-6 F1), 12 redounds, 10 assists at POK (12/10/25) for nis eighth career 40-point triple-double, passing Wilt Chamberlain (7) for fourth-most in NBA history...created a new franchise-most and career-high 10 (now 11) consecutive games with 30-or-more points after a 40-point showing at POR (12/16/23)...with 39 points, 12 rebounds and 10 assists vs. SAS (12/23/23), Dončić has recorded his 36th 30-point triple-double, passing James Harden for the fourth-most 30-point triple-doubles in NBA history...notched a then-season-high 50 points (15-25 FG, 8-16 3FG, 12-12 FT), six rebounds, 15 assists, four steals and three blocks at PHO (12/25/23), the second game with at least 50 points and 15 assists in NBA history (53-17, James Harden, 12/31/16)...hit the milestone of 10,000 points (10,039) with his 50-point effort at PHO (12/25/23), becoming the sixth Maverick to hit 10,000 points and also became the sixth-youngest player (24-300) and tied-seventh-fastest (258 games) to do so...with 39 points at GSW (12/30/23), he became the second player in NBA history to average at least 35 points, eight rebounds and 10 assists in a month (min. 10 games), the first being Oscar Robertson in 1960...recorded his second 30-point half of the season (vs. POR, 1/5/24)...with two 3-pointers vs. BOS (1/22/24), he recorded his then-20th-consecutive game with multiple threes, marking the longest-streak in his career with multiple 3-point makes...notched a career-high and franchise-most 73 points at ATL (1/26/24), tied for the fourth-most points recorded in a game in NBA history...recorded the most efficient 70-point game in NBA history after shooting 25-for-33 (.758) (at ATL, 1/26/24)...with 28 points, 10 rebounds and 17 assists vs. SAC (1/27/24) and his performance against the Hawks (1/26/24). he became the first player in NBA history to average a 50-point triple-double over a two-game span...recorded 45 points, nine rebounds and 15 assists vs. ORL (1/29/24), his second 45-point, 15-assist game of his career which makes him the only player in NBA history to have multiple games with at least 45 points and 15 assists...became the first player in NBA history to record at least a 35-18-9 stat line with one or fewer turnovers...recorded 26 points, 11 rebounds and 15 assists vs. WAS (2/12/24), his 66th triple-double and his 10th triple-double in 2023-24...his 10 triple-doubles in 2023-24 marked the fourth consecutive season he has had double-digit triple-doubles and the only other player who has done so the last four years is Nikola Jokić...with four 3-pointers at IND (2/25/24), he recorded 49 consecutive games with a made 3-pointer, the longest single-season streak in his career...became the first player in NBA history to record a 30-point triple-double on their respective birthday (vs. TOR, 2/28/24)...with 39 points, 10 rebounds and 11 assists vs. IND (3/5/24), he extended his franchise record to four straight games with a 30-point triple-double, with only Russell Westbrook and Oscar Robertson being the only other players to have at least four straight games with a 30-point triple-double...surpassed Dirk Nowitzki (112) for most 30-point double-doubles (113) after recording 39 points and 10 rebounds/11 assists vs. IND (3/5/24)...furthered his franchise record to five straight games with a 30-point triple-double after a 35-11-11 showing vs. MIA (3/7/24), tying Russell Westbrook for the longest streak of 30-point tripledoubles in NBA history...became the only player in NBA history to record four straight 35-point triple-doubles (35-11-11 vs. MIA, 3/7/24), which we record for most consecutive 30-point triple-doubles after 39-10-10 at DET (3/9/24), recording six straight 30-point triple-doubles...extended his NBA record with five straight 35-point triple-doubles at DET (3/9/24), the other consecutive 20-point triple-doubles with seven (Michael Jordan, Oscar Robertson) after CHI (3/11/24)...with 37 points vs. DEN (3/17/24), set a new franchise record for most 30-point games in a single-season (45, now 46)...notched his 18th triple-double of the season vs. SAS (3/19/24), setting a new franchise record for triple-doubles in a single-season, surpassing his previous record of 17...became the second-fastest player to 75 career triple-doubles (at UTA, 3/25/24) in both age and games played (25-026, 392), only behind Oscar Robertson who did so at 24-027 and in 182 games played...tied a single-season franchise record with 257 threes this year (George McCloud, 1995-96) after a 9-of-16-from-deep showing at HOU (3/31/24)...notched the first stat line in the play-by-play era with 22-8-5 in a single quarter after recording such stats in the first quarter at HOU (3/31/24)...vs. GSW (4/2/24), notched his 258th 3-pointer, setting a single-season franchise record for most 3s...recorded his 76th career triple-double at GSW (4/2/24), tying him for the eigth-most triple-doubles in NBA history...joined Russell Westbrook, Oscar Robertson, Nikola Jokić, Wilt Chamberlain and James Harden as the only players in NBA history to have at least 20 triple-doubles in a single season after his 30-12-11 performance at GSW (4/2/24)...with a 39-point performance at CHA (4/9/24), he eclipsed Mark Aguirre's 1986-87 single-season franchise record for most points (2,330) with 2.341...notched his 77th career triple-double after a 39-12-10 performance at CHA (4/9/24)...became the first Player in NBA history to average 33.0 points, 9.0 rebounds and 9.0 assists.

NOTES: Signed to a contract extension (8/10/21)..earned his fourth straight All-NBA First Team selection in 2022-23, tying Nowitzki (2004-05, 2006-07, 2008-09) for the most All-NBA First Team selections in franchise history...also became the first Maverick to garner four consecutive All-NBA First Team accolades...earned his fourth consecutive All-Star selection in 2023, joining Kobe Bryant, LeBron James, Shaquille O'Neal, Isiah Thomas and Anthony Davis as the only players to garner four All-Star nods before their 24th birthday...also tied Rolando Blackman (4) for the second-most All-Star selections in franchise history (Dirk Nowitzki, 14)...was voted a starter for the franchise-record third time (2020, 2021, 2023) and would break Nowitzki's team record (2) for most career All-Star starts...when he garnered his second All-NBA First Team selection in 2020-21, became the youngest player in league history (22 years, 77 days) to earn multiple All-NBA First Team accolades...became the youngest European-born player (20 years, 353 days) to start an All-Star Game in 2020...in 2019-20, became the youngest player in NBA history (21 years, 168 days) to lead the league outright in triple-doubles (17)...named 2018-19 Kia NBA Rookie of the Year, joining Jason Kidd as the only Mavericks to win the award (Kidd shared the honor with Detroit's Grant Hill in 1994-95)...originally selected by ATL with the third overall pick in the 2018 NBA Draft, before having his draft rights traded to DAL for the fifth overall pick Trae Young and a protected 2019 first-round pick...guided Real Madrid to 2018 EuroLeague title at age 19 while becoming youngestever recipient of EuroLeague MVP and EuroLeague Final Four MVP awards...led Slovenian national team to the bronze medal game at the 2020 Olympic Games in Tokyo (and the country's first Olympic appearance in men's basketball)...helped lead the Slovenian national team to a gold-medal finish at EuroBasket 2017...born in Ljubljana, Slovenia...signed with Real Madrid at age 13...name is pronounced



Guard • 6-5 • 214 • 07/13/95 • Australian Institute of Sport/Australia • 6 Years Pro #0 Danté Exum BPG PPG APG MPG GS **RPG** 2023-24 HIGHS **CAREER HIGHS** 2023-24 17 7.8 2.7 0.40 0.09 19.8 .491 55 2.9 .533 .779 **PTS** 26 vs. LAL 12/12/23 28 vs. MIN 1/5/20 300 89 6.1 2.0 2.2 0.41 0.16 18.8 .431 Career 336 767 FGM 9 at POR 12/8/23 11 vs. MIN 1/5/20 TIMES FGA 15 at POR 12/8/23 15 at POR 12/8/23 RECORDING **POINTS RFR** AST BLK STL 3FGM 7 vs. LAL 12/12/23 7 vs. LAL 12/12/23 10+ 20+ 30+ 10+ 10+ 3+ DBL-DBL TPL-DBL 3FGA 9 vs. LAL 12/12/23 10 at MIL 1/22/15 2023-24 17 3 FTM 5 2 times (vs. MIA, 3/7/24) 7 at OKC 3/11/17 68 Career FTA 8 vs. HOU 11/28/23 9 at OKC 3/11/17 RECENT GAMES OREB 3 at LAC 11/25/23 4 at DEN 11/20/16 **OPPONENT** W/L MIN FG-A 3P-A FT-A OR DR TR A PF ST TO BS PTS DRFB 8 vs. HOU 4/7/24 8 vs. HOU 4/7/24 4/14 at OKC DND - Injury TREB 9 vs. HOU 4/7/24 9 vs. HOU 4/7/24 10:40 4/12 vs. DET 0-1 0-0 ASTS 4/10 at MIA W 18:34 1-2 1-1 0-0 2 3 2 0 0 0 0 3 7 3 times (vs. GSW, 4/5/24) 13 vs. NYK 12/29/18 4/9 at CHA 20:07 W 0-0 1-5 0-3 3 4 0 0 0 STLS 3 vs. CLE 12/27/23 3 2 times (vs. CLE, 12/27/23) 4/7 vs. HOU W 35:09 5-11 2-4 2-2 8 9 2 3 0 4 0 14 **BLKS** 1 5 times (vs. SAS, 12/23/23) 4 at SAS 11/1/16

Injury List — Missed 1 game due to Left Lower Leg; Contusion (12/22); Missed 2 games due to Right Heel; Contusion (1/3 through 1/5/24); Missed 1 game due to Right Plantar Fascia; Sprain (1/7); Missed 6 games due to Right Plantar; Sprain (1/9 through 1/22/24); Missed 3 games due to Right Knee; Soreness (1/27 through 1/29/24; 2/3); Missed 10 games due to Right Knee; Bursitis (1/31; 2/5 through 2/27/24); Missed 1 game due to Right Foot; Sprain (4/14)

DNP - Coach's Decision — 1 on the season.; **Inactive - Personal** — 2 on the season.

2023-24 SEASON: Recorded eight points vs. LAC (11/10/23) while making two 3-pointers in the game...notched nine points at NOP (11/14/23)...recorded a season-high seven rebounds at WAS (11/15/23)...recorded 12 points vs. HOU (11/28/23)...recorded 23 points (9-15 FG, 2-2 3FG, 3-4 FT) to go along with six rebounds and seven assists at POR (12/8/23)...recorded a season-high 26 points (8-10 FG, 7-9 3FG, 3-4 FT), four rebounds, three assists vs. LAL (12/12/23), his second-highest scoring game in his career...recorded a career-high seven 3-pointers vs. LAL (12/12/23)...recorded his most points off the bench as a Maverick with 16 points (5-8 FG, 4-4 3FG, 2-2 FT) vs. SAS (3/19/24).

MINS

40 vs. LAC 12/20/23

NOTES: Signed as a free agent by DAL (7/14/23)...Holds career NBA averages of 5.7 points, 1.8 rebounds, 2.1 assists and 18.6 minutes in 245 games (72 starts) with Utah and Cleveland...Selected by Utah in the first round (5th overall pick) of the 2014 NBA Draft...Born in Melbourne, Australia...Played for Australian national team during the 2023 FIBA World Cup...played in five games and averaged 11.0 points, 2.6 rebounds, 3.0 assists and 18.7 minutes per game...shot 41.5% (17-41 FG) from the field, 47.1% (8-17 3FG) from three and 92.9% (13-14 FT) from the free throw line...His late father, Cecil, won an NCAA Championship with the University of North Carolina in 1982 with teammates Michael Jordan and James Worthy, and was later drafted in 1984 by the Denver Nuggets...his father was also roommates with John Stockton at the 1984 Portsmouth Invitational Tournament.

#3 Alex Fudge

Forward • 6-8 • 200 • 05/06/03 • Florida/USA • Rookie

40 vs. LAC 12/20/23

											-						
	GP	GS	PPG	RPG	APG	SPC		3PG	MP	_	FG%	3FC		FT%		2023-24 HIGHS	CAREER HIGHS
		0		0.8	0.0	0.50	_	0.00	6.7	_	.400	.20	_	1.000	PTS	11 at OKC 4/14/24	11 at OKC 4/14/24
Career	6	0	2.5	0.8	0.0	0.50) (0.00	6.7		.400	.20	00	1.000	FGM	5 at OKC 4/14/24	5 at OKC 4/14/24
TIMES															FGA	9 at OKC 4/14/24	9 at OKC 4/14/24
RECORDING	2023-24 6 0 Career 6 0 MES CORDING POINTS 10+ 2023-24 1 Career 1 CENT GAMES DPPONENT W/L MIN 4/14 at OKC L 18:55 4/10 at MIA W 4/9 at CHA W 4/7 vs. HOU W			30+	REB	AST		BLK	ST						3FGM	1 at OKC 4/14/24	1 at OKC 4/14/24
2022.24	GP GS PP				10+	10+		3+	3+	•	DBL-E		TP	L-DBL	3FGA	3 at OKC 4/14/24	3 at OKC 4/14/24
	1								1						FTM	2 at OKC 11/30/23	2 at OKC 11/30/23
									- 1						FTA	2 at OKC 11/30/23	2 at OKC 11/30/23
2023-24 6 0 2.5 Career 6 0 2.5 IMES ECORDING POINTS 10+ 20+ 2023-24 1 Career 1 ECENT GAMES OPPONENT W/L MIN FG-4 4/14 at OKC L 18:55 5-9 4/10 at MIA W 4/9 at CHA W 4/7 vs. HOU W		FO 4	0D 4	ET A	O.D.	DD	TD		DE	ОТ	TO	DO.	DTO	OREB	2 at OKC 4/14/24	2 at OKC 4/14/24	
ECENT GAMES OPPONENT W/L MIN				3P-A 1-3	FT-A 0-0	OR	DR	TR	A 0	PF 1	ST 3	TO	BS 0	PTS 11	DREB	1 vs. DET 4/12/24	1 vs. DET 4/12/24
	i			0-0	0-0	0	1	1	0	0	0	1	0	0	TREB	2 at OKC 4/14/24	2 at OKC 4/14/24
	W	0.00	00	00		active -	G Lea	aue Tw		V		'		1 0	ASTS	-	-
	W					DNP -				,					STLS	3 at OKC 4/14/24	3 at OKC 4/14/24
4/7 vs. HOU W						DNP -	Coach	's Deci	sion						BLKS		-
nactive - G Leagı									on the	seas	on.				MINS	19 at OKC 4/14/24	19 at OKC 4/14/24

2023-24 SEASON: N/A

NOTES: Signed to a Two-Way contract by DAL (3/4/24)... joined the Mavericks after beginning the 2023-24 season with the G League's South Bay Lakers, where he averaged 7.8 points (.467 FG%), 5.1 rebounds, 0.6 assists, 0.9 steals, 1.6 blocks and 17.3 minutes in 18 total games...played one season at Louisiana State University, where he averaged 3.3 points, 3.2 rebounds and 0.8 steals per game in 29 games (1 start) his freshman year before transferring to the University of Florida for his sophomore season where he averaged 5.8 points, 4.5 rebounds and 0.8 blocks in 32 games (11 starts) with the Gators...won the inaugural 2023 NBA In-Season Tournament with the Los Angeles Lakers.

45 at SAS 3/15/23



#21 Daniel Gafford Center • 6-10 • 234 • 10/01/98 • Arkansas/USA • 4 Years Pro GP PPG APG SPG BPG MPG 3FG% GS **RPG** 2023-24 HIGHS **CAREER HIGHS** 2023-24 74 66 11.0 7.6 1.6 0.88 2.07 24.5 .000 .674 .725 PTS 26 2 times (@ CHA, 4/9/24) 26 2 times (@ CHA, 4/9/24) 321 184 8.7 5.4 1.0 0.52 1.50 19.5 .711 .000 .668 Career FGM 12 at CHA 4/9/24 12 at CHA 4/9/24 TIMES 14 vs. ORL 3/31/23 FGA 13 3 times (vs. WAS, 2/12/24) RECORDING POINTS RER ΔST RI K STL 3FGM 10+ 20+ 30+ 10+ 10+ 3+ DBL-DBL TPL-DBL 3FGA 1 vs. CHI 3/29/22 2023-24 17 FTM 6 at PHX 12/17/23 9 at ATL 4/5/23 137 10 40 61 35 Career FTA 8 at SAS 1/29/24 10 2 times (@ CHA, 12/2/22) RECENT GAMES ORFB 8 at SAS 1/29/24 8 at SAS 1/29/24 W/L MIN FG-A 3P-A FT-A OR DR TR ST TO BS PTS **OPPONENT** DREB 11 2 times (vs. GSW, 4/5/24) 11 2 times (vs. GSW, 4/5/24) 4/14 at OKC Inactive - Injury TREB 17 2 times (vs. WAS, 2/12/24) 17 2 times (vs. WAS, 2/12/24) 4/12 vs. DET 11:57 3-4 0 2 2 6 **ASTS** 4/10 at MIA W 25:43 6-6 0-0 0-0 0 5 3 0 0 12 5 3 times (vs. GSW, 4/5/24) 5 4 times (vs. GSW, 4/5/24) 3 4/9 at CHA W 24:45 12-12 0-0 2-4 5 0 26 STLS 4 2 times (vs. TOR, 12/27/23) 4 3 times (vs. TOR, 12/27/23) 4/7 vs. HOU W 16:19 3-3 0-0 0-1 0 1 0 5 0 2 6 **BLKS** 7 vs. GSW 3/13/24 8 at OKC 11/26/21 Injury List — Missed 2 games due to Left Ankle; Left Ankle Sprain (10/30 through 11/1/23); Missed 1 game due to Right Hip MINS 37 at IND 1/10/24 37 at IND 1/10/24 (12/11); Missed 2 games due to Concussion (1/18 through 1/20/24); Missed 1 game due to Right Elbow; Soreness (4/14)

2023-24 SEASON: Appeared in 29 games this season for the Mavericks, averaging 11.2 points, 6.9 rebounds, 1.6 assists, 0.7 steals and 1.9 blocks per game...with 19 points in his debut with Dallas, Gafford recorded the second-most points scored in a debut game while coming off the bench in franchise history...recorded 16 points, 17 rebounds, two assists, two steals and five blocks vs. WAS (2/12/24), his third career 15-15...his 14 rebounds in the first half vs. WAS (2/14/24) is the most rebounds in a half since 2018 (DeAndre Jordan, 14 vs. LAC, 12/2/18)...recorded five blocks and two steals vs. WAS (2/14/24) is the most rebounds in a half since 2018 (DeAndre Jordan, 14 vs. LAC, 12/2/18)...recorded five blocks and two steals vs. WAS (2/14/24) is the most rebounds in a half since 2018 (DeAndre Jordan, 14 vs. LAC, 12/2/18)...recorded five blocks and two steals vs. WAS (2/14/24) is the most rebounds in a half since 2018 (DeAndre Jordan, 14 vs. LAC, 12/2/18)...recorded five blocks and two steals vs. WAS (2/14/24) is the most rebounds in a half since 2018 (DeAndre Jordan, 14 vs. LAC, 12/2/18)...recorded five blocks and two steals vs. WAS (2/14/24) is the most rebounds in a half since 2018 (DeAndre Jordan, 14 vs. LAC, 12/2/18)...recorded five blocks and two steals vs. WAS (2/14/24) is the most rebounds in a half since 2018 (DeAndre Jordan, 14 vs. LAC, 12/2/18)...recorded five blocks and two steals vs. WAS (2/14/24) is the most rebounds in a half since 2018 (DeAndre Jordan, 14 vs. LAC, 12/2/18)...recorded five blocks and two steals vs. WAS (2/14/24) is the most rebounds in the first half vs. WAS (2/14/24) is the most rebounds in the first half vs. WAS (2/14/24) is the most rebounds in the first half vs. WAS (2/14/24) is the most rebounds in the first half vs. WAS (2/14/24) is the most rebounds in the first half vs. WAS (2/14/24) is the most rebounds in the first half vs. WAS (2/14/24) is the most rebounds in the first half vs. WAS (2/14/24) is the most rebounds in the first half vs. WAS (2/14/24) is the most rebounds in the first half vs. WAS (2/14/24) is the most rebounds in the first half vs. WAS (2/14/24) is the most rebounds in the first half vs. WAS (2/14/24) is the most rebounds in the first half vs. WAS (2/14/24) is the most rebounds in the first half vs. WAS (2/14/24) is the most rebounds in the first half vs. WAS (2/14/24) is the most rebounds in the first half vs. WAS (2/14/24) is the most rebounds in the first ha first time in five years a Maverick has done so...notched his second career double-double with at least 15 points and 10 rebounds on perfect shooting from the field (3/5/24)...set a franchise record for most consecutive field goals made with 18 straight makes from the field, after going 7-of-7 at DET (3/9/24)... extended that franchise record for most consecutive field games made after going 9-of-9 at CHI (3/11/24) with 28, the longest streak in the play-by-play era (since 1996-97)...ended the streak with 33 consecutive made after missing his first shot at OKC (3/14/24)...recorded a Mavericks-high in points with 24 vs. UTA (3/21/24), going 10-of-11 from the field...recorded the second-ever instance of at least 10 points, 10 rebounds, five assists, two steals and five blocks in Mavericks history (Dirk Nowitzki, 11/3/09) after notching 13 points, 11 rebounds, five assists, two steals and five blocks at UTA (3/25/24)...went 12-of-12 at CHA (4/9/24) to set the franchise record for most field goals made in a game without a miss...became the first player in the play-by-play era with multiple streaks with at least 20 consecutive field goal makes after recording his 22nd consecutive FGM at MIA (4/10/23)...led the league in field goal

NOTES: Acquired by DAL from WAS as part of a three-team deal that sent C Richaun Holmes and a 2024 first-round pick from Oklahoma City to Washington, and a 2028 first-round pick swap from Dallas to Oklahoma City (2/8/24)...selected by Chicago with the 38th overall pick in the 2019 NBA Draft, becoming one of two players from Arkansas to be drafted to the NBA since 10 years prior (2015, Bobby Portis)...played two seasons at Arkansas (2017-19), earning First-Team All-SEC team and 2019 SEC All-Defensive Team...during the 2021 NBA playoffs, Daniel Gafford broke the all-time record for field goal percentage (minimum 15 shot attempts) with an 84.6 FG% against Philadelphia. Gafford shot 22-for-26 on field goals, topping 11 points in four of the five games...recorded the fourth-highest field goal percentage in NBA history (min. 300 FGA) (.732 field goal percentage in 2022-23).

#8 Josh Green Guard/Forward • 6-6 • 210 • 11/16/00 • Arizona/Australia • 3 Years Pro SPG GP GS PPG **RPG APG** BPG MPG FG% 3FG% FT% **CAREER HIGHS** 2023-24 HIGHS .385 2023-24 57 33 8.2 3.2 2.3 0.82 0.16 26.4 .479 .684 PTS 21 at ATL 1/26/24 29 at UTA 2/6/23 62 6.4 1.5 0.67 0.14 20.3 .503 375 .689 Career **FGM** 8 3 times (@ MIN, 1/31/24) 10 2 times (vs. MEM, 3/13/23) TIMES FGA 13 at MIN 1/31/24 18 at SAS 3/15/23 RECORDING **POINTS** REB AST BLK STL 3FGM 4 4 times (@ PHI, 2/5/24) 6 vs. DEN 11/20/22 10+ 20+ 30+ 10+ 10+ 3+ DBL-DBI TPL-DBL 3FGA 8 vs. MIL 2/3/24 8 2 times (vs. MIL, 2/3/24) 2023-24 FTM 4 2 times (@ DET, 3/9/24) 6 at UTA 2/6/23 2 9 52 9 Career FTA 6 2 times (vs. NOP, 1/15/24) 6 3 times (vs. NOP, 1/15/24) RECENT GAMES **OREB** 3 vs. PHX 1/24/24 6 vs. SAC 3/5/22 **OPPONENT** PTS W/L MIN FG-A 3P-A FT-A OR DR TR A PF ST TO BS DREB 9 vs. MIL 2/3/24 9 vs. MIL 2/3/24 4/14 at OKC 31:17 1-8 0-4 2-2 3 3 0 0 0 4 1 2 TREB 9 vs. MIL 2/3/24 12 vs. SAC 3/5/22 23:16 2-6 0-3 0-0 0 4/12 vs. DET 0 1-5 ASTS 10 at POR 12/27/21 4/10 at MIA W 13:45 0-0 3 4 2 0 3 5 7 times (vs. PHX, 2/22/24) 1-3 4/9 at CHA W Inactive - Injury STLS 4 at CLE 2/27/24 4 3 times (@ CLE, 2/27/24) 2 2 times (@ HOU, 3/11/22) 4/7 vs. HOU W Inactive - Injury BI KS 1 9 times (vs. MIA, 3/7/24)

Injury List — Missed 13 games due to Right Elbow; Sprain (12/2 through 12/27/23); Missed 1 game due to Illness (1/17); Missed 12 games due to Right Ankle; Sprain (3/17 through 4/9/24)

2023-24 SEASON: Scored 11 points (3-5 FG, 2-2 3FG, 3-4 FT) against the Spurs (10/25/23) in the season opener, the most points he has scored to open a season...recorded 12 points against the Grizzlies (10/30/23), marking the first time in his career he has scored double-digit points in the first two of the first three games of a season...converted three 3-pointers against the Nuggets (11/3/23), tying for second-most in a game in his career (career-high, 6)...recorded at least one 3-pointer in eight consecutive games after hitting a three at NOP (11/12/23), tying the longest streak of games in his career with a made three (8 games, 1/18/23-2/2/23)...notched 18 points at GSW (12/30/23)...recorded 14 points, five rebounds and five assists vs. POR (1/5/24), the second 10-5-5 game of his career...tied his secondhighest points this season vs. NYK (1/11/24) with 18 points...recorded a season-high 21 points at ATL (1/26/24)...recorded 20 points vs. MIL (2/3/34) and 20 points at PHI (2/5/24), marking the second time in his career he has recorded at least 20 points in back-to-back games (3-game streak, 3/11/23-3/15/23).

MINS

38 vs. MIL 2/3/24

NOTES: Selected by DAL in the first round (18th overall pick) of the 2020 NBA Draft...dished out 10 assists at POR (12/27/21), becoming the third-youngest player in franchise history (21 years, 41 days) to hand out 10+ assists (Luka Dončić, 19 years, 293 days; Dennis Smith Jr., 19 years, 327 days)...competed with the Australian national team at the 2020 Olympic Games in Tokyo, winning a bronze medal (the country's first-ever Olympic medal in men's basketball) and the 2023 FIBA World Cup...in lone season at Arizona, averaged 12.0 points, 4.6 rebounds, 2.6 assists and 1.5 steals in 30 games (all starts) while shooting 36.1% (30-83 3FG) from 3-point range...recorded a team-high 46 steals, the sixth-most by an Arizona freshman ever...ranked sixth in the PAC-12 in steals per game...born in Sydney to Australian mother Cahla and American-born father Delmas...both parents played professional basketball in Australia...brother, Jay Green, plays basketball at Northern Arizona...played Australian rules football, basketball, rugby, soccerland swimming growing up.

DALLAS **MAVERICKS**

#10 Tim Hardaway Jr. Guard • 6-5 • 205 • 03/16/92 • Michigan/USA • 10 Years Pro PPG APG BPG CAREER HIGHS **RPG SPG** 3FG% 2023-24 HIGHS 2023-24 79 12 14.4 3.2 1.8 0.53 0.08 26.8 .402 .353 .852 PTS 41 vs. NOP 1/15/24 42 at DET 4/29/21 736 345 14.0 2.9 1.9 0.62 0.14 27.3 .418 .360 .812 Career FGM 11 4 times (vs. ORL, 1/29/24) 14 2 times (vs. MIN, 3/23/18) TIMES 23 vs. NOP 1/15/24 27 vs. TOR 11/22/17 FGA RECORDING AST RI K **POINTS** RFR STL 3FGM 9 vs. NOP 1/15/24 10 at MIA 5/4/21 10+ 20+ 30+ 10+ 10+ 3+ **DBL-DBL** TPL-DBL 15 2 times (vs. NOP, 1/15/24) 3FGA 18 at MIA 5/4/21 2023-24 17 6 10 vs. NOP 1/15/24 FTM 16 at ATL 11/7/18 498 177 29 26 Career FTA 11 vs. ORL 1/29/24 20 at ATL 11/7/18 RECENT GAMES ORFR 2 3 times (@ LAL, 1/17/24) 4 vs. LAC 1/22/23 W/L MIN FG-A 3P-A FT-A OR DR TR PF ST TO BS PTS OPPONENT Α DREB 9 at NOP 11/12/23 10 3 times (@ PHX, 8/2/20) 4/14 at OKC 19:40 1-9 1-6 0-0 0 3 0 0 3 TREB 9 2 times (@ OKC, 3/14/24) 11 at ORL 11/8/17 4/12 vs. DET 15:42 3-6 1-3 1-2 0 0 0 0 8 **ASTS** 4/10 at MIA W 18:21 2-8 1-6 0-0 1 0 0 0 5 6 at SAC 3/26/24 8 4 times (vs. MIL, 12/1/18) 4/9 at CHA W 22:37 6-10 3-7 0-0 0 0 15 STLS 3 26 times (@ UTA, 3/25/24) 4 3 2 times (@ UTA, 3/25/24) 4/7 vs. HOU W 17:36 2-6 1-4 0-0 0 1 0 2 0 0 0 5 **BLKS** 1 6 times (@ SAC, 3/26/24) 2 8 times (@ MEM, 3/11/23) Injury List — Missed 3 games due to Back; Spasms (12/1 through 12/2/23; 12/11) MINS 41 vs. NOP 1/15/24 58 vs. NYK 1/29/17

2023-24 SEASON: Recorded 17 points (5-14 FG, 3-103FG, 4-4 FT), six rebounds and four assists in the season opener against the Spurs (10/25/23), the third-most points he has scored in a season opener (31 points, 2018-19; 21, 2016-17)...notched at least 17 points in the first three game of the season, only the second time in his career (2018-19) he has done so...converted three 3-pointers against the Grizzlies (10/30/23), surpassing Jason Kidd for fifth on the Mavericks All-Time list for 3-pointers made with 778...converted at least four 3-pointers in three consecutive games (11/5/23-11/8/23), the second time in his career he has done so...recorded three 3-pointers at NOP (11/12/23), totaling 1,500 made 3-pointers in his career...notched 31 points (11-20 FG, 7-11 3FG, 2-5 FT) at WAS (11/15/23), which is his third-most points scored in a game coming off the bench...recorded 22 points in the first half at WAS (11/15/23), his most points scored in the first half coming off the bench...recorded 32 points vs. LAL (12/12/23), his second-most points scored in a game off the bench...tied his second-most points off the bench with 32 points at MIN (12/28/23)...recorded 32 points vs. NYK (1/11/24)...set a new season-high with 41 points vs. NOP (1/15/24), one point shy of his career-high and tied for his second-most 3-pointers in a game with nine...recorded 36 points vs. ORL (1/31/24), the second-highest scoring game of the season, and recording such on 11-17 shooting percentage marked his second-most efficient 35-point performance...went 3-of-6 from deep at HOU (3/31/24), notching his 200th 3-pointer of the season for the fourth season in the past five years with at least 200 3-pointers.

NOTES: Signed by DAL (8/9/21)...acquired by DAL with Kristaps Porzingis, Courtney Lee and Trey Burke from NYK in exchange for Dennis Smith Jr., DeAndre Jordan, Wesley Matthews and two future firstround picks (1/31/19)...knocked down a career-high 10 3-pointers (10-18 3FG) at MIA (5/4/21), tying the Mavericks franchise record...scored a career-high 42 points at DET (4/29/21)...hit 120+ 3-pointers in eight of his 10 NBA seasons, including a career-high 212 triples (212-550 3FG) in 2022-23...NBA All-Rookie First Team (2014)...was selected 24th overall by NYK in 2013 after his junior season at Michigan...helped the Wolverines reach the NCAA title game in 2013...First Team All-Big Ten (2013)...Third Team All-Big Ten (2012)...Big Ten All-Freshman Team (2011)...son of Hall of Famer Tim Hardaway Sr., who played for DAL in 2001-02 (they became the first father/son combo to play for the Mavericks)...full name is Timothy Duane Hardaway Jr.

#1 Jaden Hardy Guard • 6-4 • 198 • 07/05/02 • NBA G League Ignite/USA • 1 Year Pro MPG GP GS PPG **RPG** APG SPG BPG FG% 3FG% **CAREER HIGHS** FT% 2023-24 HIGHS 13.6 2023-24 73 18 1.5 0.30 0.05 .407 .362 .776 PTS 25 vs. DET 4/12/24 29 at UTA 2/6/23 12 7 9 1.4 0.32 0.09 14.0 .420 379 .800 Career **FGM** 9 vs DFT 4/12/24 11 vs SAS 4/9/23 TIMES FGA 19 vs. DET 4/12/24 25 vs. MEM 3/13/23 RECORDING **POINTS** REB AST BLK STL 3FGM 6 vs. GSW 3/22/23 5 3 times (@ UTA, 1/1/24) 10+ 20+ 30+ 10+ DBL-DBI TPL-DBL 10+ 3+ 3FGA 12 at HOU 12/22/23 15 vs. MEM 3/13/23 2023-24 18 FTM 7 vs. CHA 11/5/23 9 2 times (@ SAS, 3/15/23) 11 2 34 Career FTA 8 vs. CHA 11/5/23 10 at SAS 3/15/23 RECENT GAMES **OREB** 2 5 times (vs. SAC, 1/27/24) 2 8 times (vs. SAC, 1/27/24) **OPPONENT** PTS W/L MIN FG-A 3P-A FT-A OR DR TR PF ST TO BS DREB 7 2 times (vs. POR, 1/5/24) 7 vs. POR 1/5/24 4/14 at OKC 28:51 4-14 1-4 0-0 0 4 4 3 5 4 0 9 2 TREB 9 vs. POR 1/5/24 9 vs. POR 1/5/24 28:31 9-19 2-6 4 25 4/12 vs. DET 5-6 6 0 ASTS 9 vs. POR 1/5/24 9 vs. POR 1/5/24 4/10 at MIA W 1:57 0-1 0-0 0-0 0 1 1 0 1 0 0 4/9 at CHA W 13:15 1-1 0-0 1-2 2 2 0 3 STLS 3 vs. SAS 12/23/23 3 2 times (vs. SAS, 12/23/23) 0 4/7 vs. HOU W 6:29 0-0 0-0 4-4 0 0 0 4 BI KS 1 4 times (vs. SAS, 2/14/24) 1 11 times (vs. SAS, 2/14/24) DNP - Coach's Decision — 8 on the season. MINS 34 at MEM 12/11/23 41 vs. MEM 3/13/23

2023-24 SEASON: Recorded 14 points against the Charlotte Hornets (11/5/23), his 10th-most points scored in a game coming off the bench...notched 11 points (5-8 FG, 1-2 3FG, 0-1 FT) to tie for his 12thmost points scored in a game coming off the bench...recorded 19 points at MEM (12/11/23)...tied a season-high 19 points vs. POR (1/5/24) as well as setting a new career-high in rebounds and assists with nine in both categories...notched a then-season-high 20 points vs. ORL (1/31/24) and doing so on 8-of-9 shooting...recorded 13 points vs. SAS (2/14/24), his 16th double-figure scoring game this season, tying for his most in a season in his career...recorded a season-high 25 points off the bench vs. DET (4/12/24).

NOTES: Selected by Sacramento in the second round (37th overall pick) of the 2022 NBA Draft...draft rights traded to Dallas for a 2024 second-round pick and a 2028 second-round pick...spent one season with the NBA G League Ignite, where he recorded two 30-point games and 13 20-point games while leading the Ignite in scoring in 12 games...named ESPN's top guard and the No. 2 player overall in the class of 2021...was unable to complete his senior season of basketball due to the COVID-19 pandemic, but was still named a 2021 McDonald's High School All-American and selected to the 2021 USA Nike Hoop Summit Team...averaged 30.4 points, 9.1 rebounds and 8.4 assists as a junior at Coronado High School in Henderson, Nevada.

#11 Kyrie Irving

Guard • 6-2 • 191 • 03/23/92 • Duke/USA • 12 Years Pro

" · · · · · · · · · · · · · · · · · · ·	9												Oddid	0 2 101 00/20/02	Bano, 6 67 1 12 1 6 and
	GP	GS	PPG	RPG	APG	SPG		MPG			FG%	FT%		2023-24 HIGHS	CAREER HIGHS
2023-24	58	58	25.6	5.0	5.2	1.28		35.0		_	.411	.905	PTS	48 vs. HOU 4/7/24	60 at ORL 3/15/22
Career	729	729	23.6	4.0	5.7	1.31	0.43	34.4	.474		.393	.886	FGM	16 at MIL 11/18/23	20 2 times (@ ORL, 3/15/22)
TIMES								l					FGA	29 at MIL 11/18/23	36 vs. POR 1/28/15
RECORDING	POIN		20.	20.	REB	AST	BLK	STL	DDI	DDI	TD	LDDI	3FGM	7 at NOP 11/12/23	11 vs. POR 1/28/15
2023-24	10 58		20+ 46	30+ 13	10+	10+ 5	3+	3+	DBI	-DBL	IP	L-DBL	3FGA	14 vs. NOP 1/13/24	19 vs. POR 1/28/15
Career	69	_	500	162	13	65	11	106		72		3	FTM	15 vs. HOU 4/7/24	17 vs. IND 2/10/21
			000	102	10			11 100 12 3		FTA	17 vs. HOU 4/7/24	17 2 times (vs. HOU, 4/7/24)			
RECENT GAMES OPPONENT		BAIN	FG-A	3P-A	FT-A	OR	DR TR		PF S1	т о	D.C.	PTS	OREB	5 vs. MIN 1/7/24	5 2 times (vs. MIN, 1/7/24)
4/14 at OKC	W/L	MIN	FG-A	3P-A	FI-A		ctive - Iniun		PF 3	TO	В	PIS	DREB	9 vs. POR 1/5/24	10 3 times (@ DET, 11/2/19)
4/12 vs. DET	i i						ctive - Injury						TREB	9 4 times (vs. SAS, 2/14/24)	11 8 times (vs. LAL, 2/26/23)
4/10 at MIA	W	37:04	10-15	5-8	0-0	0	3 3	4	2 2	1	0	25	ASTS	12 at OKC 3/14/24	18 vs. TOR 1/16/19
4/9 at CHA	W	37:18	6-15	2-8	4-5	2	6 8	9	3 2	2	3	18	STLS	4 2 times (vs. MEM, 1/9/24)	8 vs. MIA 1/21/19
4/7 vs. HOU	W	44:43	15-25	3-8	15-17	0	7 7	2	1 1	2	0	48	BLKS	3 at CHA 4/9/24	4 3 times (vs. CHA, 12/7/22)
Iniury List — Miss	ed 3 gar	mes due	to Left Fo	ot: Sprair	(10/30 th	rough 11	/1/23: 11/1	5): Misse	d 1 game	due to	Right Fo	oot:	MINIC	45 LIOU 4/7/04	40 -4 01 5 4/00/04

Soreness (12/2); Missed 12 games due to Right Heel; Contusion (12/11 through 12/30/23); Missed 7 games due to Right Thumb; Sprain (1/24 through 2/3/24; 2/6); Missed 2 games due to Left Hamstring; Soreness (4/12 through 4/14/24)

2023-24: Notched 10 assists against the Charlotte Hornets (11/5/23), tying his career-high assists in a game as a Maverick...recorded 10 assists against the Orlando Magic (11/6/23), just the ninth time in his career that he has had back-to-back double-digit assist games and ties for his second-longest streak of double-digit assists...recorded 18 points (6-14 FG, 2-6 3FG, 4-4 FT) and 10 assists against the Hornets

(11/5/23) and 21 points (8-20 FG, 2-6 3FG, 3-5 FT) and 10 assists against the Magic (11/6/23), which is just the 11th time in his career he has recorded back-to-back double-doubles...converted four free throws against the Nets (10/27/23) to eclipse 2,600 made free throws in his career...recorded a season-high 35 points at NOP (11/12/23), including seven 3-pointers, tied for ninth-most 3-pointers in a game in his career...notched 33 points in the second half at MIL (11/18/23), his third-highest scoring half of his career...garnered a season-high nine rebounds at UTA (1/1/24)...followed up with a season-high-tying nine rebounds vs. POR (1/3/24) (1/5/24) to record three consecutive games with nine rebounds, the first time in his career doing so...notched eight rebounds vs. MEM (1/9/24) for his fifth consecutive game with eight-or-more rebounds...recorded 44 points (12-26 FG, 6-10 3FG, 8-9 FT), four rebounds and 10 assists vs. NYK (1/11/24), his then-career-high points in a game as a Maverick...became the second player in Mavericks history to record at least 40 points and 10 assists in a game (Luka Dončić) (44-10, vs. NYK, 1/11/24), his second career 40-point double-double with points and assists...recorded his second career game-winning buzzer beater vs. DEN (3/17/24), the first in franchise history against a defending champion in at least the last 25 years...recorded his fourth dunk of the season vs. UTA (3/21/24), tying for his most in a season since 2014-15...eclipsed 17,000 career points after recording 30 points at SAC (3/29/24)...recorded a Mavericks-high 48 points vs. HOU (4/7/24), making him the sixth player in franchise history to have at least 48 points in a game (Dirk Nowitzki, Jamal Mashburn, Jim Jackson, Luka Dončić and Mark Aguirre).

NOTES: Acquired by DAL with Markieff Morris from BKN in exchange for Spencer Dinwiddie, Dorian Finney-Smith, a 2029 first-round pick and two second-round picks (2/6/23)...member of the Cavaliers' 2016 NBA championship team...eight-time All-Star (2013-15; 2017-19; 2021, 2023); started alongside Dončić for Team LeBron at the 2023 NBA All-Star Game in Salt Lake City (it was the first time in team history that DAL had 2 All-Star starters) and posted a franchise-record 32 points, surpassing the 29 points Rolando Blackman scored in the 1987 NBA All-Star Game....All-NBA Second Team (2019)...two-time All-NBA Third Team (2015, 2021)...won a gold medal competing for Team USA at the 2016 Olympic Games in Rio and the 2014 World Cup in Spain...named 2014 USA Basketball Male Athlete of the Year and 2014 FIBA World Cup MVP...NBA All-Star Game MVP (2014)...member of 50-40-90 club (2021)...NBA Rookie of the Year (2012)...NBA Three-Point Contest champion (2013)...selected by CLE with the first overall pick in the 2011 NBA Draft...played lone collegiate season at Duke in 2010-11, where he was limited to 11 games due to a right toe injury...returned for the NCAA Tournament and helped the Blue Devils advance to the Sweet Sixteen before declaring for the NBA Draft following the season...born in Melbourne, Australia, and holds dual American and Australian citizenship...father, Drederick Irving, played college basketball at Boston University alongside Shawn Teaque (father of Jeff and Marquis Teaque) and under coach Rick Piting, before going on to play professionally in Australia for the Bulleen Boomers in the SEABL...full name is Kyrie Andrew Irving.

#55 Derrick Jones Jr.

Forward • 6-6 • 210 • 02/15/97 • UNLV/USA • 7 Years Pro

	GP	GS		_	APG	SPO		PG	MPC		FG%		G%	FT%		2023-24 HIGHS	CAREER HIGHS
2023-24	76	66	8.6	3.3	1.0	0.70		.67	23.5	_	.483	_	43	.713	PTS	24 2 times (vs. NOP, 1/13/24)	25 at LAC 2/5/20
Career	420	163	6.7	3.3	0.7	0.6	3 0.	.67	19.6	j	.502	.3	16	.706	FGM	9 at PHX 12/25/23	10 2 times (vs. CHA, 3/11/20)
TIMES															FGA	18 at PHX 12/25/23	18 at PHX 12/25/23
RECORDING	POIN		00.	00:	REB	AST	BL	_	STL	4	DD1 0		TDI	201	3FGM	6 vs. OKC 12/2/23	6 vs. OKC 12/2/23
2023-24	10· 28		20+ 6	30+	10+	10+	3-		3+		DBL-D	BL	IPL	DBL	3FGA	12 vs. OKC 12/2/23	12 vs. OKC 12/2/23
Career	10		8		6	-	2		17	-	2				FTM	8 at MIN 12/28/23	9 at SAC 2/7/20
			U		0				- 17	_					FTA	8 at MIN 12/28/23	14 at SAC 2/7/20
RECENT GAMES		- Addad	F0.4	0D 4	er A	OD.	DD.	TD		DE	ОТ	TO	D0	DTO	OREB	6 vs. DEN 3/17/24	7 vs. MIN 12/30/18
OPPONENT 4/14 at OKC	W/L	MIN	FG-A	3P-A	FT-A	OR	DR ND - Inj	TR	Α	PF	ST	TO	BS	PTS	DREB	6 6 times (@ TOR, 2/28/24)	10 vs. SAS 1/15/20
4/12 vs. DET	ì	13:56	6 1-2	0-0	1-2	0	1	1	3	1	0	2	0	3	TREB	10 2 times (vs. MIN, 1/7/24)	14 at LAL 12/10/18
4/10 at MIA	W	25:46		1-5	1-2	2	0	2	0	3	2	0	2	12	ASTS	4 at POR 12/16/23	4 7 times (@ POR, 12/16/23)
4/9 at CHA	W	24:27	7 4-8	1-5	0-0	2	1	3	3	2	0	0	1	9	STLS	4 at DET 3/9/24	5 2 times (@ GSW, 1/1/21)
4/7 vs. HOU	W	25:33	3-4	2-3	2-2	0	2	2	0	5	1	1	0	10	BLKS	3 5 times (vs. GSW, 4/5/24)	4 2 times (@ BKN, 12/4/21)
Injury List — Miss													(1/15)	; Missed	MINS	39 vs. LAC 12/20/23	39 vs. LAC 12/20/23

3 games due to Left Wrist; Sprain (1/27 through 1/31/24); Missed 1 game due to Left Shoulder; Sprain (4/14)

2023-24: Recorded 22 points (7-10 FG, 4-6 3FG, 4-6 FT) against the Memphis Grizzlies (10/30/23), the fourth-most points scored in a game in his career... his four threes against Memphis (10/30/23) ties for his second-most threes in a game...scored 17 points against the Bulls (11/1/23), the second time in his career he has scored at least 17 points in back-to-back games in his career...recorded 11 points and 10 rebounds against the Los Angeles Clippers (11/10/23), his first career double-double...recorded his fourth-career 20-point game at WAS (11/15/23), marking the second time in his career he has recorded two 20-point games in a season ... recorded 24 points (8-15 FG, 6-12 3FG, 2-2 FT), his second-most points in a game in Jones Jr.'s career ... notched 15 points in three consecutive games for the first time in his career (15, vs. HOU, 11/28/23; 16, vs. MEM, 12/1/23; 24, vs. OKC, 12/2/23)...notched his third 20-point game in a season vs. OKC (12/2/23), the most 20-point games in a season in his career (three)...recorded a career-high six threes vs. OKC (12/2/3)...recorded back-to-back games with four-or-more 3-pointers for the first time in his career (4 vs. MEM, 12/1/33), so vs. MEM, 12/1/33)...recorded back-to-back games with four-or-more 3-pointers for the first time in his career (4 vs. MEM, 12/1/33), so vs. MEM, 12/1/33), his ninth 15-point game this season, surpassing his previous most 15-point games in a season (8, 2019-20)...recorded his second career double-double vs. MIN (1/7/24)...tied a season-high points with 24 (8-10 FG, 3-5 3FG, 5-5 FT) vs. NOP (1/13/24).

NOTES: Signed as a free agent by DAL (8/18/23)...Holds career averages of 6.3 points, 3.2 rebounds and 18.7 minutes in 344 career NBA games (97 starts) over seven seasons with Phoenix, Miami, Portland and Chicago...Has shot 50.8% (800-1,576 FG) from the field and 70.5% (391-555 FT) from the free throw line in his career...Appeared in 15 playoff games with Miami in 2020 during the Heat's postseason run to the NBA Finals...Won 2020 AT&T Slam Dunk contest at NBA All-Star Weekend...Signed as an undrafted free agent in 2016 after one season at UNLV.



#42 Maxi Kleber Forward/Center • 6-10 • 240 • 01/29/92 • Bayern Munich/Germany • 6 Years Pro PPG APG BPG MPG GS **RPG SPG** 2023-24 HIGHS **CAREER HIGHS** 2023-24 43 4.4 3.3 1.6 0.40 0.70 20.3 .432 .348 PTS 21 vs. MIL 2/3/24 26 at ORL 2/21/20 406 147 6.7 4.5 1.1 0.42 0.89 22.6 .446 .357 .777 Career FGM 8 vs MII 2/3/24 10 at ORI 2/21/20 TIMES 14 vs. CHA 1/4/20 FGA 11 vs. MIL 2/3/24 RECORDING BLK RER **POINTS AST** STL 3FGM 4 vs. MIL 2/3/24 6 2 times (vs. CHI, 1/9/22) 10+ 20+ 30+ 10+ 10+ 3+ **DBL-DBL** TPL-DBL 3FGA 7 vs. MIL 2/3/24 12 vs. CHA 1/4/20 2023-24 FTM 6 vs. HOU 4/7/24 6 2 times (vs. HOU, 4/7/24) 101 18 34 6 Career 5 FTA 8 2 times (vs. HOU, 4/7/24) 8 3 times (vs. HOU, 4/7/24) RECENT GAMES **OREB** 4 at CHA 4/9/24 6 at OKC 12/31/19 W/L MIN FG-A 3P-A FT-A DR TR TO BS PTS OPPONENT DREB 9 vs. OKC 2/10/24 12 3 times (@ BOS, 3/13/22) 4/14 at OKC Inactive - Injury TREB 12 vs. OKC 2/10/24 14 3 times (vs. IND, 1/29/22) 4/12 vs. DET 11:12 2-2 0-0 3 3 **ASTS** 5 at PHI 2/5/24 4/10 at MIA W 20:20 1-1 0-0 2-2 2 0 0 0 6 at LAC 11/23/21 4 4/9 at CHA W 19:23 4-5 0-0 6 0 10 STLS 3 vs. UTA 3/21/24 2-3 4 vs. SAS 1/16/19 4/7 vs. HOU W 30:23 1-3 1-3 6-8 0 4 4 3 9 **BLKS** 4 at NYK 2/8/24 6 2 times (vs. SAS, 10/28/21) Injury List — Missed 36 games due to Right Small Toe; Dislocation (11/3 through 11/6/23; 11/10/23 through 1/11/24; 1/26; MINS 42 vs. OKC 2/2/22 34 vs. MIL 2/3/24

2023-24 SEASON: Converted two 3-pointers in the season opener against the Spurs (10/25/23), just the third time in his career he has hit multiple threes in the season opener...recorded a season-high 12 rebounds vs. OKC (2/10/24) alongside 12 points for his ninth career double-double.

NOTES: Signed to a contract extension by DAL (9/8/22)...led the NBA in games played in 2019-20 (74)...before signing with the Mavericks, spent the previous eight seasons playing professionally in Germany and Spain... in 37 Basketball Bundesliga (BBL) games for Germany's Bayern Munich in 2016-17, averaged 8.9 points, 5.3 rebounds and 1.2 blocks en route to being named a BBL All-Star, All-BBL Second Team and BBL Most Effective Player...Alì-Euro Cup Second Team (2017)...two-time BBL All-Star (2014, 2017)...not drafted by an NBA franchise...hails from Würzburg, Germany, the same hometown as Mavericks great Dirk Nowitzki...has played for the German national team in international competition...full name is Maximilian Kleber...last name pronounced CLEE-bah.

Guard • 6-6 • 185 • 07/15/00 • South Carolina/Canada • 1 Year Pro #9 AJ Lawson **RPG BPG MPG** FT% **CAREER HIGHS** 2023-24 HIGHS 2023-24 42 3.2 1.2 0.5 0.24 0.07 7.4 .446 .260 .652 0 PTS 17 vs. SAS 12/23/23 17 vs. SAS 12/23/23 0.4 .307 57 1.2 0.21 0.05 7.4 .461 .548 Career U 3.4 FGM 7 vs. SAS 12/23/23 7 vs. SAS 12/23/23 TIMES FGA 13 at OKC 4/14/24 13 at OKC 4/14/24 RECORDING **POINTS** REB **AST BLK** STL 3FGM 3 2 times (vs. SAS, 12/23/23) 3 2 times (vs. SAS, 12/23/23) 20+ 30+ DBL-DBL TPL-DBL 10+ 10+ 10+ 3+ 3+ 3FGA 7 vs. OKC 12/2/23 7 vs. OKC 12/2/23 2023-24 4 FTM 5 vs. POR 1/5/24 5 vs. POR 1/5/24 Career FTA 6 vs. POR 1/5/24 6 vs. POR 1/5/24 RECENT GAMES OREB 3 vs. SAS 12/23/23 3 2 times (vs. SAS, 12/23/23) **OPPONENT** MIN FG-A 3P-A FT-A OR DR TR PF ST TO BS PTS **DREB** 5 vs. DET 4/12/24 5 vs. DET 4/12/24 4/14 at OKC 23:32 5-13 0-5 2 2-2 4 5 1 0 0 12 **TRFB** 7 vs SAS 12/23/23 7 vs. SAS 12/23/23 4/12 vs. DET 21:49 1-6 0-2 0-0 0 0 0 W 0-0 0-0 0 0 0 **ASTS** 3 vs. SAS 12/23/23 3 vs. SAS 12/23/23 0-0 0 0 4/10 at MIA 1:57 0 1 4/9 at CHA W 3:52 1-2 0-0 0-0 0 0 0 0 0 0 2 STLS 4 at HOU 12/22/23 4 at HOU 12/22/23 4/7 vs. HQL W DNP - Coach's Decision 1 3 times (@ MIN, 1/31/24) BI KS 1 3 times (@ MIN, 1/31/24)

Inactive - G League Two-Way — 22 on the season.; DNP - Coach's Decision — 16 on the season.

2/6); Missed 2 games due to Right Small Toe; Dislocation; Nasal Fracture (2/14; 2/28); Missed 1 game due to Right Knee; Soreness (3/25); Missed 1 game due to Back; Spasms (4/5); Missed 1 game due to Low Back; Spasms (4/14)

2023-24 SEASON: Made his season debut vs. MEM (12/1/23)...tied a then-career-high 12 points vs. OKC (12/2/23)...recorded a career-high 17 points (7-10 FG, 3-4 3FG), a career-high seven-rebounds, three assists and two steals vs. SAS (12/23/23).

MINS

31 vs. SAS 12/23/23

31 vs. SAS 12/23/23

NOTES: Signed to a Multi-Year contract by DAL (3/3/24)... joined the Mavericks after being signed to a Two-Way contract by DAL (12/26/22) after beginning the 2022-23 season with the G League's College Park Skyhawks and lowa Wolves, where he averaged 19.9 points (.527 FG%), 6.3 rebounds, 2.2 assists, 1.6 steals and 33.5 minutes in 13 total games (all starts)...started all 5 games for the Mavericks at the 2022 NBA Summer League in Las Vegas, averaging a team-high 15.6 points (.519 FG%, .500 3FG%, .846 FT%), 6.0 rebounds and 1.4 assists in 29.6 minutes...was a three-year player at the University of South Carolina, where he totaled 1,153 points, 325 rebounds, 167 assists and 101 steals in 81 games (80 starts) for the Gamecocks...earned SEC All-Freshman Team honors in 2018-19 (13.4 ppg, 4.3 rpg, 2.9 apg, 1.1 spg) and Second Team All-SEC accolades as a junior in 2020-21 (16.6 ppg, 4.1 rpg, 1.2 apg, 1.5 spg)... is a Toronto native and has teamed with Mavericks center Dwight Powell on the Canadian national team...full name is Anthony Randolph "AJ" Lawson.



#2 Dereck Lively II

Center • 7-1 • 234 • 02/12/04 • Duke/USA • Rookie

	GP	GS	PPG	RPG	APG	SPG	BPG	MPG	FG%	3FG%	FT%		
2023-24	55	42	8.8	6.9	1.1	0.65	1.40	23.5	.747	.000	.506	PTS	2
Career	55	42	8.8	6.9	1.1	0.65	1.40	23.5	.747	.000	.506	FGM	1
TIMES RECORDING	POIN	ITS			REB	AST	BLK	STL				FGA 3FGM	1
	10-		20+	30+	10+	10+	3+	3+	DBL-D	BL	TPL-DBL	3FGA	1
2023-24	22	2	4		13		6	1	8				Ľ
Career	22	2	4		13		6	1	8			FTM	4
	_	•		•				•	•			FTA	9

RECENT GAMES			Inactive - Injury Inactive - Injury Inactive - Injury													
OPPONENT	W/L	MIN	Inactive - Injury Inactive - Injury													
4/14 at OKC	L	Inactive - Injury														
4/12 vs. DET	L	Inactive - Injury Inactive - Injury														
4/10 at MIA	W															
4/9 at CHA	W					ı	nactive	- Injury								
4/7 vs. HOU	W					l	nactive	- Injury								

Injury List — Missed 1 game due to Illness; Non-COVID (11/8); Missed 1 game due to Low Back; Contusion (11/25); Missed 9 games due to Left Ankle; Sprain (12/18 through 12/23/23; 1/5 through 1/13/24); Missed 1 game due to Nose; Broken (1/31): Missed 6 games due to Nasal; Fracture (2/3 through 2/12/24); Missed 1 game due to Right Knee; Soreness (4/2): Missed 7 games due to Right Knee Sprain (4/4 through 4/14/24)

Inactive - Personal — 1 on the season.

CAREER HIGHS 2023-24 HIGHS 22 at CHI 3/11/24 22 at CHI 3/11/24 11 at CHI 3/11/24 11 at CHI 3/11/24 12 at CHI 3/11/24 12 at CHI 3/11/24 1 2 times (@ NOP, 11/14/23) 1 2 times (@ NOP, 11/14/23) 4 2 times (vs. ORL, 1/29/24) 4 2 times (vs. ORL, 1/29/24) 9 2 times (vs. ORL, 1/29/24) 9 2 times (vs. ORL, 1/29/24) OREB 7 2 times (vs. NOP, 1/15/24) 7 2 times (vs. NOP, 1/15/24) DRFB 13 at GSW 12/30/23 13 at GSW 12/30/23 TRFB 16 2 times (@ MEM. 16 2 times (@ MEM. 12/11/23) 12/11/23) ASTS 6 vs. CHI 11/1/23 6 vs. CHI 11/1/23 STLS 4 at IND 2/25/24 4 at IND 2/25/24 **BLKS** 7 vs. OKC 12/2/23 7 vs. OKC 12/2/23 MINS 41 vs. ORL 1/29/24 41 vs. ORL 1/29/24

2023-24 SEASON: Recorded 16 points and 10 rebounds in his NBA debut (at SAS, 10/25/23), the first time a Mavericks rookie recorded a double-double coming off the bench in their debut and the 16 points off the bench is a new franchise record for a rookie debut...recorded 14 rebounds vs. CHA (11/5/23), the most in a game by a Mavericks rookie since Dončić in 2018-19...notched a block in nine consecutive games (10/25/23-11/12/23), the longest streak by a Mavericks rookie to start a season...notched 17 points at WAS (11/15/23)...recorded a then-career-high 20 points vs. OKC (12/2/23)...became the first rookie in NBA history in the shot clock era to record 20-plus points and 15-plus rebounds while shooting 100-percent from the field (20 points, 16 rebounds, 9-9 FG vs. OKC, 12/2/23)...recorded a career-high 16 rebounds vs OKC (12/2/23)...became the fourth time in franchise history that a rookie recorded at least 20 points and 15 rebounds in a game vs. OKC (12/2/23)...recorded seven blocks vs. OKC (12/2/23), the second Mavericks rookie to do so (7, Bernard James, 2/22/2013)...recorded 16 points and 16 rebounds at MEM (12/11/23), becoming the third Mavericks rookie to record 15-15 multiple times in a season...tied a season-high 20 points at PHO (12/25/23), while adding 10 assists for his fifth career double-double...second rookie in NBA history to have multiple 20-point, 10-rebound games on .889 shooting or better (Buck Williams)...recorded 20 points (8-9 FG) and 11 rebounds vs. ORL (1/31/24), tying his season-high and posting his third 20-point double-double...his 20 points on 8-of-9 shooting vs ORL (1/31/24) made him the first Mavericks rookie in history to record at least 20 points on .889 field goal percentage twice...notched four blocks against SAS (1/14/24), his third game this season with four-or-more blocks...recorded a career-high 22 points off the bench at CHI (3/11/24), becoming one of five rookies in NBA history to have multiple games with 20-or-more points on .910-or-better shooting. NOTES: Selected by Oklahoma City in the first round (12th overall pick) of the 2023 NBA Draft...draft rights traded to Dallas for Davis Bertans and the draft rights to 10th overall pick Cason Wallace (7/6/23)...spent one season at Duke...Son of Dereck Lively and Katherine Drysdale...his mother Katherine played basketball at Penn State from 1988-92 and now serves as PSU's Director of Marketing and Fan Experience... A five-star center out of Westtown School in West Chester, Pa... led Westtown to a 31-7 record and the Pennsylvania Independent Schools Athletic Association state championship in 2022...as a senior, averaged 14.0 points, 14.0 rebounds and 4.5 blocks per game...a McDonald's All-American and a First Team All-State honoree in 2022...rated as the No. 1 overall player in ESPN 100's rankings for the class of 2022...ranked No. 1 at his position (center) and No. 1 in the state of Pennsylvania by ESPN...named the Pennsylvania Gatorade Player of the Year in 2022...Also swam and played

#88 Markieff Morris

Forward/Center • 6-9 • 245 • 09/02/89 • Kansas/USA • 12 Years Pro

	GP	GS	PPC	RPG	APG	SP	G	BPG	MP	G	FG%	3F	G%	FT%		2023-24 HIGHS	CAREER HIGHS
2023-24	26	1	2.5		0.6	0.1	_	0.12	8.3	_	.338	_	57	.833	PTS	10 at POR 12/16/23	35 vs. CLE 1/13/15
Career	776	379	10.3	3 4.9	1.5	0.7	6	0.49	23.	6	.445	3	43	.778	FGM	4 at POR 12/16/23	15 vs. CLE 1/13/15
TIMES															FGA	9 at POR 12/16/23	26 vs. OKC 2/26/15
RECORDING	POIN		00.	00.	REB	AST	_	BLK	STI	_	DDI D	DI.	TDI	DDI	3FGM	2 5 times (@ OKC, 4/14/24)	7 vs. CHI 12/21/19
2023-24	10-	+	20+	30+	10+	10+		3+	3+		DBL-D	BL	IPL	-DBL	3FGA	5 at POR 12/16/23	12 vs. CHI 12/21/19
Career	40	1	78	4	56			19	45		49			-	FTM	2 2 times (@ OKC, 4/14/24)	11 at DEN 12/20/13
			10		00			10	10		10				FTA	2 3 times (@ OKC, 4/14/24)	15 at DEN 12/20/13
	ECENT GAMES OPPONENT W/L MIN FG-A		A 2D A	ET A	OR	DR	TD		PF	СТ	ТО	BS	PTS	OREB	2 vs. MEM 12/1/23	9 vs. BKN 3/24/13	
4/14 at OKC	VV/L	23:4			FT-A 2-2	OR O	5	TR 5	A 3	0	ST	2	1	8	DREB	5 2 times (@ OKC, 4/14/24)	16 at MEM 1/5/18
4/12 vs. DET	Ĺ	13:3			0-0	0	2	2	0	0	0	0	1	2	TREB	5 2 times (@ OKC, 4/14/24)	17 2 times (@ MEM, 1/5/18
4/10 at MIA	W	1:57		0-0	0-0	0	0	0	0	0	0	0	0	0	ASTS	4 at POR 12/16/23	8 2 times (vs. CHA, 2/23/18
4/9 at CHA	W	3:52	2 0-1	0-0	0-0	0	1	1	1	1	0	0	0	0	STLS	2 at MEM 12/11/23	5 3 times (vs. ATL, 3/13/15)
4/7 vs. HOU	W					DNP -									BLKS	1 3 times (@ OKC, 4/14/24)	6 vs. HOU 4/15/13
njury List — Missed 1 game due to Illn					ID Illness	(11/3);	Misse	d 1 gan	ne due	to III	ness (1/	5)			MINS	24 at OKC 4/14/24	44 vs. SAC 11/28/16

DNP - Coach's Decision — 52 on the season.

2023-24 SEASON: Recorded a season-high 10 points at POR (12/16/23).

NOTES: Acquired by DAL with Kyrie Irving from BKN in exchange for Spencer Dinwiddie, Dorian Finney-Smith, a 2029 first-round pick and two second-round picks (2/6/23)...member of the Lakers' 2020 NBA championship team that featured Mavericks center JaVale McGee and Mavericks assistant coach Jared Dudley as teammates and Mavericks Head Coach Jason Kidd as the lead assistant coach... has now played for eight teams in 14 seasons (PHX, WAS, OKC, DET, LAL, MIA, BKN, DAL) ... selected by PHX with the 13th overall pick in the 2013 NBA Draft (same draft class as Irving, who was selected first overall by CLE)...played three seasons at Kansas (2008-11), earning Second Team All-Big 12 honors as a junior...has four brothers, including twin Marcus, who he was teammates with at Kansas, was drafted one pick after him (14th overall by HOU) in 2011, and also teamed with him on the Suns...first name is pronounced mar-KEEF.



#7 Dwight Powell Center • 6-10 • 240 • 07/20/91 • Stanford/Canada • 9 Years Pro PPG APG SPG BPG MPG GS **RPG** 2023-24 HIGHS CAREER HIGHS 2023-24 9 3.3 3.4 0.41 0.32 13.3 63 1.3 .679 .333 .708 PTS 14 vs. SAS 12/23/23 26 2 times (@ HOU, 3/11/22) 251 1.0 0.61 0.44 .602 .293 .739 Career 650 7 1 44 18.5 FGM 6 at MIN 12/28/23 11 2 times (vs. LAL, 4/24/21) TIMES FGA 8 at MIN 12/28/23 15 vs. SAS 3/12/19 BLK RECORDING AST **POINTS** RFR STL 3FGM 5 at BKN 3/4/19 1 vs. BKN 10/27/23 10+ 20+ 30+ 10+ 10+ 3+ DBL-DBL TPL-DBL 3+ 3FGA 1 3 times (@ OKC, 4/14/24) 9 at MEM 4/12/17 2023-24 FTM 5 2 times (vs. LAC, 11/10/23) 9 2 times (vs. MIN, 4/3/19) 199 21 38 26 Career FTA 6 3 times (vs. POR, 1/3/24) 11 vs. SAC 3/26/19 RECENT GAMES OREB 7 at MIN 12/28/23 8 at UTA 2/6/23 **OPPONENT** W/L MIN FG-A 3P-A FT-A OR DR TR A PF ST TO BS PTS DREB 7 3 times (vs. POR, 1/5/24) 12 vs. IND 2/26/18 4/14 at OKC 26:59 1-2 0-1 0-0 4 4 1 8 3 TREB 14 at MIN 12/28/23 16 at UTA 2/6/23 2-3 0-0 0-0 5 10 4 4/12 vs. DET 21:00 5 **ASTS** 8 vs. NOP 1/13/24 4/10 at MIA W DNP - Coach's Decision 8 2 times (vs. NOP, 1/13/24) DNP - Coach's Decision 4/9 at CHA W STLS 3 2 times (vs. NOP, 1/13/24) 5 2 times (vs. NOP, 11/27/16) 4/7 vs. HOU W DNP - Coach's Decision BLKS 4 at MEM 10/30/23 4 3 times (@ MEM, 10/30/23) Injury List — Missed 3 games due to Left Eye; Corneal Abrasion (1/24 through 1/27/24) 34 vs. NOP 1/13/24 39 vs. SAS 3/12/19 MINS

DNP - Coach's Decision — 16 on the season

2023-24 SEASON: Converted from behind the arc vs. BKN (10/27/23), his first 3-pointer made since 2021-22...tied a career-high with four blocks at MEM (10/30/23), the third time in his career he has had four blocks in a game (vs. SAC, 3/26/19; at CLE, 5/9/21)...recorded 10 rebounds off the bench at NOP (11/12/23), the 16th time he has recorded double-digit rebounds off the bench in his career. NOTES: Is the longest-tenured Maverick (9th season with DAL)...moved into a tie with Shawn Bradley for ninth place on the Mavericks' all-time games played list with his 582nd appearance with the franchise vs. CHI (4/7/23)...signed to a contract extension (7/6/19)...re-signed with Dallas (7/9/23)...finished as one of five players to appear in all 82 games in 2021-22 (Saddiq Bey, Kevon Looney, Mikal Bridges, Deni Avdjia)...increased his scoring average in each of his first five NBA seasons (3.1 ppg in 2014-15, 5.8 ppg in 2015-16, 6.7 ppg in 2016-17, 8.5 ppg in 2017-18, 10.6 ppg in 2018-19)...led DAL in dunks in both 2016-17 (54) and 2017-18 (96), and ranked second on the team in slams in both 2015-16 (38) and 2018-19 (99)...honored as a recipient of the NBA Cares 2019-20 End-of-Season Community Assist Award...acquired by DAL from BOS with Rajon Rondo for Brandan Wright, Jae Crowder, Jameer Nelson, a 2015 first-round pick and a 2016 second-round pick (12/18/14)...played for the World Team in the 2016 Rising Stars Challenge at All-Star Weekend (Toronto)...has competed for the Canadian national team...drafted in the second round (45th overall pick) of the 2014 NBA Draft (originally selected by CHA, draft rights traded to CLE)...named All-Pac-12 First Team as a senior at Stanford...full name is Dwight Harlan Powell.

kie

#18 Olivier-N	/laxen	ce Pr	osper											F	orward	• 6-8 • 215 • 07/03/02 •	Marquette/Canada • Roc
	GP	GS	PPG	RPG	APG	SPO		BPG	MP		FG%		G%	FT%		2023-24 HIGHS	CAREER HIGHS
2023-24	40	1	3.0	2.0	0.6	0.18		0.10	8.4	_	.385	_	89	.683	PTS	20 at HOU 12/22/23	20 at HOU 12/22/23
Career	40	1	3.0	2.0	0.6	0.18	8	0.10	8.4	4	.385	2	89	.683	FGM	6 2 times (vs. DET, 4/12/24)	6 2 times (vs. DET, 4/12/24)
TIMES															FGA	14 at OKC 4/14/24	14 at OKC 4/14/24
RECORDING	POIN				REB	AST		BLK	ST						3FGM	3 at MEM 12/11/23	3 at MEM 12/11/23
2023-24	10		20+	30+	10+	10+		3+	34		DBL-		TP	L-DBL	3FGA	6 2 times (@ OKC, 4/14/24)	6 2 times (@ OKC, 4/14/24)
Career	4		1		-			_		_					FTM	7 at HOU 12/22/23	7 at HOU 12/22/23
			'											_	FTA	9 at HOU 12/22/23	9 at HOU 12/22/23
RECENT GAMES				00.0						-				DTO	OREB	5 at HOU 12/22/23	5 at HOU 12/22/23
OPPONENT 4/14 at OKC	W/L	MIN 37:18		3P-A 2-6	FT-A 3-5	OR	DR 5	TR 8	A 1	PF	ST 0	TO	BS	PTS 15	DREB	5 2 times (@ OKC, 4/14/24)	5 2 times (@ OKC, 4/14/24)
4/12 vs. DET	-	29:01		2-0	2-2	2	4	6	1	1	2	1	1	16	TREB	8 at OKC 4/14/24	8 at OKC 4/14/24
4/10 at MIA	w	1:57	2-2	0-0	0-0	0	0	0	0	0	0	0	0	4	ASTS	3 2 times (vs. POR, 1/5/24)	3 2 times (vs. POR, 1/5/24)
4/9 at CHA	W	3:52		1-1	0-0	0	1	1	0	0	0	0	0	3	STLS	2 vs. DET 4/12/24	2 vs. DET 4/12/24
4/7 vs. HOU	W					DNP -	Coach	's Deci	sion						BLKS	1 4 times (vs. DET, 4/12/24)	1 4 times (vs. DET, 4/12/24)
DNP - Coach's De	4/7 vs. HOU W IP - Coach's Decision — 21 on the season.;				ve - G Le	ague o	n Assi	gnmer	ı t — 1	8 on t	he seas	son.			MINS	37 at OKC 4/14/24	37 at OKC 4/14/24

2023-24 SEASON: Made his NBA debut against the Denver Nuggets (11/3/23)...scored his first NBA point against the Clippers (11/10/23)...recorded his first NBA field goal at NOP (11/12/23), notched six points at NOP (11/14/23), including his first career 3-pointer...recorded 11 points at MEM (12/11/23)...recorded a career high in points and rebounds at HOU (12/22/23) with 20 points (6-13 FG, 1-4 3FG, 7-9

NOTES: Selected by Sacramento in the first round (24th overall pick) of the 2023 NBA Draft...draft rights traded to Dallas with Richaun Holmes for cash considerations (7/6/23)...Played two seasons at Marquette after starting his collegiate career at Clemson...Born in Montreal, Quebec and attended Lake Forest Academy (IL) before transferring to NBA Academy Latin America (Mexico City) to finish his high school career...Son of Gaetan and Guylaine Prosper who both played basketball at Concordia University in Montreal...Guylaine played for Team Canada in 1997...Sister, Cassandre, plays her college basketball at Notre Dame and is also a member of Team Canada...Name is pronounced oh-LIV-ee MAX-ahnce...goes by the nickname "O-Max."

14:55

34:43

28:09

5-11

0-7

2-6

0-6

W

W

12

0

#25 P.J. Washington Jr.

4/12 vs. DET

4/10 at MIA

4/9 at CHA

Forward • 6-7 • 230 • 08/23/98 • Kentucky/USA • 4 Years Pro

	GP	GS	PPG	RPG	APG	SP	_	BPG	MP		FG%	3F		FT%		2023-24 HIGHS	CAREER I
2023-24	73	45	12.9	5.6	1.9	0.9	_	0.81	30.	_	.436	.3	-	.683	PTS	43 vs. UTA 1/27/24	43 2 times (vs. UT
Career	333	264	12.9	5.5	2.2	0.9	95	0.97	30.	.3	.447	.3	54	.705	FGM	17 vs. UTA 1/27/24	17 vs. UTA 1/27/2
TIMES															FGA	23 vs. MIA 11/14/23	24 at OKC 3/28/23
RECORDING	POIN		00.	00.	REB	AST		BLK	STI	_	DDI D		TDI		3FGM	7 vs. UTA 1/27/24	7 2 times (vs. UTA
2022.24	10-		20+ 13	30+	10+	10+		3+	3+		DBL-D	BL		DBL	3FGA	11 vs. MIA 11/14/23	11 5 times (vs. MI
2023-24 Career	48		56	6	29			27	6 26	_	24				FTM	7 vs. DEN 12/23/23	12 vs. ATL 12/8/1
		1	50	0	23			21	20		27				FTA	9 vs. DEN 12/23/23	13 vs. ATL 12/8/19
RECENT GAMES							-			-	0.7			DTO	OREB	4 3 times (vs. MIA, 3/7/24)	6 vs. BKN 12/27/2
OPPONENT	W/L	MIN	FG-A	3P-A	FT-A	OR	DR	TR	Α	PF	ST	TO	BS	PTS	DREB	12 at SAC 3/26/24	12 2 times (@ SA

2 4/7 vs. HOU W 43:23 5-12 2-7 2-2 2 11 13 0 0 2 14 1 Injury List — Missed 1 game due to Right Foot; Discomfort (11/22); Missed 2 games due to Left Shoulder; Bicep; Tendinitis (12/15 through 12/16/23); Missed 3 games due to Right Foot; Sprain (1/8 through 1/12/24); Missed 1 game due to Right Ankle

0-0

0-1

1-2

JTA, 1/27/24) 124 23 TA, 1/27/24) MIA, 11/14/23) /19 /19 /20 AC. 3/26/24) TREB 13 2 times (vs. HOU, 4/7/24) 14 vs. MIA 2/17/22 ASTS 5 4 times (@ DET, 1/24/24) 7 3 times (@ BKN, 12/7/22) STLS 5 vs. GSW 4/5/24 5 vs. GSW 4/5/24 **BLKS** 3 4 times (vs. GSW, 3/13/24) 6 vs. ATL 1/9/21 MINS 43 vs. HOU 4/7/24 49 vs. MIA 2/17/22

2023-24 SEASON: Appeared in 29 games this season for the Mavericks, averaging 11.7 points, 6.2 rebounds, 1.5 assists, 1.2 steals and 0.9 blocks per game...in his Mavericks debut, he scored 14 points (6-10 FG, 1-4 3FG, 1-2 FT) to go along with five rebounds, one assist and one steal...recorded a career-high with the Mavericks after a 23-point performance vs. TOR (2/28/24)...recorded his first doubledouble with the Mays after a 14-point, 13-rebound effort at SAC (3/26/24)... recorded 20 points for the second time as a Mayerick at GSW (4/2/24)...tied for his most 3-pointers in a game as a Mayerick vs. ATL (4/4/24) after going 5-of-8...recorded back-to-back games with at least five 3-pointers for the second time in his career after going 5-of-9 from deep vs. GSW (4/5/24)...became the second player in Mavericks history to record at least 30 points, five steals and two blocks in the same game (Mark Aquirre, vs. DEN, 12/5/87)...recorded a Mavericks-high 32 points vs. GSW (4/5/24).

NOTES: Acquired by DAL from CHA in exchange for F Grant Williams, G Seth Curry and a top-two protected 2027 first-round pick (2/8/24)...selected by CHA with the 12th overall pick in the 2019 NBA Draft...played two seasons at Kentucky (2017-19), earning First-Team All-SEC team and was selected as a Third-Team All-American...was a five-star recruit (ranked No. 12 overall prospect) and played in the 2017 McDonald's All-American Game and the Jordan Brand Classic...in his NBA debut, Washington registered 27 points (9-17 FG, 7-11 3FG, 2-2 FT), four rebounds, one assist, one steal and one block in a 126-125 win...his seven-made three-pointers in his first game are the most in an NBA debut in NBA history.

#00 Brandon Williams

4/7 vs. HOU

Guard • 6-1 • 190 • 11/22/99 • Arizona/USA • 1 Year Pro

2 at NYK 3/16/22

41 vs. OKC 3/28/22

	GP	GS	PPG	RPG	APG	SPO		BPG	MP	_	FG%		G%	FT%		2023-24 HIGHS	CAREER HIGHS
2023-24	17	0	3.2	0.8	1.0	0.0		0.06	6.6		.370		00	.647	PTS	22 at OKC 4/14/24	27 at MIN 3/7/22
Career	41	16	8.9	2.1	2.7	0.6		0.27	18.	.4	.372	2	81	.693	FGM	8 at OKC 4/14/24	10 at BKN 3/18/22
TIMES															FGA	21 at OKC 4/14/24	21 at OKC 4/14/24
RECORDING	POIN		00:	00:	REB	AST	_	3LK	ST		DDI D		TDI		3FGM	1 3 times (@ OKC, 4/14/24)	5 vs. OKC 3/28/22
2023-24	10	+	20+	30+	10+	10+		3+	3+		DBL-D	BL	IPI	L-DBL	3FGA	6 at OKC 4/14/24	9 at IND 3/20/22
Career	17	,	7			2			1		2				FTM	5 at OKC 4/14/24	11 2 times (@ DET, 3/21/22)
			,												FTA	6 at OKC 4/14/24	16 at MIN 3/7/22
RECENT GAMES		A SUAT	F0.4	0D 4		ΔD	DD.	TD		DE	ОТ	Τ0		DTO	OREB	1 4 times (@ OKC, 4/14/24)	3 at BKN 3/18/22
OPPONENT 4/14 at OKC	W/L	MIN 29:47	FG-A 8-21	3P-A 1-6	FT-A 5-6	OR 1	DR	TR	A	PF 1	ST	TO	BS	PTS 22	DREB	4 at OKC 4/14/24	6 2 times (@ UTA, 3/9/22)
4/12 vs. DET	L	17:40		0-2	0-0	0	1	1	0	1	0	1	0	4	TREB	5 at OKC 4/14/24	8 at MIN 3/7/22
4/10 at MIA	W	1:57	1-1	0-0	0-0	0	0	0	1	0	0	0	0	2	ASTS	3 at OKC 4/14/24	12 vs. OKC 3/28/22
4/9 at CHA	W	3:38	1-1	0-0	0-0	0	0	0	1	0	0	0	0	2	STLS	1 vs. POR 1/3/24	4 2 times (vs. OKC, 3/28/22)

Injury List — Missed 3 games due to Left Wrist; Sprain (3/13 through 3/17/24)

DNP - Coach's Decision — 13 on the season.; Inactive - G League Two-Way — 17 on the season.

DNP - Coach's Decision

2023-24 SEASON: Appeared in 17 games, averaging 3.2 points, 0.8 rebounds, 1.0 assists, 0.1 steals and 0.1 blocks per game...made his season debut at UTA (1/3/24), recording four points, one rebound

BI KS

MINS

1 vs. POR 1/5/24

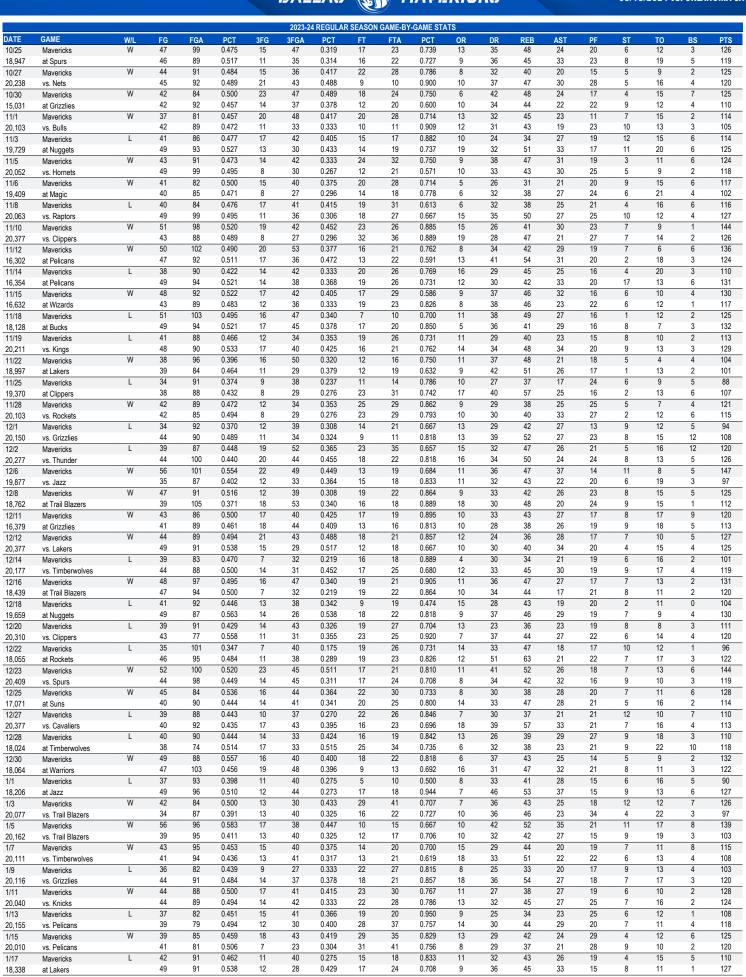
30 at OKC 4/14/24

NOTES: Signed to a Two-Way contract by DAL (12/28/23)... joined the Mavericks after beginning the 2023-24 season with the G League's Osceola Magic, where he averaged 22.4 points (.479 FG%), 4.1 rebounds, 5.0 assists and 1.6 steals in 14 total games (13 starts)...played one season at Arizona and averaged 11.4 points (.377 FG%, .316 3FG%, .819 FT%), 2.8 rebounds, 3.4 assists, .8 steals and 28.2 minutes in 26 games (21 starts)...named Pac-12 All-Freshman Team Honorable Mention...was the No. 2 and No. 3 prospect in the 2018 California recruiting class, according to 247Sports and ESPN, respectively.

								MAVERIO	CKS								OPPONE	NTS				
DATE	OPPONENT	OVERALL REC	W/L	1ST	2ND	1ST HALF	3RD	4TH	2ND HALF	1ST OT	BIGGEST LEAD	TOTAL	1ST	2ND	1ST HALF	3RD	4TH	2ND HALF	1ST OT	BIGGEST LEAD	TOTAL	POINT DIFF.
10/25	at San Antonio	1-0	W	36	28	64	32	30	62		7	126	43	25	68	23	28	51		12	119	7
10/27	Brooklyn at Memphis	2-0 3-0	W	26 30	31 37	57 67	31 30	37 28	68 58		5 17	125 125	25 36	34 25	59 61	30 25	31 24	61 49		7 8	120 110	5 15
11/1	Chicago	4-0	W	26	23	49	32	33	65		10	114	23	27	50	33	22	55		6	105	9
11/3	at Denver	4-1	L	24	31	55	32	27	59		4	114	40	30	70	32	23	55		20	125	-11
11/5 11/6	Charlotte at Orlando	5-1 6-1	W	26 27	24 26	50 53	33 33	41 31	74 64		7 15	124 117	31 33	31 33	62 66	22 17	34 19	56 36		15 15	118 102	6 15
11/8	Toronto	6-2	L	33	25	58	30	28	58		9	116	27	35	62	37	28	65		15	127	-11
11/10	LA Clippers	7-2	W	30	47	77	38	29	67		32	144	33	18	51	38	37	75		12	126	18
11/12	at New Orleans at New Orleans	8-2 8-3	W L	34 26	33 28	67 54	42 31	27 25	69 56		29 5	136 110	27 33	27 37	54 70	31 44	39 17	70 61		3 33	124 131	-21
11/15	at Washington	9-3	W	41	30	71	33	26	59		27	130	26	25	51	32	34	66		2	117	13
11/18	at Milwaukee	9-4	L	34	24	58	40	27	67		12	125	33	27	60	29	43	72		11	132	-7
11/19	Sacramento	9-5	L	36	29	65	31	17	48		2	113	35	35	70	37	22	59		21	129	-16
11/22	at LA Lakers at LA Clippers	10-5 10-6	W L	29 18	33 27	62 45	29 17	13 26	42		20	104 88	25 29	21 27	46 56	25 23	30 28	55 51		3 24	101	-19
11/28	Houston	11-6	W	29	25	54	30	37	67		14	121	22	28	50	38	27	65	-	9	115	6
12/1	Memphis	11-7	L	20	24	44	28	22	50		3	94	28	31	59	20	29	49		21	108	-14
12/2 12/6	Oklahoma City Utah	11-8 12-8	L W	27 40	29 34	56 74	28 35	36 38	64 73		6 52	120 147	33 29	39 22	72 51	35 23	19 23	54 46		24 0	126 97	-6 50
12/8	at Portland	13-8	W	37	34	71	26	28	54		19	125	29	38	60	30	22	52		0	112	13
12/11	at Memphis	14-8	W	29	38	67	29	24	53		21	120	24	27	51	28	34	62		5	113	7
12/12	LA Lakers	15-8	W	34	37	71	22	34	56		15	127	26	35	61	34	30	64		4	125	2
12/14 12/16	Minnesota at Portland	15-9 16-9	L W	30 36	30 38	60 74	22 36	19 21	41 57		15 18	101 131	26 39	33 24	59 63	28 36	32 21	60 57		22 8	119 120	-18 11
12/18	at Denver	16-10	L	20	39	59	21	24	45	-	0	104	28	40	68	30	32	62	-	36	130	-26
12/20	LA Clippers	16-11	L	22	34	56	27	28	55		3	111	35	32	67	18	35	53	-	22	120	-9
12/22	at Houston	16-12	L	17	22	39	21	36	57		1	96	23	33	56	33	33	66		38	122	-26
12/23	San Antonio at Phoenix	17-12 18-12	W	40 36	32 28	72 64	45 27	27 37	72 64		41 15	144 128	29 24	37 30	66 54	20 38	33 22	53 60		5	119 114	25 14
12/27	Cleveland	18-13	L	39	30	69	21	20	41		20	110	27	27	54	28	31	59	-	6	113	-3
12/28	at Minnesota	18-14	L	26	30	56	35	19	54		3	110	37	24	61	37	20	57		18	118	-8
12/30	at Golden State at Utah	19-14 19-15	W	34 26	29 29	63 55	38 24	31 11	69 35		16 3	132 90	26 37	28 25	54 62	35 31	33 34	68 65		4 39	122 127	-37
1/3	Portland	20-15	W	35	43	78	24	24	48		38	126	25	22	47	27	23	50		0	97	29
1/5	Portland	21-15	W	38	24	62	40	37	77		39	139	26	27	53	16	34	50		5	103	36
1/7	Minnesota	22-15	W	30	30	60	31	24	55		9	115	29	27	56	26	26	52		6	108	7
1/9	Memphis New York	22-16 23-16	L W	22 44	31 30	53 74	30 27	20	50 54		7 21	103 128	29 26	39 29	68 55	35 31	17 38	52 69		0	120 124	-17 4
1/13	New Orleans	23-17	L	20	34	54	27	27	54		5	108	29	20	49	39	30	69	-	12	118	-10
1/15	New Orleans	24-17	W	33	26	59	33	33	66		16	125	17	42	59	40	21	61		10	120	5
1/17	at LA Lakers	24-18	L	26	27	53	27	30	57		7	110	32 24	23	55	42	30	72		24	127	-17 -9
1/22	Boston Phoenix	24-19 24-20	L	26 34	33 24	59 58	24	27 31	51 51		16	110 109	25	41 32	65 57	29 43	25 32	54 75		16 29	119 132	-23
1/26	at Atlanta	25-20	W	27	39	66	42	40	82		11	148	31	35	66	36	41	77		6	143	5
1/27	Sacramento	25-21	L	25	24	49	26	40	66		8	115	29	34	63	31	26	57		23	120	-5
1/29	Orlando at Minnesota	26-21 26-22	W L	26 21	35 27	61 48	35 22	35 17	70 39		7	131 87	35 24	42 28	77 52	12 31	40 38	52 69		16 36	129 121	-34
2/3	Milwaukee	26-23	L	44	21	65	27	25	52		25	117	20	40	60	33	36	69		15	129	-12
2/5	at Philadelphia	27-23	W	26	27	53	24	41	65		22	118	33	24	57	17	28	45		11	102	16
2/6	at Brooklyn	28-23	W	31	34	65	30	24	54		23	119	24	23	47	30	30	60		3	107 108	12
2/10	at New York Oklahoma City	29-23 30-23	W	28 47	31 24	59 71	28 39	35 36	63 75		20 41	122 146	22 30	26 32	48 62	23 27	37 22	60 49		0	111	14 35
2/12	Washington	31-23	W	26	25	51	27	34	61		8	112	22	36	58	30	16	46		11	104	8
2/14	San Antonio	32-23	W	25	31	56	32	28	60		29	116	32	19	51	14	28	42	-	15	93	23
2/22	Phoenix at Indiana	33-23 33-24	W L	32 32	28 28	60 60	36 31	27	63 51		15 6	123 111	33 32	30 35	63 67	28 33	22 33	50 66		11 22	113 133	-22
2/27	at Cleveland	33-25	L	24	32	56	26	37	63		10	119	23	37	60	23	38	61		15	121	-2
2/28	at Toronto	34-25	W	36	30	66	40	30	70	-	15	136	34	33	67	25	33	58	-	7	125	11
3/1	at Boston Philadelphia	34-26 34-27	L	32 22	27 29	59 51	31 25	20 40	51 65		3 11	110 116	38 32	28 24	66 56	36 34	36 30	72 64		28 18	138 120	-28 -4
3/5	Indiana	34-27	L	32	38	70	18	32	50		6	120	35	39	74	32	31	63		20	137	-4
3/7	Miami	35-28	W	28	26	54	37	23	60		11	114	36	22	58	25	25	50		15	108	6
3/9	at Detroit	36-28 37-28	W	35 44	34 18	69 62	35	38 29	73 65		25 37	142 127	33 16	32 26	65	23	36 28	59 50		0	124 92	18 35
3/11	at Chicago Golden State	37-28	W	27	21	48	36 28	33	61		18	109	27	15	42 42	28	28	57		4	92	10
3/14	at Oklahoma City	38-29	L	27	36	63	24	32	56		3	119	33	32	65	30	31	61		11	126	-7
3/17	Denver	39-29	W	30	28	58	26	23	49		13	107	34	27	61	18	26	44		8	105	2
3/19	at San Antonio Utah	40-29 41-29	W	38 26	27 27	65 53	26 30	22 30	48 60		13 19	113 113	30 27	26 15	56 42	28 31	23 24	51 55		7	107 97	6 16
3/25	at Utah	42-29	W	37	24	61	27	27	54		13	115	41	25	66	22	17	39		8	105	10
3/26	at Sacramento	43-29	W	31	27	58	38	36	74		39	132	28	25	53	23	20	43		5	96	36
3/29	at Sacramento	44-29	W	26	25	51	22	34	56		4	107	34	26	60	22	21	43		15	103	4
3/31 4/2	at Houston at Golden State	45-29 45-30	W L	36 27	30 22	66 49	25 25	34 26	59 51		29 9	125 100	24 28	21 21	45 49	28 31	34 24	62 55		5 13	107 104	18 -4
4/4	Atlanta	46-30	W	25	40	65	28	16	44		17	109	31	26	57	24	14	38		8	95	14
4/5	Golden State	47-30	W	31	21	52	27	29	56		16	108	32	22	54	22	30	52	-	4	106	2
4/7 4/9	Houston at Charlotte	48-30 49-30	W	27 36	39 33	66 69	32 28	31 33	63 61	18	11 27	147 130	42 18	29 29	71 47	35 36	23 21	58 57	7	22	136 104	11 26
4/10	at Miami	50-30	W	33	36	69	19	23	42		25	111	24	29	47	27	18	45		4	92	19
4/12	Detroit	50-31	L	21	25	46	22	21	43		2	89	27	26	53	27	27	54		18	107	-18
4/14	at Oklahoma City	50-32	L	22	19	41	16	29	45		0	86	39	43	82	26	27	53		58	135	-49
	2023-24 TOTALS AVG/GAME	50-32		2,469 30.1	2,428 29.6	4,897 59.7	2,402 29.3	2,347 28.6	4,749 57.9	18 18.0	15.0	9,664 117.9	2,409 29.4	2,388 29.1	4,797 58.5	2,371 28.9	2,308 28.1	4,679 57.1	7.0	13.0	9,483 115.6	181 2.2
				03.1	_3.0	55.1		_5.0	00	.5.0			23.4	20.1	55.0	_5.0		01.1		. 3.0		



							MAVER	ICKS									OPPON	NENTS				
			BENCH		INTHE		SECOND		FAST		POINTS		BENCH		INTHE		SECOND		FAST		POINTS	
10/25	at San Antonio	W/L W	PTS 47	47.0	PAINT 56	56.0	CHANCE 19	AVG 19.0	BREAK 19	19.0	OFFTO 18	18.0	PTS 37	AVG 37.0	PAINT 46	46.0	CHANCE 13	13.0	BREAK 19	19.0	OFFTO 16	16.0
10/23	Brooklyn	W	41	44.0	50	53.0	11	15.0	10	14.5	16	17.0	27	32.0	42	44.0	9	11.0	20	19.5	13	14.5
10/30	at Memphis	W	39	42.3	34	46.7	12	14.0	13	14.0	11	15.0	13	25.7	52	46.7	14	12.0	14	17.7	16	15.0
11/1	Chicago	W	44	42.8	24	41.0	24	16.5	7	12.3	9	13.5	36	28.3	54	48.5	11	11.8	14	16.8	19	16.0
11/3	at Denver	L	34	41.0	40	40.8	8	14.8	9	11.6	25	15.8	24	27.4	68	52.4	20	13.4	21	17.6	21	17.0
11/5	Charlotte at Orlando	W	50 39	42.5 42.0	50 38	42.3	18 14	15.3 15.1	15 18	12.2	14 21	15.5	22 43	26.5	72 52	55.7 55.1	14 15	13.5	14 9	17.0	10 21	15.8 16.6
11/8	Toronto	L	37	41.4	40	41.7	12	14.8	6	12.1	11	15.6	34	29.5	72	57.3	15	13.7	15	15.8	14	16.3
11/10	LA Clippers	W	54	42.8	50	42.4	19	15.2	15	12.4	20	16.1	52	32.0	62	57.8	20	14.6	15	15.7	13	15.9
11/12	at New Orleans	W	54	43.9	54	43.6	9	14.6	30	14.2	22	16.7	44	33.2	48	56.8	11	14.2	13	15.4	6	14.9
11/14	at New Orleans	L	56	45.0	40	43.3	20	15.1	12	14.0	10	16.1	52	34.9	60	57.1	12	14.0	46	18.2	31	16.4
11/15	at Washington	W	57 31	46.0 44.8	52 56	44.0	13 15	14.9	17 9	14.3	14 6	15.9	42 46	35.5	56 56	57.0 56.9	9 7	13.6	14 11	17.8	8 14	15.7
11/19	at Milwaukee Sacramento	L	46	44.8	46	44.9	6	14.9	9	13.8	17	15.2 15.3	25	36.3 35.5	58	57.0	22	13.1	9	17.3	6	15.5 14.9
11/22	at LA Lakers	W	32	44.1	36	44.4	13	14.2	18	13.8	17	15.4	29	35.1	52	56.7	8	13.3	6	16.0	4	14.1
11/25	at LA Clippers	L	23	42.8	32	43.6	10	13.9	17	14.0	11	15.1	38	35.3	54	56.5	25	14.1	19	16.2	7	13.7
11/28	Houston	W	40	42.6	50	44.0	20	14.3	10	13.8	16	15.2	30	34.9	56	56.5	22	14.5	10	15.8	11	13.5
12/1	Memphis	L	38	42.3	40	43.8	16	14.4	18	14.0	14	15.1	58	36.2	50	56.1	19	14.8	9	15.4	19	13.8
12/2	Oklahoma City	L	23	41.3	36	43.4	8	14.1	8	13.7	23	15.5	55	37.2	42	55.4	13	14.7	17	15.5	26	14.5
12/6 12/8	Utah at Portland	W	54 35	42.0 41.6	56 62	44.0	14 21	14.1	31 11	14.6	29 22	16.2 16.5	44 25	37.6 37.0	42 30	54.7 53.5	14 23	14.7 15.0	17 22	15.6 15.9	9 17	14.2
12/11	at Memphis	W	42	41.6	48	45.0	21	14.7	7	14.0	26	16.9	23	36.3	42	53.0	10	14.8	15	15.9	21	14.6
12/12	LA Lakers	W	38	41.5	42	44.9	11	14.5	16	14.1	24	17.2	29	36.0	62	53.4	16	14.9	13	15.7	11	14.5
12/14	Minnesota	L	25	40.8	58	45.4	7	14.2	14	14.1	15	17.1	56	36.8	54	53.4	14	14.8	14	15.7	16	14.5
12/16	at Portland	W	52	41.2	52	45.7	11	14.1	15	14.2	15	17.0	38	36.9	72	54.2	10	14.6	16	15.7	20	14.8
12/18	at Denver	L	34	41.0	48	45.8	14	14.1	13	14.1	11	16.8	62	37.8	60	54.4	6	14.3	32	16.3	13	14.7
12/20	LA Clippers at Houston	L	36 65	40.8	38 50	45.5 45.6	19 11	14.3	13 26	14.1	22	17.0 17.1	42 42	38.0 38.1	60 66	54.6 55.0	17	14.1	22 29	16.5 17.0	14 12	14.7
12/23	San Antonio	W	37	41.5	54	45.0	23	14.1	13	14.5	15	17.1	42	38.5	50	54.8	8	14.0	29	17.0	14	14.6
12/25	at Phoenix	W	10	40.4	50	46.1	10	14.3	12	14.4	22	17.2	30	38.2	46	54.5	14	14.0	20	17.3	9	14.4
12/27	Cleveland	L	28	40.0	52	46.3	12	14.2	26	14.7	15	17.1	47	38.5	46	54.3	15	14.0	14	17.2	12	14.3
12/28	at Minnesota	L	57	40.6	38	46.0	16	14.3	9	14.6	29	17.5	22	38.0	34	53.6	15	14.0	13	17.1	22	14.5
12/30	at Golden State	W	46	40.7	44	45.9	11	14.2	21	14.8	15	17.4	37	38.0	52	53.6	15	14.1	20	17.2	10	14.4
1/1	at Utah	L	37	40.6	48	46.0	10	14.1	6	14.5	8	17.1	56	38.5	66	53.9	15	14.1	15	17.1	18	14.5
1/3	Portland Portland	W	43 64	40.7	52 64	46.2 46.7	9	13.9	28 36	14.9	27 20	17.4 17.5	55 36	39.0 38.9	36 44	53.4 53.2	15 21	14.1	14 12	17.0 16.9	7 21	14.3 14.5
1/7	Minnesota	W	21	40.8	44	46.6	24	14.0	7	15.2	17	17.5	28	38.6	50	53.1	21	14.5	12	16.7	11	14.4
1/9	Memphis	L	24	40.3	46	46.6	8	13.9	17	15.3	21	17.6	43	38.7	56	53.2	21	14.7	16	16.7	17	14.4
1/11	New York	W	21	39.8	40	46.4	13	13.8	25	15.5	23	17.7	25	38.4	56	53.2	11	14.6	6	16.4	13	14.4
1/13	New Orleans	L	16	39.3	40	46.3	17	13.9	9	15.4	17	17.7	32	38.2	50	53.2	24	14.8	10	16.3	16	14.5
1/15	New Orleans	W	19	38.8	34	46.0	17	14.0	6	15.1	12	17.6	39	38.2	60	53.3	8	14.6	15	16.2	16	14.5
1/17	at LA Lakers Boston	L	29 29	38.5	46 50	46.0 46.0	14 10	14.0	7	15.0 15.0	8	17.3	22 12	37.8 37.2	62 42	53.5 53.3	14 11	14.6	32 15	16.6 16.6	20 10	14.6 14.5
1/24	Phoenix	L	45	38.5	48	46.1	11	13.8	6	14.8	18	17.1	31	37.1	58	53.4	12	14.5	24	16.8	21	14.7
1/26	at Atlanta	W	34	38.4	56	46.3	10	13.8	23	15.0	10	16.9	40	37.2	60	53.5	18	14.6	16	16.7	20	14.8
1/27	Sacramento	L	33	38.2	44	46.3	16	13.8	21	15.1	22	17.0	16	36.7	54	53.5	9	14.4	17	16.7	15	14.8
1/29	Orlando	W	25	38.0	48	46.3	5	13.6	16	15.1	10	16.9	50	37.0	44	53.3	14	14.4	18	16.8	24	15.0
1/31	at Minnesota	L	27	37.7	38	46.1	7	13.5	9	15.0	5	16.6	45	37.1	52	53.3	15	14.4	9	16.6	19	15.1
2/3	Milwaukee at Philadelphia	W	26 37	37.5 37.5	40 36	46.0 45.8	8 14	13.4	11 16	14.9	10	16.4	27 45	36.9 37.1	64 48	53.5 53.4	7 17	14.3	19 22	16.7 16.8	25 11	15.3 15.2
2/6	at Brooklyn	W	27	37.3	34	45.6	13	13.4	15	15.0	11	16.2	36	37.1	54	53.4	9	14.2	11	16.6	9	15.1
2/8	at New York	W	32	37.2	40	45.5	7	13.3	22	15.1	17	16.2	5	36.5	48	53.3	17	14.3	15	16.6	12	15.0
2/10	Oklahoma City	W	63	37.7	66	45.8	14	13.3	33	15.4	13	16.1	48	36.7	34	52.9	17	14.3	2	16.3	13	15.0
2/12	Washington	W	22	37.4	64	46.2	12	13.2	17	15.5	8	16.0	27	36.5	66	53.2	14	14.3	20	16.4	19	15.0
2/14	San Antonio	W	34 27	37.3	60	46.4 46.3	4 18	13.1	12	15.4	14	15.9	37	36.5	46	53.1	19	14.4	8	16.3	14	15.0
2/25	Phoenix at Indiana	L	29	37.1 37.0	40 36	46.1	14	13.2	21 7	15.5 15.4	29 14	16.2 16.1	24 42	36.3 36.4	36 48	52.8 52.7	14 8	14.4	11 23	16.2	13 24	15.0 15.1
2/27	at Cleveland	L	17	36.6	50	46.2	9	13.1	15	15.3	24	16.3	30	36.3	42	52.5	12	14.3	21	16.4	10	15.1
2/28	at Toronto	W	40	36.7	56	46.4	19	13.2	18	15.4	19	16.3	25	36.1	56	52.5	14	14.3	20	16.4	23	15.2
3/1	at Boston	L	20	36.4	60	46.6	15	13.2	10	15.3	13	16.3	33	36.0	62	52.7	15	14.3	18	16.5	13	15.2
3/3	Philadelphia	L	26	36.2	42	46.5	24	13.4	24	15.4	13	16.2	41	36.1	52	52.7	17	14.3	15	16.4	25	15.3
3/5	Indiana Miami	L W	32 33	36.2 36.1	58 38	46.7 46.6	10 16	13.4	20 19	15.5 15.6	9	16.1 16.1	69 30	36.6 36.5	50 40	52.6 52.4	20 5	14.4	10 12	16.3	20 10	15.4 15.3
3/9	at Detroit	W	46	36.3	56	46.7	12	13.4	10	15.5	15 35	16.1	59	36.9	56	52.4	21	14.3	10	16.2	18	15.3
3/11	at Chicago	W	51	36.5	60	46.9	19	13.5	14	15.5	16	16.4	41	37.0	50	52.5	23	14.5	13	16.1	10	15.3
3/13	Golden State	W	37	36.5	68	47.2	6	13.3	22	15.6	21	16.4	28	36.8	48	52.4	15	14.5	8	16.0	11	15.2
3/14	at Oklahoma City	L	41	36.6	52	47.3	21	13.5	9	15.5	20	16.5	27	36.7	42	52.2	23	14.6	18	16.0	34	15.5
3/17	Denver	W	25	36.4	62	47.5	23	13.6	19	15.5	4	16.3	25	36.5	38	52.0	6	14.5	11	15.9	10	15.4
3/19	at San Antonio	W	42	36.5	52	47.6	8	13.5	10	15.4	19	16.3	35	36.5	42	51.9	9	14.4	14	15.9	10	15.3
3/21	Utah at Utah	W	21	36.3 36.1	62 56	47.8 47.9	7 17	13.4 13.5	27 18	15.6 15.6	19 16	16.4 16.4	35 16	36.5 36.2	60 44	52.0 51.9	7 16	14.3	10 14	15.8 15.8	14 8	15.3 15.2
3/26	at Sacramento	W	48	36.3	44	47.9	5	13.4	18	15.7	21	16.4	32	36.1	38	51.7	10	14.3	8	15.7	12	15.2
3/29	at Sacramento	W	31	36.2	34	47.7	9	13.3	10	15.6	13	16.4	19	35.9	42	51.6	11	14.2	26	15.8	12	15.1
3/31	at Houston	W	34	36.2	38	47.5	14	13.3	16	15.6	18	16.4	49	36.1	46	51.5	19	14.3	13	15.8	10	15.0
4/2	at Golden State	L	13	35.9	38	47.4	4	13.2	20	15.7	25	16.5	39	36.1	34	51.3	14	14.3	14	15.8	16	15.1
4/4		W	19	35.6	34 48	47.2	16	13.2	19	15.7	15	16.5	37	36.1	32	51.0	12	14.3	9	15.7	7	14.9
	Atlanta		00		1 78	47.2	13	13.2	17	15.7	16	16.5	39	36.1	46	50.9	15	14.3	22	15.8	23	15.1
4/5	Golden State	W	20	35.4						_	10	16 5	AF			_	0	1/10				15.4
4/5 4/7	Golden State Houston	W W	32	35.4	50	47.3	18	13.3	15	15.7	19 18	16.5 16.5	45 32	36.3	52	50.9	8 16	14.2	28	15.9	19	15.1 15.1
4/5	Golden State	W								_	19 18 19	16.5 16.5 16.6	45 32 31			_	8 16 14	14.2 14.2 14.2				15.1 15.1 15.0
4/5 4/7 4/9	Golden State Houston at Charlotte	W W W	32 37	35.4 35.4	50 58	47.3 47.4	18 28	13.3 13.5	15 5	15.7 15.6	18	16.5	32	36.3 36.2	52 54	50.9 51.0	16	14.2	28 13	15.9 15.9	19 12	15.1
4/5 4/7 4/9 4/10	Golden State Houston at Charlotte at Miami	W W W	32 37 21	35.4 35.4 35.2	50 58 48	47.3 47.4 47.4	18 28 7	13.3 13.5 13.4	15 5 24	15.7 15.6 15.7	18 19	16.5 16.6	32 31	36.3 36.2 36.1	52 54 36	50.9 51.0 50.8	16 14	14.2 14.2	28 13 5	15.9 15.9 15.8	19 12 8	15.1 15.0



DATE	GAME	W/L	FG	FGA	PCT	3FG	3FGA	PCT	FT	FTA	PCT	OR	DR	REB	AST	PF	ST	TO	BS	PTS
1/22	Mavericks	L	43	97	0.443	14	40	0.350	10	14	0.714	10	38	48	24	20	4	10	4	110
20,277	vs. Celtics		41	88	0.466	15	46	0.326	22	30	0.733	5	39	44	26	20	7	6	8	119
1/24	Mavericks	L	41	89	0.461	17	43	0.395	10	18	0.556	10	23	33	25	16	4	14	3	109
20,202	vs. Suns		51	85	0.600	14	34	0.412	16	22	0.727	11	38	49	30	20	10	16	4	132
1/26	Mavericks	W	51	85	0.600	19	35	0.543	27	32	0.844	6	31	37	28	25	3	13	5	148
16,149	at Hawks		51	97	0.526	15	34	0.441	26	30	0.867	12	24	36	32	24	7	7	2	143
1/27	Mavericks	L	43	98	0.439	16	46	0.348	13	18	0.722	13	30	43	35	24	7	10	2	115
20,373	vs. Kings		43	80	0.538	11	30	0.367	23	30	0.767	6	33	39	27	20	4	14	10	120
1/29	Mavericks	W	43	69	0.623	13	27	0.481	32	43	0.744	3	32	35	27	24	6	15	2	131
20,020	vs. Magic		45	88	0.511	18	38	0.474	21	28	0.750	12	23	35	27	33	7	12	1	129
1/31	Mavericks	L	31	76	0.408	6	29	0.207	19	26	0.731	9	22	31	18	24	4	17	4	87
18,024	at Timberwolves		45	80	0.563	13	30	0.433	18	30	0.600	9	36	45	31	24	6	10	4	121
2/3	Mavericks	L	40	81	0.494	16	39	0.410	21	23	0.913	8	34	42	22	19	9	21	1	117
20,377	vs. Bucks		50	88	0.568	12	30	0.400	17	25	0.680	5	31	36	34	21	13	12	2	129
2/5	Mavericks	W	42	87	0.483	17	43	0.395	17	23	0.739	8	36	44	28	16	6	10	4	118
19,764	at 76ers		40	93	0.430	8	29	0.276	14	20	0.700	16	35	51	20	21	8	12	5	102
2/6	Mavericks	W	46	91	0.505	19	43	0.442	8	13	0.615	6	39	45	25	12	7	11	3	119
17,732	at Nets		41	91	0.451	12	33	0.364	13	15	0.867	8	35	43	33	13	6	10	5	107
2/8	Mavericks	W	43	82	0.524	18	42	0.429	18	23	0.783	6	34	40	30	13	7	9	6	122
19,812	at Knicks		42	94	0.447	14	37	0.378	10	11	0.909	14	32	46	27	19	5	14	2	108
2/10	Mavericks	W	53	91	0.582	15	38	0.395	25	33	0.758	11	43	54	30	23	8	12	3	146
20,277	vs. Thunder		38	98	0.388	17	47	0.362	18	21	0.857	12	28	40	23	23	5	10	4	111
2/12	Mavericks	W	43	96	0.448	9	36	0.250	17	26	0.654	12	44	56	27	18	7	16	12	112
19,921	vs. Wizards		44	106	0.415	7	32	0.219	9	15	0.600	12	40	52	27	25	9	16	7	104
2/14	Mavericks	W	49	92	0.533	11	30	0.367	7	10	0.700	8	47	55	28	14	6	16	10	116
20,311	vs. Spurs		36	100	0.360	10	40	0.250	11	15	0.733	13	31	44	29	9	8	12	7	93
2/22	Mavericks	W	43	90	0.478	19	44	0.432	18	21	0.857	10	29	39	24	21	10	10	5	123
20,377	vs. Suns		40	83	0.482	15	36	0.417	18	24	0.750	11	30	41	20	21	7	16	4	113
2/25	Mavericks	L	41	87	0.471	14	31	0.452	15	21	0.714	8	30	38	15	13	9	16	4	111
17,274	at Pacers		52	93	0.559	14	36	0.389	15	17	0.882	6	40	46	38	16	12	15	0	133
2/27	Mavericks	L	48	91	0.527	14	33	0.424	9	15	0.600	5	31	36	23	12	11	5	6	119
19,432	at Cavaliers		44	83	0.530	20	40	0.500	13	18	0.722	9	38	47	35	12	2	16	4	121
2/28	Mavericks	W	52	96	0.542	15	43	0.349	17	21	0.810	11	39	50	32	20	7	16	10	136
19,800	at Raptors		46	98	0.469	13	35	0.371	20	30	0.667	12	32	44	34	21	11	12	3	125
3/1	Mavericks	L	44	94	0.468	9	34	0.265	13	18	0.722	10	32	42	20	12	4	8	4	110
19,156	at Celtics		52	94	0.553	21	43	0.488	13	13	1.000	9	38	47	33	15	4	9	8	138
3/3	Mavericks	L	40	86	0.465	16	41	0.390	20	23	0.870	12	33	45	20	18	6	17	2	116
20,277	vs. 76ers		40	88	0.455	11	37	0.297	29	31	0.935	13	29	42	26	19	10	9	5	120
3/5	Mavericks	L	45	93	0.484	13	39	0.333	17	21	0.810	9	32	41	23	23	5	9	6	120
20,200	vs. Pacers		50	93	0.538	18	39	0.462	19	24	0.792	9	34	43	34	21	3	9	2	137
3/7	Mavericks	W	40	87	0.460	16	41	0.390	18	23	0.783	10	35	45	27	16	5	10	6	114
20,221	vs. Heat		40	82	0.488	17	38	0.447	11	17	0.647	2	35	37	30	20	7	12	2	108
3/9	Mavericks	W	51	92	0.554	14	38	0.368	26	32	0.813	4	32	36	29	18	13	14	8	142
20,062	at Pistons		45	99	0.455	13	37	0.351	21	25	0.840	20	36	56	27	26	8	20	4	124
3/11	Mavericks	W	51	93	0.548	13	41	0.317	12	15	0.800	10	39	49	33	17	10	6	6	127
21,363	at Bulls		35	89	0.393	7	34	0.206	15	22	0.682	14	29	43	19	12	6	13	2	92
3/13	Mavericks	W	44	82	0.537	6	27	0.222	15	19	0.789	9	33	42	30	16	6	17	13	109
20,411	vs. Warriors		37	92	0.402	9	28	0.321	16	19	0.842	15	27	42	19	20	9	17	3	99
3/14	Mavericks	L	43	84	0.512	12	29	0.414	21	26	0.808	10	30	40	25	20	6	19	2	119
18,203	at Thunder		45	86	0.523	16	39	0.410	20	23	0.870	8	26	34	28	24	10	13	7	126
3/17	Mavericks	W	42	100	0.420	9	35	0.257	14	21	0.667	22	38	60	22	21	5	12	5	107
20,377	vs. Nuggets		37	84	0.440	12	28	0.429	19	22	0.864	6	31	37	26	16	7	8	6	105
3/19	Mavericks	W	44	91	0.484	10	30	0.333	15	17	0.882	3	37	40	31	18	6	9	3	113
18,354	at Spurs		39	89	0.438	14	39	0.359	15	21	0.714	9	39	48	31	14	6	16	10	107
3/21	Mavericks	W	43	86	0.500	10	32	0.313	17	28	0.607	11	32	43	33	20	12	13	3	113
20,277	vs. Jazz		38	83	0.458	4	30	0.133	17	19	0.895	5	33	38	29	23	6	18	3	97
3/25	Mavericks	W	44	92	0.478	12	42	0.286	15	18	0.833	10	37	47	31	17	9	6	7	115
18,206	at Jazz		37	87	0.425	13	39	0.333	18	22	0.818	11	35	46	28	15	6	13	3	105
3/26	Mavericks	W	51	92	0.554	22	39	0.564	8	13	0.615	5	44	49	34	18	10	9	4	132
17,832	at Kings		35	90	0.389	11	30	0.367	15	19	0.789	11	31	42	27	15	6	14	5	96
3/29	Mavericks	W	35	74	0.473	15	35	0.429	22	33	0.667	6	36	42	24	12	4	10	6	107
17,832	at Kings		40	92	0.435	15	32	0.469	8	12	0.667	10	35	45	24	22	9	11	1	103
3/31	Mavericks	W	48	93	0.516	24	47	0.511	5	9	0.556	10	37	47	24	17	7	14	8	125
18,055	at Rockets		39	92	0.424	13	38	0.342	16	19	0.842	12	31	43	22	14	9	12	3	107
4/2	Mavericks	L	39	89	0.438	15	40	0.375	7	11	0.636	8	34	42	27	14	8	15	7	100
18,064	at Warriors		41	90	0.456	15	32	0.469	7	7	1.000	11	41	52	29	18	9	17	4	104
4/4	Mavericks	W	38	94	0.404	18	49	0.367	15	17	0.882	11	42	53	20	17	7	14	7	109
20,211	vs. Hawks		34	85	0.400	13	38	0.342	14	21	0.667	11	45	56	21	22	7	21	2	95
4/5	Mavericks	W	40	84	0.476	12	34	0.353	16	21	0.762	8	33	41	30	17	9	18	9	108
20,425	vs. Warriors		41	93	0.441	12	35	0.343	12	18	0.667	11	33	44	27	19	12	15	5	106
4/7	Mavericks	W	46	85	0.541	15	39	0.385	40	45	0.889	6	41	47	21	26	4	17	6	147
20,317	vs. Rockets		46	93	0.495	17	41	0.415	27	35	0.771	4	28	32	31	34	11	11	6	136
4/9	Mavericks	W	50	93	0.538	17	50	0.340	13	20	0.650	16	39	55	35	19	6	15	7	130
17,425	at Hornets		39	89	0.438	10	32	0.313	16	21	0.762	8	31	39	24	16	8	12	3	104
4/10	Mavericks	W	43	87	0.494	15	44	0.341	10	13	0.769	8	31	39	27	13	8	7	8	111
19,660	at Heat		33	81	0.407	13	30	0.433	13	13	1.000	12	34	46	22	16	3	18	1	92
4/12	Mavericks	L	36	83	0.434	8	29	0.276	9	12	0.750	9	40	49	20	9	5	20	5	89
20,274	vs. Pistons	_	46	95	0.484	8	31	0.258	7	9	0.778	6	34	40	23	10	11	7	7	107
4/14	Mavericks	L	32	97	0.330	8	39	0.205	14	17	0.824	12	29	41	19	15	8	15	2	86
18,203	at Thunder	_	54	97	0.557	14	34	0.412	13	16	0.813	11	47	58	38	17	6	15	6	135
. 5,200	TOTALS	82	3,535	7,352	0.481	1,197	3,242	0.369	1,397	1,842	0.758	797	2,724	3,521	2,106	1,500	563	1,027	406	9,664
	OPPONENTS	82	3,522	7,413	0.475	1,075	2,921	0.368	1,364	1,772	0.770	896	2,800	3,696	2,258	1,667	603	1,127	331	9,483
	J JILLI10		,,	,		,•	,		,	, -			,	.,	,	,		,		.,



MAVERICKS RECORD WHEN	OVERALL	HOME	ROAD
Outrebounding opponent	22-8	11-5	11-3
Outrebounded by opponent	27-23	14-10	13-13
Tied in Rebounding	1-1	0-1	1-0
Shooting better than opponent	37-3	16-3	21-0
Shooting worse than opponent	13-29	9-13	4-16
Shooting same than opponent	0-0	0-0	0-0
More FTM than opponent	28-13	15-8	13-5
Less FTM than opponent	16-15	7-8	9-7
Same FTM than opponent	6-4	3-0	3-4
	05.40	40.0	40.0
More 3FGM than opponent	35-10	16-8	19-2
Less 3FGM than opponent	12-18	7-7	5-11
Same 3FGM than opponent	3-4	2-1	1-3
More assists than opponent	26-3	12-2	14-1
Less assists than opponent	18-28	10-13	8-15
Same assists than opponent	6-1	3-1	3-0
cume assists than opponent	<u> </u>	<u> </u>	
More turnovers than opponent	17-16	11-8	6-8
Less turnovers than opponent	28-14	13-7	15-7
Same turnovers than opponent	5-2	1-1	4-1
Bench outscores opponent bench	29-12	12-6	17-6
Opponent bench outscores DAL	20-20	12-10	8-10
Bench scoring equal	1-0	1-0	0-0
0 1 1 11 00 11	0-0	0-0	0.0
Scoring less than 80 points	* *		0-0
Scoring between 80-89 points	0-4	0-1	0-3
Scoring between 90-99 points	0-3	0-1	0-2
Scoring between 100-109	6-6	4-4	2-2
Scoring 110 or more points	44-19	21-10	23-9
Opponent scores less than 80	0-0	0-0	0-0
Opponent scores between 80-89	0-0	0-0	0-0
Opponent scores between 90-99	9-0	6-0	3-0
Opponent scores between 100-109	17-4	7-2	10-2
Opponent scores 110 or more	24-28	12-14	12-14
5FF55 000100 110 01 111010	= - = =		.=

NUMBER OF TIMES RECORDING	POINTS			REB	AST	BLK	STL		
	10+	20+	30+	10+	10+	3+	3+	DD	TD
Greg Brown III	-					1		-	
Seth Curry	6						1		
Dexter Dennis	1								
Luka Dončić	70	65	50	33	37	1	9	49	21
Danté Exum	17	3					1	-	
Alex Fudge	1	-		-			1	-	
Daniel Gafford	18	3		6	-	9	-	6	-
Josh Green	22	3		-		-	3	-	-
Tim Hardaway Jr.	55	17	6	-	-	-	2	-	-
Jaden Hardy	18	2			-	-	1	-	-
Richaun Holmes	2	-		2	-	-	-	1	-
Kyrie Irving	58	46	13		5	1	7	5	
Derrick Jones Jr.	28	6		2		5	4	2	
Maxi Kleber	4	1		1		2	1	1	
AJ Lawson	4	-					1	-	
Dereck Lively II	22	4		13		6	1	8	
Markieff Morris	1								
Dwight Powell	4			3		1	2	1	
Olivier-Maxence Prosper	4	1	-	-	-			-	-
P.J. Washington Jr.	17	4	1	3	-	2	3	2	-
Brandon Williams	1	1		-	-			-	-
Grant Williams	16	2				1	2	-	-

NUMBER OF TIMES LEADING TEAM IN (INC						
	PTS	REB	AST	BLK	STL	MIN
Greg Brown III				3	-	-
Seth Curry			1	1	3	
Dexter Dennis			1	2		
Luka Dončić	55	42	63	13	27	53
Danté Exum		1	5	3	3	1
Alex Fudge					1	
Daniel Gafford	-	5		15	5	
Josh Green	1	1	2	3	13	2
Tim Hardaway Jr.	3	1	1	2	8	2
Jaden Hardy	1	1	4	3	3	1
Richaun Holmes		2	1	4	-	-
Kyrie Irving	19	7	14	6	23	19
Derrick Jones Jr.	1	2	-	19	13	-
Maxi Kleber		1		12	3	
AJ Lawson				1	1	-
Dereck Lively II		17		31	9	
Markieff Morris			1	2	1	-
Dwight Powell		7	4	14	4	-
Olivier-Maxence Prosper	1	1		1	1	3
P.J. Washington Jr.	1	4		4	7	
Brandon Williams	1		1			-
Grant Williams	2	2	1	17	3	1

STARTING LINEUR	PS						
LAST USED	GAME	FORWARD	FORWARD	CENTER	GUARD	GUARD	RECORD
10/25/23	at Spurs	D. Jones Jr.	G. Williams	M. Kleber	L. Dončić	K. Irving	1-0
11/08/23	vs. Raptors	D. Jones Jr.	G. Williams	D. Powell	K. Irving	L. Dončić	0-1
11/22/23	at Lakers	D. Jones Jr.	G. Williams	D. Lively II	K. Irving	L. Dončić	6-4
11/25/23	at Clippers	D. Jones Jr.	G. Williams	R. Holmes	K. Irving	L. Dončić	0-1
11/28/23	vs. Rockets	J. Green	G. Williams	D. Lively II	K. Irving	L. Dončić	1-0
12/01/23	vs. Grizzlies	D. Jones Jr.	G. Williams	D. Lively II	J. Green	K. Irving	0-1
12/02/23	vs. Thunder	D. Jones Jr.	G. Williams	D. Lively II	S. Curry	L. Dončić	0-1
12/11/23	at Grizzlies	D. Exum	D. Jones Jr.	D. Lively II	S. Curry	L. Dončić	1-0
2/12/23	vs. Lakers	D. Exum	G. Williams	D. Lively II	S. Curry	L. Dončić	1-0
12/16/23	at Trail Blazers	D. Jones Jr.	G. Williams	D. Lively II	D. Exum	L. Dončić	1-1
2/20/23	vs. Clippers	D. Jones Jr.	G. Williams	D. Powell	D. Exum	L. Dončić	0-2
12/22/23	at Rockets	D. Jones Jr.	G. Williams	M. Morris	J. Hardy	T. Hardaway Jr.	0-1
2/23/23	vs. Spurs	T. Hardaway Jr.	D. Jones Jr.	G. Williams	D. Exum	L. Dončić	1-0
12/27/23	vs. Cavaliers	T. Hardaway Jr.	D. Jones Jr.	D. Lively II	D. Exum	L. Dončić	1-1
2/28/23	at Timberwolves	D. Jones Jr.	G. Williams	D. Lively II	J. Hardy	D. Exum	0-1
2/30/23	at Warriors	D. Exum	D. Jones Jr.	D. Lively II	J. Hardy	L. Dončić	1-0
1/01/24	at Jazz	D. Exum	D. Jones Jr.	D. Lively II	K. Irving	L. Dončić	2-1
01/05/24	vs. Trail Blazers	J. Green	D. Jones Jr.	D. Powell	J. Hardy	K. Irving	1-0
01/09/24	vs. Grizzlies	J. Green	D. Jones Jr.	D. Powell	K. Irving	L. Dončić	1-1
01/13/24	vs. Pelicans	J. Green	D. Jones Jr.	D. Powell	T. Hardaway Jr.	K. Irving	1-1
)1/15/24	vs. Pelicans	J. Green	M. Kleber	D. Lively II	T. Hardaway Jr.	K. Irving	1-0
)1/17/24	at Lakers	T. Hardaway Jr.	D. Jones Jr.	D. Lively II	L. Dončić	K. Irving	0-1
1/22/24	vs. Celtics	J. Green	D. Jones Jr.	D. Lively II	K. Irving	L. Dončić	1-1
1/26/24	at Hawks	D. Jones Jr.	G. Williams	D. Lively II	J. Green	L. Dončić	4-1
1/27/24	vs. Kings	J. Green	G. Williams	D. Lively II	J. Hardy	L. Dončić	0-1
1/29/24	vs. Magic	J. Green	J. Green	D. Lively II	L. Dončić	L. Dončić	1-0
1/31/24	at Timberwolves	J. Green	G. Williams	R. Holmes	J. Hardy	T. Hardaway Jr.	0-1
02/03/24	vs. Bucks	D. Jones Jr.	G. Williams	M. Kleber	J. Green	L. Dončić	0-1
02/10/24	vs. Thunder	J. Green	D. Jones Jr.	M. Kleber	K. Irving	L. Dončić	4-0
)2/14/24	vs. Spurs	J. Green	P. Washington Jr.	D. Gafford	K. Irving	L. Dončić	2-0
3/05/24	vs. Pacers	J. Green	P. Washington Jr.	D. Lively II	K. Irving	L. Dončić	2-5
)4/05/24	vs. Warriors	D. Jones Jr.	P. Washington Jr.	D. Gafford	D. Exum	K. Irving	1-1
04/10/24	at Heat	D. Jones Jr.	P. Washington Jr.	D. Gafford	K. Irving	L. Dončić	15-1
04/12/24	vs. Pistons	D. Jones Jr.	P. Washington Jr.	D. Gafford	T. Hardaway Jr.	D. Exum	0-1
)4/14/24	at Thunder	J. Green	O. Prosper	D. Powell	T. Hardaway Jr.	J. Hardy	0-1

NAME	INJURY/ILLNESS	DATES OUT	GAMES MISSED
Seth Curry	Right Hip; Soreness	11/19	1
,	Illness; Non-COVID Illness	12/14	1
	Illness	12/30	1
	Left Ankle; Sprain	1/22	1
uka Dončić	Left Calf; Strain	10/25	1
uka Doncic		12/22	
	Left Quad; Strain		1
	Left Quad; Soreness	12/28	1
	Right Ankle; Swelling	1/5	1
	Right Ankle; Sprain	1/11 through 1/15/24; 1/31	4
	Left Hamstring; Soreness	3/14	1
	Right Knee; Soreness	4/5	1
	Left Ankle; Soreness	4/12 through 4/14/24	2
anté Exum	Left Lower Leg; Contusion	12/22	1
	Right Heel; Contusion	1/3 through 1/5/24	2
	Right Plantar Fascia; Sprain	1/7	1
	Right Plantar; Sprain	1/9 through 1/22/24	6
	Right Knee; Soreness	1/27 through 1/29/24; 2/3	3
	Right Knee; Bursitis	1/31; 2/5 through 2/27/24	10
		1/31; 2/5 through 2/2/1/24 4/14	10
0	Right Foot; Sprain		· ·
Paniel Gafford	Right Elbow; Soreness	4/14	1
osh Green	Right Elbow; Sprain	12/2 through 12/27/23	13
	Illness	1/17	1
	Right Ankle; Sprain	3/17 through 4/9/24	12
im Hardaway Jr.	Back; Spasms	12/1 through 12/2/23; 12/11	3
tichaun Holmes	Illness; Non-COVID Illness	12/16	1
Lyrie Irving	Left Foot; Sprain	10/30 through 11/1/23; 11/15	3
, - 3	Right Foot; Soreness	12/2	1
	Right Heel; Contusion	12/11 through 12/30/23	12
	Right Thumb; Sprain	1/24 through 2/3/24; 2/6	7
	Left Hamstring; Soreness	4/12 through 4/14/24	2
Perrick Jones Jr.	Left Quad; Contusion	12/12	1
Perfick Jones Jr.			•
	Right Calf; Contusion	1/15	1
	Left Wrist; Sprain	1/27 through 1/31/24	3
	Left Shoulder; Sprain	4/14	1
laxi Kleber	Right Small Toe; Dislocation	11/3 through 11/6/23; 11/10/23 through 1/11/24; 1/26; 2/6	36
	Right Small Toe; Dislocation; Nasal Fracture	2/14; 2/28	2
	Right Knee; Soreness	3/25	1
	Back; Spasms	4/5	1
	Low Back; Spasms	4/14	1
ereck Lively II	Illness; Non-COVID	11/8	1
	Low Back; Contusion	11/25	1
	Left Ankle; Sprain	12/18 through 12/23/23; 1/5 through 1/13/24	9
	Nose; Broken	1/31	1
	Nasal; Fracture	2/3 through 2/12/24	6
	•		1
	Right Knee; Soreness	4/2	•
	Right Knee Sprain	4/4 through 4/14/24	7
larkieff Morris	Illness; Non-COVID Illness	11/3	1
	Illness	1/5	1
wight Powell	Left Eye; Corneal Abrasion	1/24 through 1/27/24	3
J. Washington Jr.	Right Ankle; Sprain	4/14	1
Brandon Williams	Left Wrist; Sprain	3/13 through 3/17/24	3
Grant Williams	Right Knee; Soreness	12/6 through 12/8/23	2
	Right Knee; Bone Bruise	12/11	1
	Right Ankle; Sprain	1/5 through 1/7/24	2
	ragat Alikie, Opialii	TOTAL GAMES MISSED	183



		DALLAS MAVERICKS		OPPONENTS
Points	40	Kyrie Irving vs. LAC 4/28/24	33	Shai Gilgeous-Alexander at OKC 5/9/24
. •	.5	1. (y. 1. 1. 1. 1. 1. 1. 1. 1. 1. 1. 1. 1. 1.	33	James Harden vs. LAC 4/28/24
			33	Paul George vs. LAC 4/28/24
Points in a Quarter	20	Kyrie Irving (3rd) at LAC 4/21/24	16	Paul George (1st) vs. LAC 4/28/24
Points in a Half	28	Kyrie Irving (2nd) vs. LAC 5/3/24	26	Paul George (1st) vs. LAC 4/28/24
Field Goals	14	Luka Dončić at LAC 5/1/24	13	Shai Gilgeous-Alexander at OKC 5/9/24
	14	Kyrie Irving vs. LAC 4/28/24		
Field Goal Attempts	26	Luka Dončić vs. LAC 5/3/24	24	Shai Gilgeous-Alexander at OKC 5/9/24
	26	Luka Dončić at LAC 5/1/24		g
	26	Luka Dončić at LAC 4/23/24		
	26	Luka Dončić at LAC 4/21/24		
Field Goal Percentage	1.000	Dereck Lively II (5-5) at LAC 5/1/24	1.000	Mason Plumlee (3-3) vs. LAC 4/28/24
3-PT Field Goal	7	P.J. Washington Jr. at OKC 5/9/24	7	Paul George vs. LAC 4/28/24
3-PT FG Attempts	14	Luka Dončić vs. LAC 4/26/24	12	Paul George at LAC 4/21/24
	14	Luka Dončić at LAC 4/23/24		
3-PT FG Percentage	1.000	Maxi Kleber (1-1) vs. LAC 4/28/24	1.000	Terance Mann (3-3) at LAC 4/21/24
. .	1.000	Maxi Kleber (1-1) vs. LAC 4/26/24		(**,***
Free Throws	9	Luka Dončić vs. LAC 5/3/24	11	Shai Gilgeous-Alexander at OKC 5/7/24
Free Throw Attempts	12	Dereck Lively II vs. OKC 5/11/24	13	Shai Gilgeous-Alexander at OKC 5/7/24
Free Throw Percentage	1.000	Kyrie Irving (6-6) vs. LAC 4/28/24	1.000	Shai Gilgeous-Alexander (6-6) at OKC 5/9/24
		, , , , , , , , , , , , , , , , , , , ,	1.000	Paul George (6-6) at LAC 4/23/24
			1.000	James Harden (6-6) at LAC 4/21/24
Offensive Rebounds	5	Daniel Gafford at OKC 5/7/24	5	Terance Mann vs. LAC 5/3/24
	5	Dereck Lively II vs. LAC 5/3/24	5	Ivica Zubac at LAC 4/23/24
Defensive Rebounds	12	Luka Dončić vs. OKC 5/11/24	11	Ivica Zubac at LAC 4/21/24
	12	Luka Dončić at LAC 4/21/24		
Total Rebounds	15	Luka Dončić vs. OKC 5/11/24	15	Ivica Zubac at LAC 4/21/24
Assists	13	Luka Dončić vs. LAC 5/3/24	13	James Harden vs. LAC 5/3/24
Steals	3	Luka Dončić at OKC 5/9/24	4	Paul George vs. LAC 4/28/24
	3	P.J. Washington Jr. vs. LAC 4/26/24	4	Kawhi Leonard at LAC 4/23/24
	3	Kyrie Irving at LAC 4/23/24	·	
Blocks	5	Daniel Gafford at OKC 5/7/24	5	Shai Gilgeous-Alexander vs. OKC 5/11/24
Minutes	45:43	Luka Dončić at LAC 4/23/24	43:55	James Harden vs. LAC 4/26/24
Points in Paint	20	Luka Dončić at LAC 5/1/24	20	Ivica Zubac at LAC 4/21/24
Second Chance Points	7	Kyrie Irving vs. LAC 5/3/24	9	Chet Holmgren at OKC 5/7/24
Fast Break Points	9	Kyrie Irving at LAC 4/21/24	8	James Harden at LAC 4/23/24
	·	,	<u> </u>	
ast preak points	9	Nyne iiving at LAC 4/21/24	8	James Haruett at LAC 4/23/24

MAVERICKS HIGHS	MAVERICKS LOWS	CATEGORY	OPPONENTS HIGHS	OPPONENTS LOWS
123 at LAC 5/1/24	95 at OKC 5/7/24	Points	117 at OKC 5/7/24	90 vs. LAC 4/26/24
36 at OKC 5/9/24	16 vs. LAC 4/28/24	Points/1st Qtr.	39 vs. LAC 4/28/24	19 at LAC 4/23/24
36 vs. LAC 4/26/24	8 at LAC 4/21/24	Points/2nd Qtr.	39 at OKC 5/7/24	18 vs. LAC 4/26/24
68 at OKC 5/9/24	30 at LAC 4/21/24	Points/1st Half	66 vs. LAC 4/28/24	41 (2) vs. LAC 4/26/24
35 vs. LAC 5/3/24	20 at LAC 4/23/24	Points/3rd Qtr.	31 at LAC 4/21/24	16 vs. LAC 4/28/24
34 at LAC 5/1/24	16 at OKC 5/7/24	Points/4th Qtr.	34 vs. LAC 4/28/24	21 at OKC 5/9/24
67 (2) at LAC 5/1/24	42 at OKC 5/7/24	Points/2nd Half	55 at OKC 5/7/24	47 at LAC 5/1/24
(=) =				
47 at LAC 5/1/24	31 at LAC 4/21/24	Field Goals	43 vs. LAC 4/28/24	32 (2) vs. LAC 4/26/24
91 vs. OKC 5/11/24	76 at LAC 4/23/24	Field Goal Attempts	89 (2) at OKC 5/9/24	70 vs. LAC 4/26/24
.540 at LAC 5/1/24	.388 at LAC 4/21/24	Field Goal Percentage	.538 vs. LAC 4/28/24	.368 at LAC 4/23/24
18 at OKC 5/9/24	9 vs. LAC 4/26/24	3-PT Field Goal	18 (2) vs. LAC 4/28/24	8 (2) vs. LAC 5/3/24
39 at LAC 5/1/24	33 (4) vs. OKC 5/11/24	3-PT FG Attempts	36 at LAC 4/21/24	29 (2) vs. LAC 4/28/24
.486 at OKC 5/9/24	.257 vs. LAC 4/26/24	3-PT FG Percentage	.621 vs. LAC 4/28/24	.257 at LAC 5/1/24
		•		
25 at LAC 4/21/24	14 vs. LAC 4/26/24	Free Throws	25 vs. LAC 5/3/24	11 at LAC 4/21/24
33 (2) vs. LAC 5/3/24	19 vs. LAC 4/26/24	Free Throw Attempts	32 vs. LAC 5/3/24	13 at LAC 4/21/24
.800 vs. LAC 4/28/24	.640 vs. OKC 5/11/24	Free Throw Percentage	.941 at OKC 5/9/24	.667 vs. LAC 4/28/24
		•		
18 vs. LAC 5/3/24	9 (2) at LAC 5/1/24	Offensive Rebounds	16 (2) at OKC 5/7/24	5 vs. LAC 4/28/24
39 at LAC 4/23/24	25 vs. LAC 4/26/24	Defensive Rebounds	36 at OKC 5/7/24	24 vs. LAC 4/28/24
50 at LAC 4/23/24	36 vs. LAC 4/26/24	Total Rebounds	52 at OKC 5/7/24	29 vs. LAC 4/28/24
30 at OKC 5/9/24	14 at LAC 4/21/24	Assists	29 at OKC 5/7/24	18 (2) at LAC 5/1/24
12 vs. LAC 4/26/24	5 (3) at OKC 5/7/24	Steals	10 vs. LAC 4/28/24	4 (2) vs. LAC 5/3/24
23 vs. LAC 5/3/24	14 vs. OKC 5/11/24	Team Fouls	24 vs. LAC 5/3/24	16 at LAC 5/1/24
24 vs. LAC 5/3/24	15 at LAC 4/21/24	Personal Fouls	27 vs. LAC 4/28/24	18 (2) at OKC 5/9/24
16 vs. LAC 4/28/24	8 (3) at LAC 5/1/24	Turnovers	19 vs. LAC 4/26/24	8 at LAC 4/23/24
9 at LAC 4/21/24	2 vs. OKC 5/11/24	Blocks	11 vs. OKC 5/11/24	0 at LAC 5/1/24
		•		
56 at LAC 5/1/24	32 (3) at OKC 5/7/24	Points in Paint	54 at OKC 5/9/24	36 at LAC 4/21/24
21 vs. LAC 5/3/24	8 at LAC 4/23/24	Second Chance Points	25 at OKC 5/7/24	6 vs. LAC 4/28/24
22 vs. LAC 4/26/24	8 at OKC 5/7/24	Fast Break Points	17 at LAC 4/23/24	5 at LAC 4/21/24
32 at LAC 5/1/24	0 at LAC 4/21/24	Biggest Lead	31 vs. LAC 4/28/24	2 (2) vs. LAC 5/3/24
52 at LAC 5/1/24	13 (2) vs. LAC 4/28/24	Bench Points	42 (2) at OKC 5/7/24	16 at LAC 4/23/24
29 vs. LAC 4/26/24	10 vs. OKC 5/11/24	Points Off Turnovers	23 vs. LAC 4/28/24	5 at LAC 4/21/24
		_		



BY MAVERICKS		BY OPPONENT
	AN INDIVIDUAL	
9 PTS, Luka Dončić: (DAL W, 130-104) @ Charlotte, 04/09/24	Scored 30+ points	34 PTS, Lauri Markkanen: (DAL W, 115-105) @ Utah, 03/25/2
8 PTS, Kyrie Irving: (DAL W, 147-136 (OT)) vs. Houston, 04/07/24	Scored 40+ points	48 PTS, Giannis Antetokounmpo: (DAL L, 117-129) vs. Milwaukee, 02/03/2
3 PTS, Luka Dončić: (DAL W, 148-143) @ Atlanta, 01/26/24	Scored 50+ points	57 PTS, Stephen Curry: (DAL W, 134-132) vs. Golden State, 02/06/2
5 REB, Daniel Gafford: (DAL W, 108-106) vs. Golden State, 04/05/24	Had 15+ Rebounds	16 REB, Jalen Johnson: (DAL W, 109-95) vs. Atlanta, 04/04/2
1 REB, Luka Dončić: (DAL W, 126-121 (OT)) vs. New York, 12/27/22	Had 20+ Rebounds	23 REB, Jarrett Allen: (DAL L, 110-113) vs. Cleveland, 12/27/2
5 REB, Tyson Chandler: (DAL W, 109-102 (OT)) vs. New York, 11/26/14	Had 25+ Rebounds	25 REB, Rudy Gobert: (DAL L, 107-112 (OT)) vs. Utah, 01/20/
6 AST, Luka Dončić: (DAL W, 113-107) @ San Antonio, 03/19/24	Had 15+ assists	16 AST, Tyus Jones: (DAL W, 112-104) vs. Washington, 02/12/2
0 AST, Luka Dončić: (DAL W, 125-124) vs. Washington, 05/01/21	Had 20+ assists	20 AST, Deron Williams: (DAL L, 110-116) @ Utah, 03/03/0
BLK, Daniel Gafford: (DAL W, 125-107) @ Houston, 03/31/24	Had 5+ Blocks	6 BLK, Victor Wembanyama: (DAL W, 113-107) @ San Antonio, 03/19/2
3 BLK, Shawn Bradley: (DAL L, 91-99) vs. Portland, 04/07/98	Had 10+ Blocks	10 BLK, Serge Ibaka: (DAL L, 86-95) vs. Oklahoma City, 02/01/
STL, P.J. Washington Jr.: (DAL W, 108-106) vs. Golden State, 04/05/24	Had 5+ Steals	5 STL, Giannis Antetokounmpo: (DAL L, 117-129) vs. Milwaukee, 02/03/2
0 FGM, Kyrie Irving: (DAL W, 111-92) @ Miami, 04/10/24	Made 10+ Field Goals	10 FGM, Lauri Markkanen: (DAL W, 115-105) @ Utah, 03/25/2
5 FGM, Kyrie Irving: (DAL W, 147-136 (OT)) vs. Houston, 04/07/24	Made 15+ Field Goals	20 FGM, Giannis Antetokounmpo: (DAL L, 117-129) vs. Milwaukee, 02/03/
1 FGM, Mark Aguirre: (DAL W, 119-101) vs. Denver Nuggets, 03/24/84	Made 20+ Field Goals	20 FGM, Giannis Antetokounmpo: (DAL L, 117-129) vs. Milwaukee, 02/03/
3FGM, Luka Dončić: (DAL W, 130-104) @ Charlotte, 04/09/24	Made 7+ 3-Pointers	7 3FGM/7 3FGM, Donovan Mitchell/Max Strus: (DAL L, 119-121) @ Cleveland, 02/27/2
5 3FGM, Luka Dončić: (DAL W, 111-92) @ Miami, 04/10/24	10+ 3-Pointer Attempts	14 3FGM, Stephen Curry: (DAL W, 108-106) vs. Golden State, 04/05/2
5 FTM, Kyrie Irving: (DAL W, 147-136 (OT)) vs. Houston, 04/07/24	Made 15+ Free Throws	15 FTM, Jayson Tatum: (DAL L, 110-119) vs. Boston, 01/22/
1 FTM, Dirk Nowitzki: (DAL W, 113-106 (OT)) vs. Houston, 12/02/04	Made 20+ Free Throws	21 FTM, Kevin Durant: (DAL L, 114-117 (OT)) vs. Oklahoma City, 01/18/
0 FD, Luka Dončić: (DAL W, 113-97) vs. Utah, 03/21/24	10+ Fouls Drawn	10 FD, Rudy Gobert: (DAL L, 87-121) @ Minnesota, 01/31/
3 FGM/12 FGM, Luka Dončić/Daniel Gafford: (DAL W, 130-104) @ Charlotte, 04/09/24	Two Players with 10+ Field Goals Made	11 FGM/10 FGM, Jaylen Brown/Jayson Tatum: (DAL L, 110-138) @ Boston, 03/01/
3FGM/5 3FGM, Luka Dončić/P.J. Washington Jr.: (DAL W, 109-95) vs. Atlanta, 04/04/24	Two Players with 5+ 3-Pointers Made	5 3FGM/5 3FGM, Duncan Robinson/Terry Rozier: (DAL W, 114-108) vs. Miami, 03/07/
9 PTS, 12 REB, 10 AST, Luka Dončić: (DAL W, 130-104) @ Charlotte, 04/09/24	Had a triple-double	13 PTS, 12 REB, 10 AST, Domantas Sabonis: (DAL W, 107-103) @ Sacramento, 03/29/
0 PTS, 21 REB, Luka Dončić: (DAL W, 126-121 (OT)) vs. New York, 12/27/22	Had a 20/20 game	24 PTS, 23 REB, Jarrett Allen: (DAL L, 110-113) vs. Cleveland, 12/27/
nd period, Kyrie Irving: (DAL W, 109-95) vs. Atlanta, 04/04/24	Had a four-point play	1st period/2nd period, Vit Krejci/Garrison Mathews: (DAL W, 109-95) vs. Atlanta, 04/04/
10 points, 1970 in hig. (DAE 11, 100 00) 10.7 Additid, 0.70 IIE.	A TEAM	to portion and portion, see that again and management (as a see see see see see see see see see
30 PTS, (DAL W, 130-104) @ Charlotte, 04/09/24	Scored 120+ points	135 PTS, (DAL L, 86-135) @ Oklahoma City, 04/14/
30 PTS, (DAL W, 130-104) @ Charlotte, 04/09/24	Scored 130+ points	135 PTS, (DAL L, 86-135) @ Oklahoma City, 04/14/
47 PTS, (DAL W, 147-136 (OT)) vs. Houston, 04/07/24	Scored 140+ points	143 PTS, (DAL W, 148-143) @ Atlanta, 01/26/
56 PTS, (DAL W, 156-147 (2OT)) @ Houston, 04/11/95	Scored 150+ points	153 PTS, (DAL L, 149-153 (OT)) vs. Houston, 07/31/
23 (43-69), (DAL W, 131-129) vs. Orlando, 01/29/24	Shot .600+ from the field	.600 (51-85), (DAL L, 109-132) vs. Phoenix, 01/24/
6 PTS, (DAL W, 130-104) @ Charlotte, 04/09/24	Won by 20+ points	49 PTS, (DAL L, 86-135) @ Oklahoma City, 04/14/
6 PTS, (DAL W, 132-96) @ Sacramento, 03/26/24	Won by 30+ points	49 PTS, (DAL L, 86-135) @ Oklahoma City, 04/14/
DPTS, (DAL W, 147-97) vs. Utah, 12/06/23	Won by 40+ points	49 PTS, (DAL L, 86-135) @ Oklahoma City, 04/14.
D PTS, (DAL W, 147-97) vs. Utah, 12/06/23	Won by 50+ points	58 PTS, (DAL L, 139-81) @ Sacramento, 12/29
1 REB, (DAL W, 130-104) @ Charlotte, 04/09/24	Had 60+ rebounds	67 REB, (DAL L, 86-135) @ Oklahoma City, 04/14,
5 AST, (DAL W, 130-104) @ Charlotte, 04/09/24	Had 35+ assists	38 AST, (DAL L, 86-135) @ Oklahoma City, 04/14/
0 AST, (DAL W, 125-97) vs. New Orleans, 11/11/03	Had 40+ assists	42 AST, (DAL L, 89-114) @ Charlotte, 02/11/
FGM, (DAL W, 130-104) @ Charlotte, 04/09/24	Made 50+ field goals	54 FGM, (DAL L, 86-135) @ Oklahoma City, 04/14/
4 3FGM, (DAL W, 125-107) @ Chandle, 0400/24	Made 20+ 3-pointers	21 3FGM, (DAL L, 110-138) @ Boston, 03/01/
	Made 35+ free throws	
0 FTM, (DAL W, 147-136 (OT)) vs. Houston, 04/07/24	Overtime Win	37 FTM, (DAL L, 123-140) @ Portland, 01/15/
st OT, (DAL W, 147-136 (OT)) vs. Houston, 04/07/24		1st OT, (DAL L, 130-132 (OT)) @ Atlanta, 04/02/
nd OT, (DAL W, 119-115 (2OT)) @ LA Lakers, 01/12/23	Double-Overtime Win	2nd OT, (DAL L, 115-117 (2OT)) @ Boston, 12/12/
Never Has Happened *	Triple-Overtime Win	3rd OT, (DAL L, 121-123 (3OT)) @ Utah, 04/16/
/4/2024 — 4/10/2024 (5)	THE MAVERICKS (SINGLE-SEASON)	
14/2024 — 4/10/2024 (5)	Won 5 straight	
(00)0044 00)0044 (40)	M 40 -ti-ht	
	Won 10 straight	
77/2024 — 4/7/2024 (7)	Won 5 straight at home	
7/2024 — 4/7/2024 (7) 1/6/2018 — 12/12/2018 (11)	Won 5 straight at home Won 10 straight at home	
77/2024 — 4/7/2024 (7) 1/6/2018 — 12/12/2018 (11) 2/9/2006 — 3/6/2007 (23)	Won 5 straight at home Won 10 straight at home Won 15 straight at home	
22/2011 — 2/9/2011 (10) 7/2024 — 4/7/2024 (7) 1/6/2018 — 12/12/2018 (11) 2/9/2006 — 3/6/2007 (23) 1/9/2024 — 3/31/2024 (5)	Won 5 straight at home Won 10 straight at home Won 15 straight at home Won 5 straight on road	
7/2024 — 4/7/2024 (7) 1/6/2018 — 12/12/2018 (11) 2/9/2006 — 3/6/2007 (23) 19/2024 — 3/31/2024 (5) Never Has Happened *	Won 5 straight at home Won 10 straight at home Won 15 straight at home Won 5 straight on road Won 10 straight on road	
7/2024 — 4/7/2024 (7) 1/6/2018 — 12/12/2018 (11) 2/9/2006 — 3/6/2007 (23) 19/2024 — 3/31/2024 (5) Never Has Happened *	Won 5 straight at home Won 10 straight at home Won 15 straight at home Won 5 straight on road	
77/2024 — 4/7/2024 (7) 1/6/2018 — 12/12/2018 (11) 2/9/2006 — 3/6/2007 (23)	Won 5 straight at home Won 10 straight at home Won 15 straight at home Won 5 straight on road Won 10 straight on road	
77/2024 — 4/7/2024 (7) 1/6/2018 — 12/12/2018 (11) 2/9/2006 — 3/6/2007 (23) 1/19/2024 — 3/31/2024 (5) Never Has Happened * Never Has Happened *	Won 5 straight at home Won 10 straight at home Won 15 straight at home Won 5 straight on road Won 10 straight on road Won 15 straight on road	
77/2024 — 4/7/2024 (7) 1/6/2018 — 12/12/2018 (11) 2/9/2006 — 3/6/2007 (23) /19/2024 — 3/31/2024 (5) Never Has Happened * Never Has Happened *	Won 5 straight at home Won 10 straight at home Won 15 straight at home Won 5 straight on road Won 10 straight on road Won 15 straight on road Lost 5 straight	



TEAM TREND	W/L	LAST GAME
<4 Mavericks w/ 10+ pts	5-6	vs. DET 4/12/24
4+ Mavericks w/ 10+ pts 5+ Mavericks w/ 10+ pts	45-26 31-7	@ OKC 4/14/24 @ MIA 4/10/24
6+ Mavericks w/ 10+ pts	12-1	vs. GSW 3/13/24
7+ Mavericks w/ 10+ pts	3-0	vs. OKC 2/10/24
8+ Mavericks w/ 10+ pts	0-0	
Mavericks no 20+ pt scorer	0-4	@ MIN 1/31/24
Opp no 20+ pt scorer	6-1	@ OKC 4/14/24
2+ Mavericks w/20+ pt scorer	43-18	@ MIA 4/10/24
2+ Opp w/20+ pt scorer	26-22	@ CHA 4/9/24
3+ Mavericks w/20+ pt scorer	11-7	@ GSW 4/2/24
3+ Opp w/20+ pt scorer	9-5	vs. HOU 4/7/24
Mavericks w/30+ pt scorer	37-22	@ CHA 4/9/24
Opp w/30+ pt scorer	18-17 3-0	@ UTA 3/25/24 @ MIA 4/10/24
All 5 Starters w/10+ pts Opp 5 Starters w/10+ pts	10-9	@ SAC 3/29/24
2+ reserves w/10+ pts	22-7	@ OKC 4/14/24
Opp 2+ reserves w/10+ pts	26-21	@ OKC 4/14/24
3+ reserves w/10+ pts	5-3	@ OKC 4/14/24
Opp 3+ reserves w/10+ pts	6-10	@ OKC 4/14/24
Mavericks <20 pts. in 1st qtr	1-2	vs. HOU 4/7/24
Opp <20 pts. in 1st qtr	4-0	@ CHA 4/9/24
Mavericks w/30+ pts in 1st qtr	31-10	@ MIA 4/10/24
Opp w/30+ pts in 1st qtr	22-15	@ OKC 4/14/24
Mavericks under 50 pts 1st half	2-8	@ OKC 4/14/24
Opp under 50 pts 1st half	10-2	@ MIA 4/10/24
Mavericks 50+ pts 1st half	48-24	@ MIA 4/10/24
Opp 50+ pts 1st half	40-30	@ OKC 4/14/24
Mavericks 60+ pts in 1st half	33-7	@ MIA 4/10/24
Opp 60+ pts in 1st half	18-20	@ OKC 4/14/24
Mavericks lead by 10+ pts	43-7	@ MIA 4/10/24
Opp leads by 10+ pts Games decided by 10+ points	13-31 31-21	@ OKC 4/14/24 @ OKC 4/14/24
Games decided by 4-9 points	14-9	@ GSW 4/2/24
Games decided by 3 or less points	5-2	vs. GSW 4/5/24
Both teams score 100+ pts	41-25	@ CHA 4/9/24
Both teams under 100 pts	0-0	
Mavericks score under 100 pts	0-7	@ OKC 4/14/24
Opp scores under 100 pts	9-0	@ MIA 4/10/24
Mavericks score 100+ pts	50-25	@ MIA 4/10/24
Opp scores 100+ pts	41-32	@ OKC 4/14/24
Mavericks score 110+ pts	44-19	@ MIA 4/10/24
Opp scores 110+ pts	24-28	@ OKC 4/14/24
Mavericks tied or lead after the 3rd qtr	41-2	@ MIA 4/10/24
Mavericks tied or lead at halftime	35-6	@ MIA 4/10/24
Mavericks tied or lead after 1st qtr Mavericks trailing after the 3rd qtr	31-10 9-30	@ MIA 4/10/24 @ OKC 4/14/24
Mavericks trailing at halftime	15-26	@ OKC 4/14/24
Mavericks trailing after 1st qtr	19-22	@ OKC 4/14/24
1st game Back-to-Back	8-6	@ CHA 4/9/24
2nd game Back-to-Back	9-5	@ MIA 4/10/24
1st game after a win	30-20	vs. DET 4/12/24
1st game after a loss	19-12	@ OKC 4/14/24
On Monday	10-3	@ UTA 3/25/24
On Tuesday	6-5	@ CHA 4/9/24
On Wednesday	10-6	@ MIA 4/10/24
On Thursday	6-3	vs. ATL 4/4/24
On Friday	7-5	vs. DET 4/12/24
On Saturday	5-6	@ DET 3/9/24
On Sunday	6-4 7-8	@ OKC 4/14/24
January February	8-3	@ MIN 1/31/24 @ TOR 2/28/24
March	11-4	@ HOU 3/31/24
April	5-3	@ OKC 4/14/24
October	3-0	@ MEM 10/30/23
November	8-6	vs. HOU 11/28/23
December	8-8	@ GSW 12/30/23

TEAM TREND	W/L	LAST GAME
Mavericks shoot 50.0% or better	28-2	@ CHA 4/9/24
Opp shoots 50.0% or better	7-20	@ OKC 4/14/24
Mavericks shoot 45.0% or better	46-15	@ MIA 4/10/24
Mavericks shoot 44.0% or below	3-12	@ OKC 4/14/24
Mavericks shoot 40.0% or below	1-5	@ OKC 4/14/24
Opp shoots 45.0% or better	26-29	@ OKC 4/14/24
Opp shoots 40.0% or below	7-0	vs. ATL 4/4/24
Mavericks w/10+ 3-pointers made	47-24	@ MIA 4/10/24
Opp w/10+ 3-pointers made	39-30	@ OKC 4/14/24
Mavericks w/15+ 3-pointers made	35-10	@ MIA 4/10/24
Opp w/15+ 3-pointers made	13-11	vs. HOU 4/7/24
Mavericks 3FG% 40.0% or better	22-7	@ HOU 3/31/24
Opp 3FG% 40.0% or better	12-17	@ OKC 4/14/24
Mavericks FT% 80.0 or better	18-12	@ OKC 4/14/24
Opp FT% 80.0 or better	20-14	@ OKC 4/14/24
Mavericks FT% below 70.0	13-9	@ CHA 4/9/24
Opp FT% below 70.0	15-5	vs. GSW 4/5/24
Mavericks FTM >= Opp FTA	17-6	vs. DET 4/12/24
Opp FTM >= Mavericks FTA	8-8	@ MIA 4/10/24
Mavericks FG% >= Opp FG%	35-1	@ MIA 4/10/24
Opp FG% >= Mavericks FG%	10-28	@ OKC 4/14/24
Mavericks w/30+ FTA	11-2	vs. HOU 4/7/24
Opp w/30+ FTA	5-7	vs. HOU 4/7/24
Mavericks w/20+ asts	50-26	vs. DET 4/12/24
		@ OKC 4/14/24
Opp w/20+ asts	46-32	
Mavericks w/25+ asts	36-13	@ MIA 4/10/24
Opp w/25+ asts	30-28	@ OKC 4/14/24
Mavericks w/30+ asts	16-1	@ CHA 4/9/24
Opp w/30+ asts	14-15	@ OKC 4/14/24
Mavericks asts >= Opp asts	26-3	@ MIA 4/10/24
Opp asts >= Mavericks asts	18-28	@ OKC 4/14/24
Mavericks w/12 or fewer TOs	31-15	@ MIA 4/10/24
Opp w/12 or fewer TOs	23-19	vs. DET 4/12/24
Mavericks w/20+ TOs	0-3	vs. DET 4/12/24
Opp w/20+ TOs	3-1	vs. ATL 4/4/24
Mavericks TO >= Opp TO	17-16	vs. DET 4/12/24
Opp TO >= Mavericks TO	28-14	@ MIA 4/10/24
Mavericks w/50+ REB	33-11	vs. DET 4/12/24
Opp w/50+ REB	37-26	@ OKC 4/14/24
Mavericks REB >= Opp REB	22-8	vs. DET 4/12/24
Opp REB >= Mavericks REB	27-23	@ OKC 4/14/24
Mavericks w/10+ more REB than Opp	6-1	vs. DET 4/12/24
Opp w/10+ more REB than DAL	6-13	@ OKC 4/14/24
Mavericks w/10+ stls	8-4	@ SAC 3/26/24
Opp w/10+ stls	4-9	vs. DET 4/12/24
2+ Mavericks w/double-double	9-4	vs. HOU 4/7/24
2+ Opp w/double-double	7-8	@ SAS 3/19/24
3+ Mavericks w/double-double	1-0	vs. CHA 11/5/23
3+ Opp w/double-double	0-0	10. 011/11/11/0/20
Mavericks PITP >= Opp PITP	25-9	vs. DET 4/12/24
Opp PITP >= Mavericks PITP		
	23-22	@ OKC 4/14/24
Mavericks 2CP >= Opp 2CP	21-10	vs. DET 4/12/24
Opp 2CP >= Mavericks 2CP	27-20	@ OKC 4/14/24
Mavericks FB Pts >= Opp FB Pts	27-9	@ OKC 4/14/24
Opp FB Pts >= Mavericks FB Pts	19-20	vs. DET 4/12/24

Luka Dončić w/50+ pts Luka Dončić w/40+ pts Luka Dončić w/35+ pts Luka Dončić w/25+ pts Luka Dončić w/20+ pts Luka Dončić w/20+ pts Luka Dončić w/10+ FTA Luka Dončić w/10+ FTA Luka Dončić w/10+ FTA Luka Dončić w/10+ FEB Luka Dončić w/10+ REB Luka Dončić w/10+ REB Luka Dončić w/10+ asts Luka Dončić w/10+ asts Luka Dončić w/3+ 3FGM Luka Dončić w/3+ 3FGM Luka Dončić w/40+ pts Luka Dončić w/40+ pts Ryrie Irving w/40+ pts Ryrie Irving w/20+ pts Ryrie Irving w/10+ pts Ryrie Irving w/3+ stls L1-2 Ryrie Irving Ryrie	PLAYER TREND	W/L	LAST GAME
Luka Dončić w/35+ pts Luka Dončić w/30+ pts Luka Dončić w/20+ pts Luka Dončić w/20+ pts Luka Dončić w/20+ pts Luka Dončić w/10+ FTA Luka Dončić w/10+ FTA Luka Dončić w/10+ FTA Luka Dončić w/10+ REB Luka Dončić w/10+ asts Luka Dončić w/3+ 3FGM Luka Dončić w/3+ 3FGM Luka Dončić w/3+ stls Luka Dončić w/4b+ pts Luka Dončić w/4b+ pts Kyrie Irving w/30+ pts Luka Dončić w/4b+ pts Kyrie Irving w/10+ pts Kyrie Irving w/10+ pts Kyrie Irving w/10+ pts Luka Dončić w/4b+ pts Kyrie Irving w/10+ pts Luka Dončić w/4b+ pts Kyrie Irving w/20+ pts Luka Dončić w/4b+ pts Kyrie Irving w/20+ pts Luka Dončić w/4b+ pts Luka Dončić w/4b+ pts Kyrie Irving w/20+ pts Luka Dončić w/4b+ pts Luka Dončić w/4b/Luka Luka Dončić w	Luka Dončić w/50+ pts	2-0	@ ATL 1/26/24
Luka Dončić w/30+ pts	Luka Dončić w/40+ pts	11-2	@ HOU 3/31/24
Luka Dončić w/25+ pts 41-22 @ MIA 4/10/24 Luka Dončić w/20+ pts 43-22 @ MIA 4/10/24 Luka Dončić w/10+ FTA 16-12 @ SAC 3/29/24 Luka Dončić w/10+ REB 1-2 @ BKN 2/6/24 Luka Dončić w/10+ REB 22-11 @ CHA 4/9/24 Luka Dončić w/10+ asts 6-2 @ SAS 3/19/24 Luka Dončić w/10+ asts 24-13 @ CHA 4/9/24 Luka Dončić w/3+ 3FGM 38-16 @ MIA 4/10/24 Luka Dončić w/3+ stls 5-4 vs. UTA 3/21/24 Luka Dončić w/double-double 33-16 @ CHA 4/9/24 Luka Dončić w/double-double 13-8 @ CHA 4/9/24 Kyrie Irving w/30+ pts 3-0 vs. HOU 4/7/24 Kyrie Irving w/30+ pts 32-14 @ MIA 4/10/24 Kyrie Irving w/20+ pts 32-14 @ MIA 4/10/24 Kyrie Irving w/10+ pts 39-19 @ MIA 4/10/24 Kyrie Irving w/10+ asts 4-1 @ OKC 3/14/24 Kyrie Irving w/3+ 3FGM 22-12 @ MIA 4/10/24 Kyrie Irving w/3+ stls 4-3 @ GSW 4/2/24 Kyrie Irving w/3+ stls 4-3 @ GSW 4/2/24 Kyrie Irving w/3+ stls 4-3 @ GSW 4/2/24 Kyrie Irving w/3+ stls 4-3 @ GSW 3/13/24 Josh Green w/10+ pts 39-19 @ MIA 2/10/24 Kyrie Irving w/3+ stls 4-3 @ GSW 3/13/24 Josh Green w/15+ pts 6-2 @ NYK 2/82/2 Josh Green w/15+ pts 6-2 @ NYK 2/82/2 Josh Green w/3+ stls 1-2 @ CLE 2/27/24 Tim Hardaway Jr. w/40+ pts 1-0 vs. NOP 1/15/24 Tim Hardaway Jr. w/30+ pts 5-1 vs. ORL 1/29/24 Tim Hardaway Jr. w/30+ pts 12-5 @ SAC 3/26/24 Tim Hardaway Jr. w/10+ pts 12-5 @ SAC 3/26/24 Tim Hardaway Jr. w/10+ pts 12-5 @ SAC 3/26/24 Tim Hardaway Jr. w/10+ pts 12-5 @ CHA 4/9/24 Tim Hardaway Jr. w/10+ pts 12-5 @ CHA 4/9/24 Tim Hardaway Jr. w/10+ pts 12-5 @ CHA 4/9/24 Tim Hardaway Jr. w/10+ pts 12-5 @ CHA 4/9/24 Tim Hardaway Jr. w/10+ pts 12-5 @ CHA 4/9/24 Tim Hardaway Jr. w/10+ pts 12-5 @ CHA 4/9/24 Tim Hardaway Jr. w/10+ pts 12-5 @ CHA 4/9/24 Tim Hardaway Jr. w/10+ pts 12-5 @ CHA 4/9/24 Tim Hardaway Jr. w/10+ pts 12-5 @ CHA 4/9/24 Tim Hardaway Jr. w/10+ pts 12-5 @ CHA 4/9/24 Tim Hardaway Jr. w/3+ stls 1-1 @ UTA 3/25/24	Luka Dončić w/35+ pts	22-10	@ CHA 4/9/24
Luka Dončić w/20+ pts	Luka Dončić w/30+ pts	31-19	@ CHA 4/9/24
Luka Dončić w/10+ FTA Luka Dončić w/15+ REB Luka Dončić w/15+ REB Luka Dončić w/15+ REB Luka Dončić w/10+ REB Luka Dončić w/15+ asts 6-2 @ SAS 3/19/24 Luka Dončić w/10+ asts Luka Dončić w/10+ asts Luka Dončić w/10+ asts Luka Dončić w/3+ 3FGM S-16 @ MIA 4/10/24 Luka Dončić w/3+ stls Luka Dončić w/10+ pts Luka Dončić w/10+ pts Luka Dončić w/10+ pts S-0 vs. HOU 4/7/24 Kyrie Irving w/30+ pts Kyrie Irving w/30+ pts Kyrie Irving w/25+ pts Luka Dončić w/10+ pts S-10 vs. HOU 4/7/24 Kyrie Irving w/10+ pts S-14 @ MIA 4/10/24 Kyrie Irving w/10+ pts S-14 @ MIA 4/10/24 Kyrie Irving w/10+ stls Luka Dončić w/10+ pts S-14 @ MIA 4/10/24 Kyrie Irving w/3+ stls L-16 @ OKC 3/14/24 Josh Green w/10+ pts Luka Dončić w/10+ pts Luka Dončić w/10+ pts Luka Dončić w/10- p	Luka Dončić w/25+ pts	41-22	@ MIA 4/10/24
Luka Dončić w/15+ REB Luka Dončić w/10+ REB Luka Dončić w/10+ REB Luka Dončić w/10+ REB Luka Dončić w/10+ asts Luka Dončić w/10+ asts Luka Dončić w/10+ asts Luka Dončić w/3+ 3FGM 38-16 Q MIA 4/9/24 Luka Dončić w/3+ stls Luka Dončić w/40ouble-double Luka Dončić w/triple-double Ryrie Irving w/30+ pts S-5 vs. HOU 4/7/24 Kyrie Irving w/20+ pts S-2-9 Q MIA 4/10/24 Kyrie Irving w/10+ pts S-14 Q MIA 4/10/24 Kyrie Irving w/10+ pts S-19 Q MIA 4/10/24 Kyrie Irving w/10+ asts A-1 Q OKC 3/14/24 Kyrie Irving w/3+ 3FGM L-1 Q OKC 3/14/24 Josh Green w/20+ pts Josh Green w/15+ pts A-2 Q NYK 2/8/24 Josh Green w/3+ 3FGM A-3 Q SSW 3/13/24 Josh Green w/3+ stls L-2 Q CLE 2/27/24 Tim Hardaway Jr. w/40+ pts Losh Green w/3+ stls L-2 Q CLE 2/27/24 Tim Hardaway Jr. w/30+ pts Losh CRL 1/29/24 Tim Hardaway Jr. w/10+ pts Losh CRL 1/29/24 Tim Hardaway Jr. w/3+ 3FGM Losh CRL 1/29/24 Tim Hardaway Jr. w/3+ 3FGM Losh CRL 1/29/24 Tim Hardaw	Luka Dončić w/20+ pts	43-22	@ MIA 4/10/24
Luka Dončić w/10+ REB Luka Dončić w/15+ asts 6-2 @ SAS 3/19/24 Luka Dončić w/15+ asts 6-2 @ SAS 3/19/24 Luka Dončić w/10+ asts Luka Dončić w/3+ 3FGM 38-16 @ MIA 4/10/24 Luka Dončić w/3+ stls 5-4 vs. UTA 3/21/24 Luka Dončić w/3+ stls 5-4 vs. UTA 3/21/24 Luka Dončić w/4couble-double Luka Dončić w/triple-double 13-8 @ CHA 4/9/24 Lyrie Irving w/40+ pts 30-0 vs. HOU 4/7/24 Kyrie Irving w/30+ pts Ryrie Irving w/30+ pts S3-14 @ MIA 4/10/24 Kyrie Irving w/10+ pts S3-14 @ MIA 4/10/24 Kyrie Irving w/10+ pts S3-19 @ MIA 4/10/24 Kyrie Irving w/10+ pts S3-19 @ MIA 4/10/24 Kyrie Irving w/10+ asts Ryrie Irving w/10+ asts Ryrie Irving w/3+ 3FGM S2-12 @ MIA 4/10/24 Kyrie Irving w/3+ stls S4-3 @ GSW 4/2/24 Kyrie Irving w/3+ stls S4-3 @ GSW 4/2/24 Kyrie Irving w/10+ pts S3-19 @ MIA 4/10/24 Kyrie Irving w/3+ stls S4-3 @ GSW 4/2/24 Kyrie Irving w/3+ stls S4-3 @ GSW 4/2/24 Kyrie Irving w/3+ stls S4-3 @ GSW 4/2/24 Tim Hardaway Jr. w/40+ pts Tim Hardaway Jr. w/40+ pts Tim Hardaway Jr. w/35+ pts Tim Hardaway Jr. w/35+ pts Tim Hardaway Jr. w/30+ pts Tim Hardaway Jr. w/25+ pts Tim Hardaway Jr. w/10+ pts Tim Hardaway Jr. w/10+ pts Tim Hardaway Jr. w/25+ pts Tim Hardaway Jr. w/10+ pts Tim Har	Luka Dončić w/10+ FTA	16-12	@ SAC 3/29/24
Luka Dončić w/15+ asts Luka Dončić w/10+ asts Luka Dončić w/10+ asts Luka Dončić w/3+ 3FGM 38-16 @ MIA 4/10/24 Luka Dončić w/3+ stls 5-4 vs. UTA 3/21/24 Luka Dončić w/3+ stls 5-4 vs. UTA 3/21/24 Luka Dončić w/double-double Luka Dončić w/triple-double 13-8 @ CHA 4/9/24 Luka Dončić w/triple-double 13-8 @ CHA 4/9/24 Kyrie Irving w/30+ pts 3-0 vs. HOU 4/7/24 Kyrie Irving w/30+ pts 3-10 ws. HOU 4/7/24 Kyrie Irving w/30+ pts 32-14 @ MIA 4/10/24 Kyrie Irving w/25+ pts 32-14 @ MIA 4/10/24 Kyrie Irving w/10+ pts 33-19 @ MIA 4/10/24 Kyrie Irving w/10+ FTA 2-1 vs. HOU 4/7/24 Kyrie Irving w/3+ 3FGM 22-12 @ MIA 4/10/24 Kyrie Irving w/3+ stls 4-3 @ GSW 4/2/24 Kyrie Irving w/3+ stls 4-3 @ GSW 4/2/24 Kyrie Irving w/10+ pts Josh Green w/10+ pts Josh Green w/10+ pts Josh Green w/10+ pts Josh Green w/3+ 3FGM 7-3 vs. PHX 2//22/24 Josh Green w/3+ stls 1-2 @ CLE 2/27/24 Tim Hardaway Jr. w/40+ pts Tim Hardaway Jr. w/35+ pts 5-1 vs. ORL 1/29/24 Tim Hardaway Jr. w/30+ pts Tim Hardaway Jr. w/25+ pts 6-1 vs. ORL 1/29/24 Tim Hardaway Jr. w/25+ pts 6-1 vs. ORL 1/29/24 Tim Hardaway Jr. w/10+ pts 12-5 @ SAC 3/26/24 Tim Hardaway Jr. w/10+ pts 13-6 @ CHA 4/9/24 Tim Hardaway Jr. w/10+ pts 14-7 @ CHA 4/9/24 Tim Hardaway Jr. w/10+ pts 14-8 vs. ORL 1/29/24 Tim Hardaway Jr. w/10+ pts 12-5 @ SAC 3/26/24 Tim Hardaway Jr. w/10+ pts 12-5 @ SAC 3/26/24 Tim Hardaway Jr. w/10+ pts 13-6 @ CHA 4/9/24 Tim Hardaway Jr. w/10+ pts 13-6 @ CHA 4/9/24 Tim Hardaway Jr. w/3+ stls 1-1 @ UTA 3/25/24	Luka Dončić w/15+ REB	1-2	@ BKN 2/6/24
Luka Dončić w/10+ asts Luka Dončić w/3+ 3FGM Luka Dončić w/3+ 3FGM Luka Dončić w/3+ stls Luka Dončić w/3+ stls Luka Dončić w/double-double Luka Dončić w/triple-double 13-8 @ CHA 4/9/24 Kyrie Irving w/30+ pts 3-0 vs. HOU 4/7/24 Kyrie Irving w/25+ pts 22-9 @ MIA 4/10/24 Kyrie Irving w/10+ pts 32-14 @ MIA 4/10/24 Kyrie Irving w/10+ pts 39-19 @ MIA 4/10/24 Kyrie Irving w/10+ asts 4-1 @ OKC 3/14/24 Kyrie Irving w/3+ 3FGM 22-12 @ MIA 4/10/24 Kyrie Irving w/3+ stls 4-3 @ GSW 4/2/24 Kyrie Irving w/double-double 4-1 @ OKC 3/14/24 Josh Green w/3+ 3FGM Josh Green w/3+ 3FGM Josh Green w/3+ Stls Josh Green w/3+ stls 1-2 @ CLE 2/27/24 Josh Green w/3+ stls 1-2 @ CLE 2/27/24 Tim Hardaway Jr. w/40+ pts Tim Hardaway Jr. w/30+ pts	Luka Dončić w/10+ REB	22-11	@ CHA 4/9/24
Luka Dončić w/10+ asts 24-13 @ CHA 4/9/24 Luka Dončić w/3+ 3FGM 38-16 @ MIA 4/10/24 Luka Dončić w/3+ stls 5-4 vs. UTA 3/21/24 Luka Dončić w/double-double 13-8 @ CHA 4/9/24 Luka Dončić w/triple-double 13-8 @ CHA 4/9/24 Kyrie Irving w/30+ pts 3-0 vs. HOU 4/7/24 Kyrie Irving w/30+ pts 8-5 vs. HOU 4/7/24 Kyrie Irving w/30+ pts 22-9 @ MIA 4/10/24 Kyrie Irving w/20+ pts 32-14 @ MIA 4/10/24 Kyrie Irving w/10+ pts 39-19 @ MIA 4/10/24 Kyrie Irving w/10+ pts 39-19 @ MIA 4/10/24 Kyrie Irving w/3+ 3FGM 22-12 @ MIA 4/10/24 Kyrie Irving w/3+ stls 4-1 @ OKC 3/14/24 Kyrie Irving w/3+ stls 4-3 @ GSW 4/2/24 Kyrie Irving w/3+ stls 4-3 @ GSW 4/2/24 Kyrie Irving w/3+ stls 4-3 @ OKC 3/14/24 Josh Green w/20+ pts 2-1 @ PHI 2/5/24 Josh Green w/15+ pts 6-2 @ NYK 2/8/24 Josh Gree	Luka Dončić w/15+ asts	6-2	@ SAS 3/19/24
Luka Dončić w/3+ 3FGM Luka Dončić w/3+ stls Luka Dončić w/3+ stls Luka Dončić w/double-double Luka Dončić w/triple-double Luka Dončić w/triple-double Luka Dončić w/triple-double Luka Dončić w/triple-double Sova HOU 4/7/24 Kyrie Irving w/30+ pts Sova HOU 4/7/24 Kyrie Irving w/25+ pts Loving w/20+ pts Sova HOU 4/7/24 Kyrie Irving w/10+ pts Sova HOU 4/7/24 Kyrie Irving w/3+ SFGM 22-12 MIA 4/10/24 Kyrie Irving w/3+ stls 4-3 Gosw 4/2/24 Kyrie Irving w/double-double 4-1 OKC 3/14/24 Josh Green w/3+ stls Josh Green w/3+ SFGM 7-3 VS. PHX 2/22/24 Josh Green w/3+ SFGM 7-3 VS. PHX 2/22/24 Josh Green w/3+ STGM 7-3 VS. PHX 2/22/24 Josh Green w/3+ STGM 7-3 VS. PHX 2/22/24 Im Hardaway Jr. w/40+ pts 1-2 Cole 2/27/24 Tim Hardaway Jr. w/35+ pts 1-2 Tim Hardaway Jr. w/35+ pts Cole 2/27/24 Tim Hardaway Jr. w/30+ pts Sova Cole 1/29/24 Tim Hardaway Jr. w/20+ pts 12-5 Sox Cole 1/29/24 Tim Hardaway Jr. w/10+ pts Soca Cole 4/9/24 Tim Hardaway Jr. w/10+ FTA Cole CHA 4/9/24 Tim Hardaway Jr. w/3+ stls 1-1 Quanta 1/29/24 Tim Hardaway Jr. w/3+ stls 1-1 Luka 1/29/	Luka Dončić w/10+ asts	24-13	•
Luka Dončić w/double-double Luka Dončić w/triple-double 13-8 @ CHA 4/9/24 Kyrie Irving w/40+ pts 3-0 vs. HOU 4/7/24 Kyrie Irving w/30+ pts 8-5 vs. HOU 4/7/24 Kyrie Irving w/25+ pts 22-9 @ MIA 4/10/24 Kyrie Irving w/20+ pts 32-14 @ MIA 4/10/24 Kyrie Irving w/10+ pts 39-19 @ MIA 4/10/24 Kyrie Irving w/10+ FTA 2-1 vs. HOU 4/7/24 Kyrie Irving w/10+ asts 4-1 @ OKC 3/14/24 Kyrie Irving w/3+ 3FGM 22-12 @ MIA 4/10/24 Kyrie Irving w/3+ stls 4-3 @ GSW 4/2/24 Kyrie Irving w/double-double Josh Green w/20+ pts Josh Green w/10+ pts Josh Green w/3+ 3FGM 7-3 vs. PHX 2/22/24 Josh Green w/3+ Stls 1-2 @ CLE 2/27/24 Tim Hardaway Jr. w/40+ pts Tim Hardaway Jr. w/35+ pts Tim Hardaway Jr. w/30+ pts Tim Hardawa	Luka Dončić w/3+ 3FGM	38-16	•
Luka Dončić w/triple-double 13-8 @ CHA 4/9/24 Kyrie Irving w/40+ pts 3-0 vs. HOU 4/7/24 Kyrie Irving w/30+ pts 8-5 vs. HOU 4/7/24 Kyrie Irving w/25+ pts 22-9 @ MIA 4/10/24 Kyrie Irving w/10+ pts 32-14 @ MIA 4/10/24 Kyrie Irving w/10+ pts 39-19 @ MIA 4/10/24 Kyrie Irving w/10+ pts 39-19 @ MIA 4/10/24 Kyrie Irving w/10+ asts 4-1 @ OKC 3/14/24 Kyrie Irving w/3+ 3FGM 22-12 @ MIA 4/10/24 Kyrie Irving w/3+ stls 4-3 @ GSW 4/2/24 Kyrie Irving w/double-double 4-1 @ OKC 3/14/24 Kyrie Irving w/double-double 4-1 @ OKC 3/14/24 Josh Green w/20+ pts 2-1 @ PHI 2/5/24 Josh Green w/10+ pts 14-8 vs. GSW 3/13/24 Josh Green w/3+ 3FGM 7-3 vs. PHX 2/22/24 Josh Green w/3+ stls 1-2 @ CLE 2/27/24 Tim Hardaway Jr. w/35+ pts 1-0 vs. ORL 1/29/24 Tim Hardaway Jr. w/35+ pts 2-0 vs. ORL 1/29/24	Luka Dončić w/3+ stls	5-4	vs. UTA 3/21/24
Luka Dončić w/triple-double 13-8 @ CHA 4/9/24 Kyrie Irving w/40+ pts 3-0 vs. HOU 4/7/24 Kyrie Irving w/30+ pts 8-5 vs. HOU 4/7/24 Kyrie Irving w/25+ pts 22-9 @ MIA 4/10/24 Kyrie Irving w/10+ pts 32-14 @ MIA 4/10/24 Kyrie Irving w/10+ pts 39-19 @ MIA 4/10/24 Kyrie Irving w/10+ pts 39-19 @ MIA 4/10/24 Kyrie Irving w/10+ asts 4-1 @ OKC 3/14/24 Kyrie Irving w/3+ 3FGM 22-12 @ MIA 4/10/24 Kyrie Irving w/3+ stls 4-3 @ GSW 4/2/24 Kyrie Irving w/double-double 4-1 @ OKC 3/14/24 Kyrie Irving w/double-double 4-1 @ OKC 3/14/24 Josh Green w/20+ pts 2-1 @ PHI 2/5/24 Josh Green w/10+ pts 14-8 vs. GSW 3/13/24 Josh Green w/3+ 3FGM 7-3 vs. PHX 2/22/24 Josh Green w/3+ stls 1-2 @ CLE 2/27/24 Tim Hardaway Jr. w/35+ pts 1-0 vs. ORL 1/29/24 Tim Hardaway Jr. w/35+ pts 2-0 vs. ORL 1/29/24	Luka Dončić w/double-double	33-16	@ CHA 4/9/24
Kyrie Irving w/40+ pts 3-0 vs. HOU 4/7/24 Kyrie Irving w/30+ pts 8-5 vs. HOU 4/7/24 Kyrie Irving w/25+ pts 22-9 @ MIA 4/10/24 Kyrie Irving w/10+ pts 32-14 @ MIA 4/10/24 Kyrie Irving w/10+ pts 39-19 @ MIA 4/10/24 Kyrie Irving w/10+ pts 39-19 @ MIA 4/10/24 Kyrie Irving w/10+ pts 39-19 @ MIA 4/10/24 Kyrie Irving w/10+ pts 2-1 vs. HOU 4/7/24 Kyrie Irving w/10+ asts 4-1 @ OKC 3/14/24 Kyrie Irving w/3+ stls 4-3 @ GSW 4/2/24 Kyrie Irving w/double-double 4-1 @ OKC 3/14/24 Kyrie Irving w/double-double 4-1 @ OKC 3/14/24 Josh Green w/20+ pts 2-1 @ PHI 2/5/24 Josh Green w/10+ pts 14-8 vs. GSW 3/13/24 Josh Green w/3+ 3FGM 7-3 vs. PHX 2/22/24 Josh Green w/3+ 3FGM 7-3 vs. PHX 2/22/24 Josh Green w/3+ stls 1-2 @ CLE 2/27/24 Tim Hardaway Jr. w/35+ pts 2-0 vs. ORL 1/29/24 <td< td=""><td></td><td>13-8</td><td>•</td></td<>		13-8	•
Kyrie Irving w/30+ pts 8-5 vs. HOU 4/7/24 Kyrie Irving w/25+ pts 22-9 @ MIA 4/10/24 Kyrie Irving w/20+ pts 32-14 @ MIA 4/10/24 Kyrie Irving w/10+ pts 39-19 @ MIA 4/10/24 Kyrie Irving w/10+ FTA 2-1 vs. HOU 4/7/24 Kyrie Irving w/10+ asts 4-1 @ OKC 3/14/24 Kyrie Irving w/3+ 3FGM 22-12 @ MIA 4/10/24 Kyrie Irving w/double-double 4-1 @ OKC 3/14/24 Josh Green w/20+ pts 2-1 @ PHI 2/5/24 Josh Green w/10+ pts 14-8 vs. GSW 3/14/24 Josh Green w/10+ pts 14-8 vs. GSW 3/14/24 Josh Green w/10+ pts 14-8 vs. GSW 3/14/24 Josh Green w/10+ pts 14-8 vs. GSW 3/12/24 Josh Green w/3+ 3FGM 7-3 vs. PHX 2/22/24 Josh Green w/3+ stls 1-2 @ CLE 2/27/24 Tim Hardaway Jr. w/40+ pts 1-0 vs. NOP 1/15/24 Tim Hardaway Jr. w/35+ pts 2-0 vs. ORL 1/29/24 Tim Hardaway Jr. w/20+ pts 5-1 vs. ORL 1/29/24			
Kyrie Irving w/25+ pts 22-9 @ MIA 4/10/24 Kyrie Irving w/20+ pts 32-14 @ MIA 4/10/24 Kyrie Irving w/10+ pts 39-19 @ MIA 4/10/24 Kyrie Irving w/10+ FTA 2-1 vs. HOU 4/7/24 Kyrie Irving w/10+ asts 4-1 @ OKC 3/14/24 Kyrie Irving w/3+ 3FGM 22-12 @ MIA 4/10/24 Kyrie Irving w/3+ stls 4-3 @ GSW 4/2/24 Kyrie Irving w/double-double 4-1 @ OKC 3/14/24 Josh Green w/20+ pts 2-1 @ PHI 2/5/24 Josh Green w/15+ pts 6-2 @ NYK 2/8/24 Josh Green w/10+ pts 14-8 vs. GSW 3/13/24 Josh Green w/3+ 3FGM 7-3 vs. PHX 2/22/24 Josh Green w/3+ stls 1-2 @ CLE 2/27/24 Josh Green w/3+ stls 1-2 @ CLE 2/27/24 Tim Hardaway Jr. w/40+ pts 1-0 vs. NOP 1/15/24 Tim Hardaway Jr. w/35+ pts 2-0 vs. ORL 1/29/24 Tim Hardaway Jr. w/25+ pts 6-1 vs. ORL 1/29/24 Tim Hardaway Jr. w/20+ pts 12-5 @ SAC 3/26/24 <			
Kyrie Irving w/20+ pts 32-14 @ MIA 4/10/24 Kyrie Irving w/10+ pts 39-19 @ MIA 4/10/24 Kyrie Irving w/10+ FTA 2-1 vs. HOU 4/7/24 Kyrie Irving w/10+ asts 4-1 @ OKC 3/14/24 Kyrie Irving w/3+ 3FGM 22-12 @ MIA 4/10/24 Kyrie Irving w/3+ stls 4-3 @ GSW 4/2/24 Kyrie Irving w/double-double 4-1 @ OKC 3/14/24 Josh Green w/20+ pts 2-1 @ PHI 2/5/24 Josh Green w/15+ pts 6-2 @ NYK 2/8/24 Josh Green w/10+ pts 14-8 vs. GSW 3/13/24 Josh Green w/3+ stls 1-2 @ CLE 2/27/24 Josh Green w/3+ stls 1-2 @ CLE 2/27/24 Tim Hardaway Jr. w/40+ pts 1-0 vs. NOP 1/15/24 Tim Hardaway Jr. w/35+ pts 2-0 vs. ORL 1/29/24 Tim Hardaway Jr. w/30+ pts 5-1 vs. ORL 1/29/24 Tim Hardaway Jr. w/20+ pts 12-5 @ SAC 3/26/24 Tim Hardaway Jr. w/10+ pts 35-20 @ CHA 4/9/24 Tim Hardaway Jr. w/10+ FTA 2-0 vs. ORL 1/29/24 Tim Hardaway Jr. w/3+ stls 1-1 @ UTA 3/25/24 <td>, ,</td> <td></td> <td></td>	, ,		
Kyrie Irving w/10+ pts 39-19 @ MIA 4/10/24 Kyrie Irving w/10+ FTA 2-1 vs. HOU 4/7/24 Kyrie Irving w/10+ asts 4-1 @ OKC 3/14/24 Kyrie Irving w/3+ 3FGM 22-12 @ MIA 4/10/24 Kyrie Irving w/3+ stls 4-3 @ GSW 4/2/24 Kyrie Irving w/double-double 4-1 @ OKC 3/14/24 Josh Green w/20+ pts 2-1 @ PHI 2/5/24 Josh Green w/15+ pts 6-2 @ NYK 2/8/24 Josh Green w/10+ pts 14-8 vs. GSW 3/13/24 Josh Green w/3+ 3FGM 7-3 vs. PHX 2/22/24 Josh Green w/3+ stls 1-2 @ CLE 2/27/24 Tim Hardaway Jr. w/40+ pts 1-0 vs. NOP 1/15/24 Tim Hardaway Jr. w/35+ pts 2-0 vs. ORL 1/29/24 Tim Hardaway Jr. w/30+ pts 5-1 vs. ORL 1/29/24 Tim Hardaway Jr. w/25+ pts 6-1 vs. ORL 1/29/24 Tim Hardaway Jr. w/20+ pts 12-5 @ SAC 3/26/24 Tim Hardaway Jr. w/10+ pts 35-20 @ CHA 4/9/24 Tim Hardaway Jr. w/10+ FTA 2-0 vs. ORL 1/29/24	, ,		•
Kyrie Irving w/10+ FTA 2-1 vs. HOU 4/7/24 Kyrie Irving w/10+ asts 4-1 @ OKC 3/14/24 Kyrie Irving w/3+ 3FGM 22-12 @ MIA 4/10/24 Kyrie Irving w/3+ stls 4-3 @ GSW 4/2/24 Kyrie Irving w/double-double 4-1 @ OKC 3/14/24 Josh Green w/20+ pts 2-1 @ PHI 2/5/24 Josh Green w/15+ pts 6-2 @ NYK 2/8/24 Josh Green w/10+ pts 14-8 vs. GSW 3/13/24 Josh Green w/3+ 3FGM 7-3 vs. PHX 2/22/24 Josh Green w/3+ stls 1-2 @ CLE 2/27/24 Tim Hardaway Jr. w/40+ pts 1-0 vs. NOP 1/15/24 Tim Hardaway Jr. w/35+ pts 2-0 vs. ORL 1/29/24 Tim Hardaway Jr. w/30+ pts 5-1 vs. ORL 1/29/24 Tim Hardaway Jr. w/25+ pts 6-1 vs. ORL 1/29/24 Tim Hardaway Jr. w/15+ pts 12-5 @ SAC 3/26/24 Tim Hardaway Jr. w/10+ pts 35-20 @ CHA 4/9/24 Tim Hardaway Jr. w/10+ FTA 2-0 vs. ORL 1/29/24 Tim Hardaway Jr. w/3+ stls 1-1 @ UTA 3/25/24	, ,		•
Kyrie Irving w/10+ asts 4-1 @ OKC 3/14/24 Kyrie Irving w/3+ 3FGM 22-12 @ MIA 4/10/24 Kyrie Irving w/3+ stls 4-3 @ GSW 4/2/24 Kyrie Irving w/double-double 4-1 @ OKC 3/14/24 Josh Green w/20+ pts 2-1 @ PHI 2/5/24 Josh Green w/15+ pts 6-2 @ NYK 2/8/24 Josh Green w/10+ pts 14-8 vs. GSW 3/13/24 Josh Green w/3+ 3FGM 7-3 vs. PHX 2/22/24 Josh Green w/3+ stls 1-2 @ CLE 2/27/24 Tim Hardaway Jr. w/40+ pts 1-0 vs. NOP 1/15/24 Tim Hardaway Jr. w/35+ pts 2-0 vs. ORL 1/29/24 Tim Hardaway Jr. w/30+ pts 5-1 vs. ORL 1/29/24 Tim Hardaway Jr. w/25+ pts 6-1 vs. ORL 1/29/24 Tim Hardaway Jr. w/15+ pts 12-5 @ SAC 3/26/24 Tim Hardaway Jr. w/10+ pts 35-20 @ CHA 4/9/24 Tim Hardaway Jr. w/10+ FTA 2-0 vs. ORL 1/29/24 Tim Hardaway Jr. w/3+ stls 1-1 @ UTA 3/25/24			0
Kyrie Irving w/3+ 3FGM 22-12 @ MIA 4/10/24 Kyrie Irving w/3+ stls 4-3 @ GSW 4/2/24 Kyrie Irving w/double-double 4-1 @ OKC 3/14/24 Josh Green w/20+ pts 2-1 @ PHI 2/5/24 Josh Green w/15+ pts 6-2 @ NYK 2/8/24 Josh Green w/10+ pts 14-8 vs. GSW 3/13/24 Josh Green w/3+ 3FGM 7-3 vs. PHX 2/22/24 Josh Green w/3+ stls 1-2 @ CLE 2/27/24 Tim Hardaway Jr. w/40+ pts 1-0 vs. NOP 1/15/24 Tim Hardaway Jr. w/35+ pts 2-0 vs. ORL 1/29/24 Tim Hardaway Jr. w/30+ pts 5-1 vs. ORL 1/29/24 Tim Hardaway Jr. w/25+ pts 6-1 vs. ORL 1/29/24 Tim Hardaway Jr. w/20+ pts 12-5 @ SAC 3/26/24 Tim Hardaway Jr. w/10+ pts 35-20 @ CHA 4/9/24 Tim Hardaway Jr. w/10+ FTA 2-0 vs. ORL 1/29/24 Tim Hardaway Jr. w/3+ stls 1-1 @ UTA 3/25/24			
Kyrie Irving w/3+ stls 4-3 @ GSW 4/2/24 Kyrie Irving w/double-double 4-1 @ OKC 3/14/24 Josh Green w/20+ pts 2-1 @ PHI 2/5/24 Josh Green w/15+ pts 6-2 @ NYK 2/8/24 Josh Green w/10+ pts 14-8 vs. GSW 3/13/24 Josh Green w/3+ 3FGM 7-3 vs. PHX 2/22/24 Josh Green w/3+ stls 1-2 @ CLE 2/27/24 Tim Hardaway Jr. w/40+ pts 1-0 vs. NOP 1/15/24 Tim Hardaway Jr. w/30+ pts 2-0 vs. ORL 1/29/24 Tim Hardaway Jr. w/30+ pts 5-1 vs. ORL 1/29/24 Tim Hardaway Jr. w/20+ pts 12-5 @ SAC 3/26/24 Tim Hardaway Jr. w/10+ pts 25-12 @ CHA 4/9/24 Tim Hardaway Jr. w/10+ pts 35-20 @ CHA 4/9/24 Tim Hardaway Jr. w/3+ 3FGM 28-12 @ CHA 4/9/24 Tim Hardaway Jr. w/3+ stls 1-1 @ UTA 3/25/24	, ,		•
Kyrie Irving w/double-double 4-1 @ OKC 3/14/24 Josh Green w/20+ pts 2-1 @ PHI 2/5/24 Josh Green w/15+ pts 6-2 @ NYK 2/8/24 Josh Green w/10+ pts 14-8 vs. GSW 3/13/24 Josh Green w/3+ 3FGM 7-3 vs. PHX 2/22/24 Josh Green w/3+ stls 1-2 @ CLE 2/27/24 Tim Hardaway Jr. w/40+ pts 1-0 vs. NOP 1/15/24 Tim Hardaway Jr. w/30+ pts 2-0 vs. ORL 1/29/24 Tim Hardaway Jr. w/30+ pts 5-1 vs. ORL 1/29/24 Tim Hardaway Jr. w/20+ pts 12-5 @ SAC 3/26/24 Tim Hardaway Jr. w/10+ pts 35-20 @ CHA 4/9/24 Tim Hardaway Jr. w/10+ FTA 2-0 vs. ORL 1/29/24 Tim Hardaway Jr. w/3+ 3FGM 28-12 @ CHA 4/9/24 Tim Hardaway Jr. w/3+ stls 1-1 @ UTA 3/25/24	, ,		•
Josh Green w/20+ pts 2-1 @ PHI 2/5/24 Josh Green w/15+ pts 6-2 @ NYK 2/8/24 Josh Green w/10+ pts 14-8 vs. GSW 3/13/24 Josh Green w/3+ 3FGM 7-3 vs. PHX 2/22/24 Josh Green w/3+ stls 1-2 @ CLE 2/27/24 Tim Hardaway Jr. w/40+ pts 1-0 vs. NOP 1/15/24 Tim Hardaway Jr. w/35+ pts 2-0 vs. ORL 1/29/24 Tim Hardaway Jr. w/30+ pts 5-1 vs. ORL 1/29/24 Tim Hardaway Jr. w/25+ pts 6-1 vs. ORL 1/29/24 Tim Hardaway Jr. w/20+ pts 12-5 @ SAC 3/26/24 Tim Hardaway Jr. w/15+ pts 25-12 @ CHA 4/9/24 Tim Hardaway Jr. w/10+ pts 35-20 @ CHA 4/9/24 Tim Hardaway Jr. w/10+ FTA 2-0 vs. ORL 1/29/24 Tim Hardaway Jr. w/3+ 3FGM 28-12 @ CHA 4/9/24 Tim Hardaway Jr. w/3+ stls 1-1 @ UTA 3/25/24	,		•
Josh Green w/15+ pts 6-2 @ NYK 2/8/24 Josh Green w/10+ pts 14-8 vs. GSW 3/13/24 Josh Green w/3+ 3FGM 7-3 vs. PHX 2/22/24 Josh Green w/3+ stls 1-2 @ CLE 2/27/24 Tim Hardaway Jr. w/40+ pts 1-0 vs. NOP 1/15/24 Tim Hardaway Jr. w/35+ pts 2-0 vs. ORL 1/29/24 Tim Hardaway Jr. w/30+ pts 5-1 vs. ORL 1/29/24 Tim Hardaway Jr. w/30+ pts 6-1 vs. ORL 1/29/24 Tim Hardaway Jr. w/25+ pts 6-1 vs. ORL 1/29/24 Tim Hardaway Jr. w/20+ pts 12-5 @ SAC 3/26/24 Tim Hardaway Jr. w/15+ pts 25-12 @ CHA 4/9/24 Tim Hardaway Jr. w/10+ pts 35-20 @ CHA 4/9/24 Tim Hardaway Jr. w/10+ FTA 2-0 vs. ORL 1/29/24 Tim Hardaway Jr. w/3+ 3FGM 28-12 @ CHA 4/9/24 Tim Hardaway Jr. w/3+ stls 1-1 @ UTA 3/25/24			
Josh Green w/10+ pts 14-8 vs. GSW 3/13/24 Josh Green w/3+ 3FGM 7-3 vs. PHX 2/22/24 Josh Green w/3+ stls 1-2 @ CLE 2/27/24 Tim Hardaway Jr. w/40+ pts 1-0 vs. NOP 1/15/24 Tim Hardaway Jr. w/35+ pts 2-0 vs. ORL 1/29/24 Tim Hardaway Jr. w/30+ pts 5-1 vs. ORL 1/29/24 Tim Hardaway Jr. w/25+ pts 6-1 vs. ORL 1/29/24 Tim Hardaway Jr. w/20+ pts 12-5 @ SAC 3/26/24 Tim Hardaway Jr. w/15+ pts 25-12 @ CHA 4/9/24 Tim Hardaway Jr. w/10+ pts 35-20 @ CHA 4/9/24 Tim Hardaway Jr. w/10+ FTA 2-0 vs. ORL 1/29/24 Tim Hardaway Jr. w/3+ 3FGM 28-12 @ CHA 4/9/24 Tim Hardaway Jr. w/3+ stls 1-1 @ UTA 3/25/24	·		_
Josh Green w/3+ 3FGM Josh Green w/3+ 3FGM Josh Green w/3+ stls Josh Green w/3+ general with Josh Green w/3+ general with Josh Green w/3+ stls Josh Green w/3+ general with Josh Green w/3+ general w/3+	·		•
Josh Green w/3+ stls Tim Hardaway Jr. w/40+ pts Tim Hardaway Jr. w/35+ pts Tim Hardaway Jr. w/30+ pts Tim Hardaway Jr. w/30+ pts Tim Hardaway Jr. w/30+ pts Tim Hardaway Jr. w/25+ pts Tim Hardaway Jr. w/20+ pts Tim Hardaway Jr. w/20+ pts Tim Hardaway Jr. w/10+ FTA Tim Hardaway Jr. w/10+ FTA Tim Hardaway Jr. w/3+ 3FGM Tim Hardaway Jr. w/3+ 3FGM Tim Hardaway Jr. w/3+ stls Tim Use CLE 2/27/24 Tim Hardaway Jr. w/3+ stls Tim Use CLE 2/27/24 Tim Hardaway Jr. w/3+ stls Tim Use CLE 2/27/24 Tim Hardaway Jr. w/3+ stls Tim Use CLE 2/27/24 Tim Hardaway Jr. w/3+ stls Tim Use CLE 2/27/24 Tim Hardaway Jr. w/3+ stls Tim Use CLE 2/27/24 Tim Hardaway Jr. w/3+ stls	·		
Tim Hardaway Jr. w/40+ pts Tim Hardaway Jr. w/35+ pts Tim Hardaway Jr. w/35+ pts Tim Hardaway Jr. w/30+ pts Tim Hardaway Jr. w/25+ pts Tim Hardaway Jr. w/20+ pts Tim Hardaway Jr. w/20+ pts Tim Hardaway Jr. w/10+ FTA Tim Hardaway Jr. w/3+ 3FGM Tim Hardaway Jr. w/3+ 3FGM Tim Hardaway Jr. w/3+ stls			
Tim Hardaway Jr. w/35+ pts Tim Hardaway Jr. w/30+ pts Tim Hardaway Jr. w/25+ pts Tim Hardaway Jr. w/25+ pts Tim Hardaway Jr. w/20+ pts Tim Hardaway Jr. w/20+ pts Tim Hardaway Jr. w/15+ pts Tim Hardaway Jr. w/10+ pts Tim Hardaway Jr. w/10+ pts Tim Hardaway Jr. w/10+ FTA Tim Hardaway Jr. w/3+ 3FGM Tim Hardaway Jr. w/3+ 3FGM Tim Hardaway Jr. w/3+ stls			
Tim Hardaway Jr. w/30+ pts Tim Hardaway Jr. w/25+ pts Tim Hardaway Jr. w/25+ pts Tim Hardaway Jr. w/20+ pts Tim Hardaway Jr. w/15+ pts Tim Hardaway Jr. w/15+ pts Tim Hardaway Jr. w/10+ pts Tim Hardaway Jr. w/10+ FTA Tim Hardaway Jr. w/10+ FTA Tim Hardaway Jr. w/3+ 3FGM Tim Hardaway Jr. w/3+ 3FGM Tim Hardaway Jr. w/3+ stls			
Tim Hardaway Jr. w/25+ pts 6-1 vs. ORL 1/29/24 Tim Hardaway Jr. w/20+ pts 12-5 @ SAC 3/26/24 Tim Hardaway Jr. w/15+ pts 25-12 @ CHA 4/9/24 Tim Hardaway Jr. w/10+ pts 35-20 @ CHA 4/9/24 Tim Hardaway Jr. w/10+ FTA 2-0 vs. ORL 1/29/24 Tim Hardaway Jr. w/3+ 3FGM 28-12 @ CHA 4/9/24 Tim Hardaway Jr. w/3+ stls 1-1 @ UTA 3/25/24			
Tim Hardaway Jr. w/20+ pts 12-5 @ SAC 3/26/24 Tim Hardaway Jr. w/15+ pts 25-12 @ CHA 4/9/24 Tim Hardaway Jr. w/10+ pts 35-20 @ CHA 4/9/24 Tim Hardaway Jr. w/10+ FTA 2-0 vs. ORL 1/29/24 Tim Hardaway Jr. w/3+ 3FGM 28-12 @ CHA 4/9/24 Tim Hardaway Jr. w/3+ stls 1-1 @ UTA 3/25/24	•		
Tim Hardaway Jr. w/15+ pts 25-12 @ CHA 4/9/24 Tim Hardaway Jr. w/10+ pts 35-20 @ CHA 4/9/24 Tim Hardaway Jr. w/10+ FTA 2-0 vs. ORL 1/29/24 Tim Hardaway Jr. w/3+ 3FGM 28-12 @ CHA 4/9/24 Tim Hardaway Jr. w/3+ stls 1-1 @ UTA 3/25/24			
Tim Hardaway Jr. w/10+ pts 35-20 @ CHA 4/9/24 Tim Hardaway Jr. w/10+ FTA 2-0 vs. ORL 1/29/24 Tim Hardaway Jr. w/3+ 3FGM 28-12 @ CHA 4/9/24 Tim Hardaway Jr. w/3+ stls 1-1 @ UTA 3/25/24	· ·		•
Tim Hardaway Jr. w/10+ FTA 2-0 vs. ORL 1/29/24 Tim Hardaway Jr. w/3+ 3FGM 28-12 @ CHA 4/9/24 Tim Hardaway Jr. w/3+ stls 1-1 @ UTA 3/25/24	·		•
Tim Hardaway Jr. w/3+ 3FGM 28-12 @ CHA 4/9/24 Tim Hardaway Jr. w/3+ stls 1-1 @ UTA 3/25/24	•		•
Tim Hardaway Jr. w/3+ stls 1-1 @ UTA 3/25/24	•		
	•		•
Maxi Kieder W/2U+ pts U-1 VS. MIL 2/3/24	·		
Marri 1/1ahaa/45	· ·		
Maxi Kleber w/15+ pts 0-1 vs. MIL 2/3/24	' ' ' ' ' ' ' ' ' ' ' ' ' ' ' ' ' ' '		
Maxi Kleber w/10+ pts 3-1 @ CHA 4/9/24			•
Maxi Kleber w/10+ REB 1-0 vs. OKC 2/10/24			
Maxi Kleber w/3+ 3FGM 0-1 vs. MIL 2/3/24			
Maxi Kleber w/3+ stls 1-0 vs. UTA 3/21/24			
Maxi Kleber w/double-double 1-0 vs. OKC 2/10/24			
Jaden Hardy w/25+ pts 0-1 vs. DET 4/12/24	·		
Jaden Hardy w/20+ pts 1-1 vs. DET 4/12/24			
Jaden Hardy w/15+ pts 4-5 vs. DET 4/12/24	, ,		
Jaden Hardy w/10+ pts 11-7 vs. DET 4/12/24	·		
Jaden Hardy w/3+ 3FGM 4-4 @ PHI 2/5/24			
Dwight Powell w/10+ pts 3-1 @ MIN 12/28/23			
Markieff Morris w/10+ pts 1-0 @ POR 12/16/23	Markieff Morris w/10+ pts	1-0	@ POR 12/16/23