

CLEVELAND CAVALIERS (48-34)

2023-24 END OF REGULAR SEASON NOTES | APRIL 15, 2024

LAST GAME STARTERS

PLAYER / 2023-24 REGULAR SEASON AVERAGES

#35	Isaac Ok	oro				F • 6-6 • 225	Auburn • 4th Season
	GP/GS	PPG	RPG	APG	SPG	BPG	MPG
	69/42	9.4	3.0	1.9	0.8	0.5	27.3
#4	Evan Mol	blev				F•7-0•2	15 • USC • 3rd Season
	GP/GS	PPG	RPG	APG	SPG	BPG	MPG
	50/50	15.7	9.4	3.2	0.9	1.4	30.6
#31	Jarrett Al	llen				C • 6-11 • 24	8 • Texas • 7th Season
	GP/GS	PPG	RPG	APG	SPG	BPG	MPG
	77/77	16.5	10.5	2.7	0.7	1.1	31.7
#1	Max Stru	S	•	•	•	G • 6-6 • 215	DePaul • 5th Season
	GP/GS	PPG	RPG	APG	SPG	BPG	MPG
	70/70	12.2	4.8	4.0	0.9	0.4	32.0
#9	Craig Por	rter Jr.	•	•	G • 6-2	• 185 • Wichita Sta	te University • Rookie
	GP/GS	PPG	RPG	APG	SPG	BPG	MPG
	51/6	5.6	2.1	2.3	0.4	0.3	12.7

CAVS QUICK FACTS

- Cleveland concluded the regular season with a 48-34 record, finishing as the 4th seed in the Eastern Conference. It is the second straight season that Cleveland has made the playoffs (51-31, 4th seed in 2023 NBA playoffs). The Cavs finished the season with 22 road wins, marking their most wins on the road in a season since the 2015-16 season (24-17 on the road). The Cavaliers also held their opponents under 100 points 14 times (14-0) and held their opponents to 110.2 PPG, ranking 7th in the NBA for opponent points per game. Cleveland made 1,108 three-pointers during the 2023-24 campaign, its most triples made in a single season in franchise history (team record 13.5 3PM per game). Cleveland also averaged 112.6 PPG, marking their 2nd-highest scoring average in a season in team history (114.1 PPG in 1979-80).
- From January 3rd to February 10th, the Cavs posted an NBA-best 17-1 record. That was tied for their most wins over any 18-game span in franchise history. Cleveland also posted a 9-game winning streak from Jan. 26-Feb. 10 and an 8-game winning streak from Jan. 3-22 over that 18-game span. The Cavs also had 6 players average 12.0+ PPG this season (min. 41 games played). It was just the 2nd time in team history with 6 players averaging 12.0+ PPG (1971-72).
- DONOVAN MITCHELL was named an All-Star for the 5th time this season, averaging 26.6 PPG, a career-high 6.1 APG, a career-high 5.1 RPG and a career-high 1.84 SPG in 35.3 MPG. He is just the 9th player in Cavaliers history to have multiple NBA All-Star selections. He also posted a career-high 6 double-doubles on the season (Cavs were 6-0 in those games). Mitchell became the 2nd player in Cavs history to have multiple seasons averaging 26.0+ PPG (LeBron James, 8 times) and was 1 of 2 players in the NBA this season averaging 25.0+ PPG, 5.0+ APG, 5.0+ RPG and 1.5+ SPG (Shai Gilgeous-Alexander). In Cleveland's trip to Paris, France this season to play the Brooklyn Nets, Mitchell finished the game with a NBA Paris Game record 45 PTS, 12 REB, 6 AST and 4 STL, becoming the 5th player in NBA history to reach those totals in a game (Michael Jordan, Bob McAdoo, Larry Bird and David Robinson).
- JARRETT ALLEN finished the season averaging a career-high 16.5 PPG on .634 FG% (4th-best in the NBA), 10.5 RPG (11th in the NBA), a career-high 2.7 APG and 1.05 BPG in 31.7 MPG. He appeared in 77 games this season, his most games played since the 2018-19 season (80 games). Allen recorded a career-high 42 double-doubles this season, including a franchise record 16-straight from Dec. 23-Jan. 31. His 42 DBL-DBL are the most in a season by a Cavalier since LeBron James in 2017-18 (52 DBL-DBL). It was Allen's 3rd-straight season with 30+ DBL-DBLS, becoming the 3rd Cavalier in team history to do that (Kevin Love, Brad Daugherty). He was 1 of 2 players in the Eastern Conference this season averaging 16.0+ PPG, 10.0+ RPG, 2.5+ APG and 1.0+ BPG (Glannis Antetokounmpo). Allen's career high scoring game was also accomplished this season, recording 33 PTS and 18 REB in a win on March 8 vs. MIN.
- EVAN MOBLEY averaged a near double-double this season with 15.7 PPG on .580 FG% (11th in the NBA), a career-high 9.4 RPG, 3.2 APG and 1.44 BPG in 30.6 MPG. Mobley recorded 22 double-doubles on the season and shot 22-59 (.379) from the three-point line, marking his best 3FG% of his career. He recorded his first 30-10 game this season, finishing with 33 PTS, 14 REB and 3 BLK on Oct. 28 vs. IND.
- CARIS LEVERT finished the season as the only reserve in the NBA to average at least 13.0 PPG, 4.0 APG, 3.0 RPG and 1.0+ SPG. He recorded 14 games this season off the bench with 10+ PTS, 5+ REB and 5+ AST which lead all NBA reserves. He finished the season among NBA bench leaders in points (13.6 PPG, 3rd), assists (4.8 APG, 3rd) and steals (1.09 SPG, 2nd). He scored in double figures 50 times this season and 20+ PTS 15 times.
- ▼ OTHER NOTABLE CAVS FEATS: GEORGES NIANG played in all 82 games this season, the first Cavalier to do so since Collin Sexton in 2018-19. Niang averaged career-highs in PTS (9.4) and RPG (3.4) in 22.3 MPG this season. SAM MERRILL finished the season with the 4th-most three-pointers made off the bench in Cavs history (141 3FGM). MAX STRUS averaged career-highs this season in PTS (12.2), RPG (4.8) APG, (4.0), SPG (0.91), BPG (0.41) and MPG (32.0).

MOST 3-POINTERS MADE OFF THE B	ENCH IN CAVALIERS TEAM HISTORY
1.) Kevin Love, 173 3FGM in 2021-22	2.) Kyle Korver, 153 3FGM in 2017-18
3.) Jordan Clarkson, 144 3FGM in 2018-19	4.) SAM MERRILL, 141 3FGM in 2023-24

CAVALIERS PRONUNCIATIONS

Emoni Bates (e-MON-e); Georges Niang (George KNEE-yang); Isaac Okoro (oh-CORE-oh); Max Strus (str-OOS)

INJURIES

https://official.nba.com/nba-injury-report-2023-24-season/

2023-24 REGULAR SEA	SON CAVALIERS REC	ORDS		
	RECORD	HOME	ROAD	ОТ
OVERALL	48-34	26-15	22-19	3-1
WESTERN	17-13	10-5	7-8	2-0
EASTERN	31-21	16-10	15-11	1-1
CENTRAL	11-5	6-2	5-3	0-1

STREAKS	
OVERALL	Lost 1
WESTERN	Won 1
EASTERN	Lost 1
CENTRAL	Won 3

DATE OPPONENT SCORE RECORD	2023	-24 REG. SE/	ASON SC	HEDULE	
10 25					
10027 vs. Thunder					
10/28 vs Pacers					
11/14			113-125		
11/14		vs. Knicks		Ĺ	1-3
11/5	11/1		95-89	W	2-3
11/18					
11/11 @ Warriors					
11/13					
11/15					
11/17		@ Trail Blazers			
11/19 w. Nuggets 121-109 W 7-6					
11/21 @ 76ers 122-119		vs. Nuggets	121-109	W	
11/122	11/21			w	8-6
11/26 vs. Raptors 105-102 W 9-8					٠.
11/28 vs. Hawks	11/25		115-121		
11/20 vs. Trail Blazers 95-103 L 10-9					
12/2					
1216					
128					
12/11					
12/12					13-10
12/14		@ Celtics	113-120		
12/16	12/14	@ Celtics	107-116		.0 .2
12/20 vs. Jazz 12/4-116 W 16-12		vs. Hawks			
12/21 Vs. Pelicans					15-12
12/12		vs. Jazz	124-116		
12/27					
12/29 vs. Bucks					
1/1					
113 vs. Wizards 140-101 W 19-15 1177 vs. Suizards 114-90 W 20-15 1177 vs. Spurs 117-115 W 21-15 1171 vs. Nets 111-102 W 22-15 1171 vs. Bulls 109-91 W 23-15 1171 vs. Bulls 109-91 W 23-15 1172 @ Hawks 116-95 W 25-15 1172 @ Magic 126-99 W 26-15 1172 @ Bucks 116-126 L 26-16 1172 vs. Clippers 118-108 W 28-16 1172 vs. Clippers 118-108 W 28-16 1172 ws. Magic 114-106 W 33-16 1172 ws. Magic 114-106 W 33-16 1172 ws. Magic 109-116 L 36-18 1172 ws. Magic 109-116 L 36-18 1172 ws. Magic 109-116 L 36-18 1172 ws. Clippers 114-105 W 37-19 1172 ws. Clipton 114-105 W 37-19 1172 ws. Clipton 114-105 W 37-19 1173 ws. Clipton 110-100 W 39-20 1174 ws. Suns 111-117 L 41-24 1175 ws. Clipton 110-120 L 41-23 118 ws. Timberwolves 113-104 W 41-22 119 ws. Clippers 118-108 W 42-24 119 Ws. Suns 111-117 L 41-24 119 Ws. Suns 111-118 L 44-29 110 Ws. Grizzlies 110-18 W 47-33 110 Ws. Nets 111-118 L 44-29 110 Ws. Grizzlies 110-8 W 47-33		@ Rantors	121-124		
115		vs. Wizards			
117		vs. Wizards			20-15
1111 vs. Nets	1/7	vs. Spurs	117-115	W	21-15
11/17 vs. Bucks		vs. Nets	111-102		
1/20					
1722				•••	
1/26	1/20	@ Hawks			
1/26 @ Bucks	1/22				
1/29 vs. Clippers 118-108 W 28-16			110-120		
133			118-108		
21					
213					
277	2/3	@ Spurs	117-101		31-16
218		vs. Kings	136-110		
2/10		@ Wizards	114-106		
2112 vs. 75ers 121-123					34-16
2144 vs. Bulls	2/10				
2022 vs. Magic 109-116					
2023		vs. Buils			
2/25					
2272 vs. Mavericks 121-119 W 38-19					
228 @ Bulls					
311					
3/3 vs. Knicks 99-107 39-21	3/1	@ Pistons	110-100		39-20
315 vs. Celtics 105-104 W 40-21	3/3	vs. Knicks			
3/8 vs. Timberwolves	3/5				
3/10 vs. Nets 101-120 L 41-23 3/13 @ Pelicans 116-95 W 42-24 3/13 @ Pelicans 116-95 W 42-24 3/16 @ Rockets 103-117 L 42-25 3/16 @ Rockets 103-117 L 42-25 3/20 vs. Heat 104-107 L 43-26 3/22 @ Timbervolves 91-104 L 43-27 3/24 @ Heat 84-121 L 43-28 3/25 vs. Homets 115-92 W 44-28 3/27 @ Homets 111-118 L 44-29 3/29 vs. 76ers 117-114 W 45-29 3/21 @ Nuggets 101-130 L 45-30 4/2 @ Jazz 129-113 W 46-31 4/3 @ Suns 101-122 L 46-31 4/3 @ Suns 101-122 L 46-31 4/10 @ Clippers 118-120 L 46-33 4/10 vs. Grizzlies 110-88 W 47-33 4/12 vs. Pacers 129-120 W 48-33 4.50		@ Hawks			
3/11 Ys. Suns					
3/13 @ Pelicans 116-95 W 42-24 3/16 @ Rockets 103-117 L 42-25 3/18 @ Pacers 108-103 W 43-25 3/20 Vs. Heat 104-107 L 43-26 3/22 @ Timberwolves 91-104 L 43-27 3/24 @ Heat 84-121 L 43-28 3/25 vs. Homets 115-92 W 44-28 3/27 @ Homets 111-118 L 44-29 3/27 @ Ws. Főers 117-114 W 45-29 3/29 vs. Főers 117-114 W 45-29 3/21 @ Juzz 129-113 W 46-30 4/2 @ Juzz 129-113 W 46-30 4/3 @ Suns 101-122 L 46-31 4/6 @ Lakers 97-116 L 46-32 4/7 @ Clippers 118-120 L 46-33 4/10 vs. Grizzlies 110-98 W 47-33 4/12 vs. Pacers 129-120 W 48-33		vs. IVEIS			
3/16					
3/18 @ Pacers 108-103 W 43-25 3/20 vs. Heat 104-107 L 43-26 3/22 @ Timberwolves 91-104 L 43-27 3/24 @ Heat 84-121 L 43-28 3/25 vs. Hornets 115-92 W 44-28 3/27 @ Homets 111-118 L 44-29 3/29 vs. 76ers 117-114 W 45-29 3/21 M loggets 101-130 L 45-30 4/2 @ Jazz 129-113 W 46-30 4/3 @ Suns 101-122 L 46-31 4/6 @ Lakers 97-116 L 46-32 4/7 @ Clippers 118-120 L 46-32 4/10 vs. Grizzlies 110-98 W 47-33 4/12 vs. Pacers 129-120 W 48-33					
3/20 vs. Heat 104-107 L 43-26 3/22 @ Timberwolves 91-104 L 43-27 3/24 @ Heat 84-121 L 43-28 3/25 vs. Homets 115-92 W 44-28 3/27 @ Homets 111-118 L 44-29 3/29 vs. 76ers 117-114 W 45-29 3/29 vs. 76ers 117-114 W 45-29 3/29 vs. 76ers 101-130 L 45-30 4/2 @ Juzz 129-113 W 46-30 4/3 @ Suns 101-122 L 46-31 4/6 @ Lakers 97-116 L 46-32 4/7 @ Clippers 118-120 L 46-33 4/10 vs. Grizzlies 110-88 W 47-33 4/12 vs. Pacers 129-120 W 48-33					
3/22 @ Timberwolves 91-104 L 43-27 3/24 @ Heat L 43-28 3/25 vs. Hornets 115-92 W 44-28 3/27 @ Hornets 111-118 L 44-29 3/29 vs. Főers 117-114 W 45-29 3/31 @ Nuggets 101-130 L 45-30 4/2 @ Jazz 129-113 W 46-30 4/3 @ Suns 101-122 L 46-31 4/6 @ Lakers 97-116 L 46-32 4/7 @ Clippers 118-120 L 46-33 4/10 vs. Grizzlies 110-98 W 47-33 4/12 vs. Pacers 129-120 W 48-33		vs. Heat			43-26
3/24 © Heat 84-121 43-28 3/25 vs. Homets 115-92 W 44-28 3/27 © Homets 111-118 L 44-29 3/29 vs. 76ers 117-114 W 45-29 3/313 © Nuggets 101-130 L 45-30 4/2 © Jazz 129-113 W 46-30 4/3 © Suns 101-122 L 46-31 4/6 © Lakers 97-116 L 46-32 4/7 © Clippers 118-120 L 46-33 4/10 vs. Grizzlies 110-98 W 47-33 4/12 vs. Pacers 129-120 W 48-33		@ Timberwolves		L	
3/27	3/24	@ Heat	84-121	L	43-28
3/29 vs. 76ers 117-114 W 45-29 W 19-20					
3/31 © Nuggets 101-130					
4/2 © Jazz 129-113 W 46-30 4/3 © Suns 101-122 L 46-31 4/6 © Lakers 97-116 L 46-32 4/7 © Clippers 118-120 L 46-33 4/10 vs. Grizzlies 110-98 W 47-33 4/12 vs. Pacers 129-120 W 48-33					
4/3 @ Suns 101-122 L 46-31 4/6 @ Lakers 97-116 L 46-32 4/7 @ Clippers 118-120 L 46-33 4/10 vs. Grizzlies 110-88 W 47-33 4/12 vs. Pacers 129-120 W 48-33					
4/6 @ Lakers 97-116 L 46-32 4/7 @ Clippers 118-120 L 46-33 4/10 vs. Grizziles 110-98 W 47-33 4/12 vs. Pacers 129-120 W 48-33			101 122		
4/7 @ Clippers 118-120 L 46-33 4/10 vs. Grizzlies 110-98 W 47-33 4/12 vs. Pacers 129-120 W 48-33					
<u>4/10</u> vs. Grizzlies 110-98 W 47-33 <u>4/12</u> vs. Pacers 129-120 W 48-33	4/7				
4/12 vs. Pacers 129-120 W 48-33	4/10	vs. Grizzlies			
	4/12	vs. Pacers		W	48-33
		vs. Hornets	110-120		48-34



HORNETS 120, CAVALIERS 110 - APRIL 14, 2024 - ROCKET MORTGAGE FIELDHOUSE - CLEVELAND, OH - GAME #82 (48-34, 26-15 HOME) FINAL FG FGA FG% 3FG% OR DR **TEAM** FT% TR 31 32 CHA 24 33 120 46 91 505 .475 .818 10 37 47 36 11 10 10 9 33 93 25 38 14 44 473 485 43 30 CLE 110 .667 12 31 8 14 HIGH AST **HIGH PTS TEAM HIGH PTS** HIGH REB HIGH AST TEAN HIGH REB CLE M. Strus: 10 CHA N. Smith Jr.: 24 G. Niang: 16 M. Strus: 11 J. Thor: 9 T. Mann: 6

CAVS NOTES: Cleveland shot 16-33 (.485) from the three-point line. The Cavs made a franchise record 1,108 triples this season...GEORGES NIANG recorded a team high 16 points on 6-9 (.667) shooting from the field, including 4-7 (.571) from the three-point line in 23 minutes off the bench. With the appearance against Charlotte, Niang appeared in his 82nd game for the Cavaliers this season. He is the first Cavalier to appear in all 82 games since Collin Sexton during the 2018-19 season...JARRETT ALLEN finished with 14 points on 7-7 (1.000) shooting from the field, seven rebounds, two assists and two steals in 23 minutes. Allen shot 20-21 FG (.952) over the final 2 games, the best field goal percentage in a two-game span in Cavaliers history (min. 20 attempts). The last NBA player to go 20-21 (.952) or better from the field in two games was Nikola Jokic, who also went 20-21 FG from Dec. 28-29, 2023...MAX STRUS tallied his first career triple-double with 14 points, including 4-6 (.667) shooting from the three-point line, 11 assists and 10 rebounds in 31 minutes. He is the first Cavs player to post a triple-double since Darius Garland (11 PTS, 10 REB, 14 AST) on Jan. 12, 2022 at Utah. It was his 6th game this season with 10+ rebounds and his first game with 10+ assists...EVAN MOBLEY recorded 14 points, six rebounds and five assists in 25 minutes...ISAIAH MOBLEY contributed a season high 11 points on 5-9 (.556) shooting from the field, three rebounds and one steal in 16 minutes off the bench. It was his second career game with 10+ points (18 PTS on April 6th at ORL)...PETE NANCE recorded his first career NBA basket in the game (3-pointer in the 4th quarter)...TRISTAN THOMPSON recorded his 6,000th career point as a member of the Cavaliers with his 6th point of the game, becoming the 13th Cavaliers player in team history to record 6,000 points.

	CAVALI	ERS 12	9, PACE	RS 120	– APRI	L 12, 202	4 – ROC	CKET M	ORTGA	GE FIEL	DHOUS	E – CLE	VELANI	D, OH –	GAME #	‡81 (48-3	33, 26-14	HOME)	
TEAM	1	2	3	4	OT	FINAL	FG	FGA	FG%	3FG%	FT%	OR	DR	TR	Α	PF	ST	TO	BS
IND	26	33	35	26	-	120	46	89	.517	.281	.864	7	32	39	37	17	7	14	2
CLE	35	35	27	32	-	129	50	95	.526	.406	.696	11	30	41	28	14	9	11	2
TEAM	HIGH P	TS HIG	H REBH	IGH AST	TEAM	Н	IGH PTS						HIGH RE	В				HIGH	H AST
CLE	D. Mitche	II: 33J. A	llen: 13M	. Strus: 9	IND	T. Halibur	ton/P. Sia	kam: 19		T. H	aliburton//	A. Nesmi	th/P. Siak	am/J. Sm	ith/M. Tu	rner: 6		T. Halib	urton: 12

CAVS NOTES: With the 129-120 win, the Cavaliers clinched a spot in the 2024 NBA playoffs. It marked the second consecutive season making it to the postseason and 24th time in franchise history...Cleveland scored 70 points on 30-50 (.600) shooting from the field in the first half. It was the 2nd time this season shooting .600+ FG% in the opening half and the 8th time this season with 70+ PTS in the 1st half..DONOVAN MITCHELL recorded 33 points, including 4-10 (.400) from the three-point line, five assists, four rebounds and a season-high tying four steals in 38 minutes. Mitchell secured 30+ PTS for the 21st time this season. It was his first 30-point game since scoring 31 points on Feb. 27th vs. DAL. With his second rebound of the game, Mitchell secured his 2,000th career rebound in the NBA...JARRETT ALLEN finished with his 42nd double-double of the season with 29 points on 13-14 (.929) shooting from the field, a game-high 13 rebounds and three assists in 38 minutes. Allen's 13-14 (.929) shooting from the field tied the single-game record for highest FG% on 13 attempts or more (Georges Niang, 13-14 on 1/17/24 vs. MIL, Brad Daugherty, 13-14 on 2/21/92 vs. SAC and Elmore Smith, 13-14 on 3/13/77 at ATL)...DARIUS GARLAND tallied 16 points on 6-11 (.545) shooting from the field, niculding 4-5 (.800) shooting from the three-point line, four assists and two rebounds in 29 minutes...CARIS LEVERT contributed 16 points on 6-12 (.500) shooting from the field, six rebounds, five assists, one steal and one block in 27 minutes off the bench. It was LeVert's 14th game with at least 10 PTS, 5 REB and 5 AST off the bench this season which is the most among all NBA reserves...EVAN MOBLEY recorded 12 points on 6-7 (.857) shooting from the field, five rebounds, two assists and one block in 29 minutes.

	CAVALI	ERS 110), GRIZZ	LIES 98	– APR	L 10, 202	<u> 4 – RO</u>	CKET M	ORTGA	GE FIEL	<u>DHOUS</u>	E – CLE	VELAN	D, OH –	GAME :	#80 (47-:	33, 25-1 ₀	4 HOME	
TEAM	1	2	3	4	OT	FINAL	FG	FGA	FG%	3FG%	FT%	OR	DR	TR	Α	PF	ST	TO	BS
MEM	29	22	16	31	-	98	33	84	.393	.438	.947	10	34	44	21	21	10	16	10
CLE	32	16	30	32	-	110	37	82	.451	.405	.724	12	35	47	27	15	11	16	10
TEAM		HIGH PT	S	I	HIGH RE	В		HIGH AST		TEAM	Н	IGH PTS		Н	IGH REE	3	-	IIGH AST	
CLE	D	. Mitchell:	29	Е	. Moblev:	12	D	. Garland:	9	MEM	J. L	aRavia: 3	32	T.	Jemison:	9	S. F	Pippen Jr.	: 6

CAVS NOTES: Cleveland held Memphis to 98 points on 33-84 (.393) shooting from the field. The Cavs are now a perfect 14-0 when holding teams to under 100 points this season. Cleveland outscored Memphis 30-16 in the 3rd quarter to help secure a lead and eventually the win...With their 4th triple tonight, the Cavs set a franchise record for 3FGM in a single season (1,068). Their previous single season mark was 1,067 3FGM in 2016-17...Cleveland recorded 11 steals and 10 blocks in the win, marking the first time with 10+ BLK and 10+ STL in a game since Dec. 29, 2020 vs. NYK (13 STL, 10 BLK)...DONOVAN MITCHELL recorded 29 points on 9-17 (.529) shooting from the field, including 5-10 (.500) from the three-point line, eight assists, four rebounds, a game-high tying three steals and one block in 34 minutes. Tonight was Mitchell's 43rd game with 20+ points this season...CARIS LEVERT contributed 18 points, two rebounds, two assists and two steals in 28 minutes off the bench. LeVert is shooting 12-25 (.480) from the three-point line over his last six games...JARRETT ALLEN finished with his 41st double-double of the season with 16 points on 7-13 (.538) shooting from the field, 10 rebounds and five assists in 34 minutes...DARIUS GARLAND tallied 14 points, a game-high nine assists, a season-high tying six rebounds and one block in 31 minutes...EVAN MOBLEY recorded his 22nd double-double of the season with 12 points, a game-high four blocks and a game-high tying three steals in 31 minutes. Mobley's three steals were his second-highest amount of steals this season. It was just his second career game with 10+ PTS, 10+ REB, 4+ BLK and 3+ STL.

	C	LIPPERS	5 120, C	AVALIE	RS 118	– APRIL	7, 2024	- CRYP	TO.COI	M AREN	A – LOS	ANGEL	LES, CA	– GAME	E #79 (4	6-33, 22-	19 AWA	(Y)	
TEAM	1	2	3	4	ОТ	FINAL	FG	FGA	FG%	3FG%	FT%	OR	DR	TR	Α	PF	ST	TO	BS
CLE	40	40	18	20	-	118	42	88	.477	.367	.852	7	29	36	27	16	10	11	2
LAC	33	26	27	34	-	120	41	84	.488	.400	1.000	11	37	48	26	22	5	16	2
TEAM		HIGH PT	S	Н	IGH REE	3	HIGH	AST	TEA	M	HIGH F	TS		HIC	SH REB			HIGH AS	T
CLF	D	Garland:	28	.1	Allen: 10)	M St	rus: 9	ΙA	:	P Georg	e: 39		P Georg	e/L Zuba	r: 11		George	· 7

CAVS NOTES: The Cavs scored 80 points in the first half, marking the most points scored in a half this season...DARIUS GARLAND finished with a team-high 28 PTS, including 4-8 (.500) shooting from the three-point line, eight assists, five rebounds and a career-high tying five steals in 40 minutes of play. It was his 2nd-straight game with five steals...EVAN MOBLEY tallied 20 points, six rebounds and four assists in 31 minutes. He scored 11 of his points in the first quarter, marking his highest scoring 1st quarter of the season...MAX STRUS finished with 20 points, including 4-9 (.444) shooting from the three-point line, a season-high nine assists, four rebounds and one steal in 39 minutes. His nine assists were the second most assists in a game for his career (10 AST on Jan. 18, 2023 at NOP)...JARRETT ALLEN recorded his 40th double-double of the season wirh 17 points, a team-high 10 rebounds, one steal and one block in 35 minutes...ISAAC OKORO contributed 11 points on a perfect 4-4 shooting from the field and three rebounds in 25 minutes.

		LAKERS	116, CA	AVALIE	RS 97 –	APRIL 6,	2024 -	- CRYPT	O.COM	ARENA	<u> - LOS /</u>	ANGELE	S, CA	- GAME i	4 78 (46-	32, 22-1	8 AWAY)	
TEAM	1	2	3	4	ОТ	FINAL	FG	FGA	FG%	3FG%	FT%	OR	DR	TR	Α	PF	ST	TO	BS
CLE	33	23	22	19	-	97	39	90	.433	.314	.667	11	29	40	24	11	11	19	3
LAL	36	29	25	26	-	116	45	80	.563	.432	.625	6	34	40	30	12	11	20	11
TEAM		HIGH PT	S		HIGH R	ЕΒ		HIGH AS	Ī	TEAM		HIGH PT	S		HIGH RE	В	H	HIGH AS	T
CLE		D. Garland	: 26		J. Allen:	12). Mitchell:	7	LAL	D	. Russell:	28	I	A. Davis:	13	L.	James:	12

CAVS NOTES: DARIUS GARLAND finished with a team-high 26 PTS, including 4-9 (.444) shooting from beyond the arc, 2 AST, 2 REB and a career-high tying 5 STL in 35 MIN. It was the 3rd time in his career recording 5 STL in a game. It was also his 11th time this season scoring 25+ PTS. He is the 6th Cavalier in team history to have multiple games with 25+ PTS and 5+ STL before their 25th birthday (Garland recorded 41 PTS, 5 STL on Nov. 18, 2022 vs. Charlotte in 2 OT)...CARIS LEVERT recorded 21 PTS on 8-14 (.571) shooting from the field, 7 REB and 2 AST in 28 MIN off the bench...JARRETT ALLEN contributed his 39th double-double of the season with 12 PTS, a team-high 12 PTS, a TST and 1 STL in 34 MIN...DONOVAN MITCHELL contributed 10 PTS, 7 AST, 5 REB, 3 STL and 2 BLK in 38 MIN...GEORGES NIANG chipped in 12 PTS on 5-6 (.833 FG%) shooting from the field in 24 MIN off the bench.





CAVALIERS ALL-TIME RANKINGS

*SEVERAL CAVALIER MOVED UP IN THE FRANCHISE'S ALL-TIME TOP 15 CATEGORIES BELOW THIS 2023-24 REGULAR SEASON:

GAMES Played	POINTS Scored	3-POINTERS Made	ASSISTS	BLOCKS
1. L. James (849)	1. L. James (23,119)	1. L. James (1,251)	1. L. James (6,228)	1. Z. Ilgauskas (1,269)
2. Z. Ilgauskas (771)	2. Z. Ilgauskas (10,616)	2. K. Love (1,096)	2. M. Price (4,206)	2. J. Williams (1,200)
3. D. Ferry (723)	3. B. Daugherty (10,389)	3. M. Price (802)	3. J. Bagley (2,311)	3. L. Nance Sr. (1,087)
4. B. Smith (720)	4. A. Carr (10,265)	4. K. Irving (723)	4. T. Brandon (2,235)	4. L. James (695)
5. T. THOMPSON (668)	5. M. Price (9,543)	5. D. GARLAND (685)	5t. K. Irving (2,115)	5. T. THOMPSON (461)
6. J. Williams (661)	6. B. Smith (9,513)	6. C. Osman (628)	5t. F. Walker (2,115)	6. J. Chones (450)
7. A. Carr (635)	7, J. Williams (8,504)	7. J. Smith (585)	7. D. GARLAND (2,052)	7. R. Hinson (430)
8. A. Varejao (596)	8. K. Irving (8,232)	8. D. Gibson (578)	8. B. Daugherty (2,028)	8. A. Varejao (399)
9. M. Price (582)	9. K. Love (7,663)	9. W. Person (550)	9. A. Miller (2,015)	9. B. Daugherty (397)
10. B. Daugherty (548)	10. L. Nance Sr. (7,257)	10. D. Ferry (543)	10. A. Carr (1,820)	10. J. Brewer (353)
11. C. Ehlo (513)	11. C. Russell (6,588)	11. D. MITCHELL (427)	11. C. Ehlo (1,803)	11. M. West (325)
12. K. Love (489)	12. W. Free (6,329)	12. M. Williams (414)	12. G. Huston (1,630)	12. J. ALLEN (311)
13. P. Hubbard (469)	13. T. THOMPSON (6,000)	13. C. Ehlo (381)	13. B. Smith (1,566)	13. E. MOBLEY (306)
14. J. Brewer (462)	14. T. Brandon (5,793)	14. D. Jones (344)	14. J. Cleamons (1,549)	14. E. Smith (267)
15. T. Brandon (457)	15. J. Chones (5,729)	15. C. Sexton (325)	15. B. Knight (1,441)	15. D. Ferry (253)

FIELD GOALS	FREE THROWS	OFFENSIVE	DEFENSIVE	TOTAL
MADE	MADE	REBOUNDS	REBOUNDS	REBOUNDS
1. L. James (8,369)	1. L. James (5,130)	1. Z. Ilgauskas (2,336)	1. L. James (5,156)	1. L. James (6,190)
2. A. Carr (4,272)	2. B. Daugherty (2,741)	2. T. THOMPSON (2,188)	2. B. Daugherty (4,020)	2. Z. Ilgauskas (5,904)
3. B. Smith (4,182)	3. Z. Ilgauskas (2,495)	3. J. Williams (1,620)	3. K. Love (3,720)	3. T. THOMPSON (5,567)
4. Z. Ilgauskas (4,045)	4. J. Williams (2,106)	4. A. Varejao (1,486)	4. Z. Ilgauskas (3,568)	4. B. Daugherty (5,227)
5. B. Daugherty (3,823)	5. M. Price (1,883)	5. J. Brewer (1,292)	5. T. THOMPSON (3,379)	5. J. Williams (4,669)
6. M. Price (3,429)	6. A. Carr (1,719)	6. B. Daugherty (1,207)	6. J. Williams (3,049)	6. K. Love (4,493)
7. J. Williams (3,198)	7. C. Russell (1,627)	7. L. Nance (1,067)	7. A. Varejao (2,968)	7. A. Varejao (4,454)
8. K. Irving (3,009)	8. K. Love (1,561)	8. P. Hubbard (1,051)	8. J. Chones (2,750)	8. J. Chones (3,790)
9. L. Nance (2,945)	9. K. Irving (1,491)	9. J. Chones (1,040)	9. L. Nance (2,494)	9. L. Nance (3,561)
10. K. Love (2,503)	10. W. Free (1,406)	10. L. James (1,034)	10. J. Brewer (2,259)	10. J. Brewer (3,551)
11. C. Russell (2,480)	11. L. Nance (1,364)	11. T. Hill (955)	11. T. Hill (1,830)	11. B. Smith (3,057)
12. J. Chones (2,456)	12. P. Hubbard (1,318)	12. D. Gooden (824)	12. J. ALLEN (1,771)	12. T. Hill (2,785)
13. T. THOMPSON (2,417)	13. S. Kemp (1,204)	13. J. ALLEN (814)	13. D. Gooden (1,698)	13. J. ALLEN (2,585)
14. W. Free (2,372)	14. T. THOMPSON (1,164)	14. K. Love (773)	14. D. Ferry (1,605)	14. D. Gooden (2,522)
15. M. Mitchell (2,219)	15. B. Smith (1,148)	15. C. Ehlo (737)	15. C. Ehlo (1,530)	15. P. Hubbard (2,360)

2023-24 CAVS RECORDS: TRISTAN THOMPSON moved past Jim Chones (450 BLK) for sole possession of 5th place on the franchise's all-time blocks list with his sole swat at Philadelphia on Nov. 21...EVAN MOBLEY moved past Elmore Smith (267 BLK) for 12th place on the franchise's all-time blocks list with his seventh and final block against Atlanta on Nov. 28...TRISTAN THOMPSON passed Austin Carr (635 GP) for sole possession of the 6th-most games place in franchise history and passed Bingo Smith (1,148 FTM) for 14th in free throws made at Miami on Dec. 8... DARIUS GARLAND passed Daniel Gibson (578 3FGM) for sole possession of the 7th-most three-pointers made in franchise history at Miami on Dec. 8... DONOVAN MITCHELL moved into the Cavaliers Top 15 in three-pointers made, passing Chris Mills (297 3FGM) for No. 15 at Orlando on Dec. 11... DARIUS GARLAND passed JR Smith (585 3FGM) for the 6th-most three-pointers made in franchise history at Boston on Dec. 12...TRISTAN THOMPSON moved past World B. Free (2,372 FGM) for the 13th most field goals in team history with his first basket against Utah on Dec. 20...JARRETT ALLEN moved past Danny Ferry (253 BLK) for 14th place in blocks with his first swat against Milwaukee on Dec. 29...DONOVAN MITCHELL passed Collin Sexton (325 3FGM) for 14th place in three-pointers made with his third triple against Washington on Jan. 5...JARRETT ALLEN passed Elmore Smith (267 BLK) for 13th place in blocks with his third swat at Atlanta on Jan. 20...DONOVAN MITCHELL moved past Damon Jones (344 3FGM) for sole possession of 13th place in three-pointers with his first triple at Milwaukee on Jan. 24...DARIUS GARLAND passed Craig Ehlo (1,803 AST) for 10th place in assists with his fourth dime at Memphis on Feb. 1...DARIUS GARLAND passed Austin Carr (1,820 AST) for 9th place in assists with his first dish at Brooklyn on Feb. 8...JARRETT ALLEN passed Craig Ehlo (737 OREB, 1,530 DREB, 2,267 Total REB) for 14th place in offensive rebounds, 14th place in defensive rebounds and 15th place in total rebounds against Philadelphia on Feb. 12...DARIUS GARLAND became the 6th player in franchise history to record 600 career three-pointer with his first trey against Chicago on Feb. 14...DARIUS GARLAND passed Cedi Osman (628 3FG) for 5th place in three-pointers made with his fourth trey against New York on March 3...JARRETT ALLEN passed Phil Hubbard (2,360 REB) for 14th place in total rebounds with his 12th board against Boston on March 5... JARRETT ALLEN passed Danny Ferry (1,605 DREB) for 13th place in defensive rebounds with his third def. board at Atlanta on March 6...JARRETT ALLEN passed Kevin Love (773 OREB) for 13th place in offensive rebounds with his third off. board against Phoenix on March 11...TRISTAN THOMPSON passed Hot Rod Williams (661 GP) for 5th place in games played at Charlotte on March 27...DARIUS GARLAND moved past Andre Miller (2,015 AST) for 8th place in assists with his third dish at Utah on April 2...JARRETT ALLEN moved past Drew Gooden (2,522 RBB) for 13th place in total rebounds at Utah on April 2...DONOVAN MITCHELL moved past Mo Williams (414 3FGM) for 11th place in three-pointers with his first triple at Phoenix on April 3... DARIUS GARLAND passed Brad Daugherty (2,028 AST) for 7th place in assists at Phoenix on April 3...TRISTAN THOMPSON became the 13th player in Cavs history to score 6,000 PTS with his final point at Charlotte on April 14.





REGULAR SEASON MILESTONES

*YELLOW HIGHLIGHT INDICATES PLAYER IS NEAR MILESTONE

JARRE	TT ALLEN	DARI	US GARLAND
300 STL (294)	Needs 6	6,000 PTS (5,660)	Needs 340
200 Double-Doubles (189)		700 3FGM (681)	Needs 19
500 Games Played (486)	Needs 14		
DAMI	AN JONES	CAF	RIS LEVERT
300 GP (279)	Needs 21	700 3FGM (673)	Needs 27
1,000 REB (869)	Needs 131	500 STL (491)	Needs 9
MARCUS	MORRIS SR.	DONO\	/AN MITCHELL
10,000 PTS (9,965)	Needs 35	12,000 PTS (11,619)	Needs 381
3,000 DREB (2,990)	Needs 10	1,400 3FGM (1,385)	
		2,000 FTM (1,964)	Needs 36
EVAN	MOBLEY	GEO	RGES NIANG
200 GP (198)	Needs 2	800 3FGM (717)	Needs 83
ISAA	C OKORO	M	AX STRUS
300 3FG (263)	Needs 37	600 3FGM (596)	Needs 4
		1,000 FGM (964)	Needs 36
		3,000 PTS (2,738)	Needs 262
TRISTAN	I THOMPSON	DI	EAN WADE
7,000 PTS (6,753)	Needs 247	300 3FG (255)	Needs 45
800 GP (779)			
4,000 DREB (3,817)	N I. 100		

2023-24 MILESTONES: EVAN MOBLEY recorded his 1,000th defensive rebound with his 8th def. board at Indiana on Nov. 3...EVAN MOBLEY recorded his 250th career block against Golden State on Nov. 5, becoming the youngest player in franchise history to reach that mark at 22y, 140d (previous mark was held by LeBron James at 22y, 326d)...EVAN MOBLEY made his 1,000th career field goal with his 9th and final basket at Oklahoma City on Nov. 8...CARIS LEVERT played in his 400th career regular season game at Golden State on Nov. 11...MAX STRUS scored his 2,000th career point with his 7th point at Golden State on Nov. 11...EVAN MOBLEY recorded his 50th career double-double, becoming the 4th youngest player in Cavs history to reach that mark...MAX STRUS played in his 200th career regular season game at Portland on Nov. 15...JARRETT ALLEN scored his 5,000th career point against Denver on Nov. 19...JARRETT ALLEN made his 2,000th career field goal with his 4th basket against Toronto on Nov. 26...GEORGES NIANG played in his 400th career regular season game against Toronto on Nov. 26...DARIUS GARLAND recorded his 300th career steal against Atlanta on Nov. 28...JARRETT ALLEN recorded his 150th career doubledouble against Portland on Nov. 30...GEORGES NIANG made his 600th career three-pointer with his first trey against Orlando on Dec. 6...DARIUS GARLAND surpassed 5,000 PTS for his career with his final basket at Orlando on Dec. 11...DEAN WADE made his 200th career three-pointer with his fourth and final triple against Atlanta on Dec. 16...MAX STRUS made his 500th career three-pointer with his first trey against Houston on Dec. 18...CARIS LEVERT made his 600th career three-pointer with his second triple against Utah on Dec. 20...DEAN WADE scored his 1,000th career point with his third point at Chicago on Dec. 23...DAMIAN JONES made his 500th career field goal with his second basket at Chicago on Dec. 23...ISAAC OKORO made his 200th career three-pointer with his third triple at Dallas on Dec. 27...CARIS LEVERT scored his 6,000th career point with his 23rd point against San Antonio on Jan. 7... GEORGES NIANG made his 1,000th career field goal with his fourth basket against San Antonio on Jan. 7... DONOVAN MITCHELL recorded his 2,000th career assist against Brooklyn in Paris on Jan. 11... DEAN WADE played in his 200th career regular season game against Brooklyn in Paris on Jan. 11... DONOVAN MITCHELL scored his 11,000th career point with his 30th point against Milwaukee on Jan. 17...ISAAC OKORO recorded his 200th career steal with his second swipe at Atlanta on Jan. 20...DONOVAN MITCHELL made his 1.300th career three-pointer with his first triple at Orlando on Jan. 22...ISAAC OKORO scored his 2.000th career point with his 5th point at Orlando on Jan. 22...JARRETT ALLEN recorded his 4,000th career rebound with his first board at Milwaukee on Jan. 24...DONOVAN MITCHELL made his 4,000th career field goal with his third basket at San Antonio on Feb. 3...JARRETT ALLEN recorded his 600th career block with his second swat at Washington on Feb. 7...GEORGES NIANG grabbed his 1,000th career rebound with his third board at Philadelphia on Feb. 23...GEORGES NIANG scored his 3,000th career point with his 6th point against Dallas on Feb. 27...ISAAC OKORO recorded his 100th career block with his first swat at Detroit on March 1...JARRETT ALLEN scored his 6,000th career point with his 17th and final point against Charlotte on March 25...GEORGES NIANG made his 700th career three-pointer with his second trey at Charlotte on March 27...DARIUS GARLAND played in his 300th career game and dished out his 2,000th career assist against Philadelphia on March 29; Garland joined LeBron James and Kyrie Irving as the only Cavs players to reach 5,000 points and 2,000 assists at age 24 or younger...JARRETT ALLEN recorded his 3,000th career defensive rebound at Utah on April 2...EVAN MOBLEY scored his 3,000th career point with his 11th point at Utah on April 2...EVAN MOBLEY recorded his 300th career block at Phoenix on April 3...DONOVAN MITCHELL grabbed his 2,000th career rebound with his 2nd board against Indiana on April 12...CARIS LEVERT made his 1,000th career free throw with his second make against Indiana on April 12...MARCUS MORRIS made his 1,300th career three-pointer with his first triple against Charlotte on April 14.





2023-24 SEASON NOTES

BACK IN THE PLAYOFFS: The Cavs finished the 2023-24 regular season with the 4th-best record in the East at 48-34 and clinched a PLAYOFF SPOT for the 2nd consecutive season and 24th time in franchise history. Cleveland also

posted win streaks of 9 games (Jan. 26-Feb. 10) and 8 games (Jan. 3-22), and won 23 of their final 31 home games (includes Paris game).

6 PLAYERS AT 12.0+ PPG: For just the 2nd time in franchise history (minimum 41 GP), the Cavs had 6 players averaging 12.0+ PPG: Donovan Mitchell (26.6), Darius Garland (18.0), Jarrett Allen (16.5), Evan Mobley (15.7), Caris LeVert (14.0) and Max Strus (12.2). The only other time the Cavs have accomplished this feat was back in 1971-72.

1,108

3FGM by Cavs this season, the MOST in franchise history (prev. 1,067 in 2016–17).

POSTSEASON AWARDS: As the 2023-24 NBA season heads into awards and voting time, please visit our website (www.cavspostseasonawards.com) or scan the QR code for information on several of our players and head coach for postseason awards.



17-1 STRETCH: From Jan. 3 to Feb. 10, the Cavs posted an NBA-best 17-1 record. That was tied for their most wins over any 18-game span in franchise history (done 7 other times, most recently Nov. 13-Dec. 17, 2017).

NEXT MAN UP: The Cavs utilized **21 different starting lineups this season**. Darius Garland, Donovan Mitchell, Max

Strus, Evan Mobley and Jarrett Allen have only started together **28 times this season**. As a team, Cleveland has had **307 games missed** due to injury/illness/assignment this season.

ROAD WARRIORS: Cleveland finished with a 22-19 record (.550) on the road this season, TIED FOR THE 4TH-BEST ROAD RECORD IN THE EAST, and Cleveland's most wins on the road since 2015-16 (24).

BAY AREA VICTORY: At Golden State on Nov. 11, Cleveland recorded their first road win over the Warriors since Game 7 of the 2016 NBA Finals and first regular season road victory against them since March 14, 2014.

THE CAVS POSTED THE 4 th -best road record in the east		
EAST TEAM	'23-24 ROAD RECORD	
1. Boston	27-14 (.659)	
2. Miami	24-17 (.585)	
3. New York	23-18 (.561)	
4t. CLEVELAND	22-19 (.537)	
At Philadelphia	22-10 (527)	

 DEFENSIVE FG% LEADERS ('23–24)

 TEAM
 DEF. FG%

 1. Minnesota
 .450

 2. Boston
 .453

 3. Oklahoma City
 .455

 4. Denver
 .462

 5. Houston
 .463

6. CLEVELAND

MAKE 'EM MISS: Cleveland, the NO. 7 DEFENSIVE RATING TEAM IN THE NBA (112.1), ranked the Top 10 in opponent PPG (7th, 110.2) and opponent FG% (6th, .463).

- **UNDER 100 POINTS:** The Cavs are a perfect 14-0 when holding teams to under 100 points this season. Cleveland also held opponents to 4 straight games under 100 points from Jan. 15-22, the Cavs' longest since November 2021 (also 4 games).
- **D UP THE 3:** In a win at New York on Nov. 1, Cleveland held the Knicks to .167 (5-30) 3FG%, tied for the franchise's lowest opponent **3FG% on 30+ attempts in a regular season game**. A month later against Orlando on Dec. 6, the Cavs held the Magic to .087 (2-23) 3FG%, the franchise's lowest opponent **3FG% on 20+ attempts ever**.

CAVS' LOWEST OPPONENT 3FG% on 30+ attempts ever!	
GAME	3FG%
5/26/15 vs. ATL (Playoffs)	.156 (5-32)
11/1/23 at NYK (Reg. Season)	.167 (5-30)
12/6/22 vs. LAL (Reg. Season)	.167 (6-36)

.463

CAVS' LOWEST OPPONENT 3FG% on 20+ attempts ever!		
GAME 3FG%		
12/6/23 vs. ORL (Reg. Season)	.087 (2-23)	
2/27/13 vs. TOR (Reg. Season)	.100 (2-20)	
1/30/07 vs. GSW (Reg. Season)	.100 (2-20)	
12/20/03 at CHI (Reg. Season)	.100 (2-20)	





OFFENSIVE POWER: The Cavs averaged 112.6 PPG, the 2ND-HIGHEST in franchise history (114.1 in 1979-80). The Cavs topped 120+ points on 20 occasions this season, the 4th-most in team history, and made a franchise-record 13.5 threes per game.

8 IN DOUBLE FIGURES: In a win over Houston on Dec. 18, the Cavs had **8 players** score in double figures (Mitchell-37, Merrill-19, Strus-17, Wade-12, LeVert-12, Okoro-11, Allen-10 and Niang-10) for the first time since March **5, 2016** vs. Boston.

112.6

The Cavs' PPG this season, 2nd-highest in team history!

26 Games

22 Games

LET'S DO IT AGAIN: In Cleveland's victory in Toronto on Feb. 10, the Cavs had 8 players score 10+ PTS for the 2nd time this season (Allen-18, Mobley-17, Mitchell-15, Strus-14, LeVert-14, Niang-13, Okoro-12, Garland-11).

LIGHTS OUT: Since Dec. 12, the Cavs averaged 14.4 threes made per game, the 3rd-most in the NBA over that span (BOS – 16.8 GSW – 14.8). Cleveland made 10+ three-pointers in 22 consecutive games from Jan. 1 to Feb. 22, the 2nd-longest such streak in franchise history (26 straight games from Nov. 9, 2017 to Jan. 2, 2018). Their 9 games with 20+ 3FGM is a franchise single season record!

SINGLE SEASON IN CAVS HISTORY	
SEASON	3FGM
2023-24	1,108
2016-17	1,067
MOST CONSECUTIVE GAMES WITH 10+ THREES IN CAVS HISTORY	

MOST THREE_POINTERS MADE IN A

JAMMIN' JANUARY: Sam Merrill knocked down 44 triples in January, the 2nd-most three-pointers in a single month by a Cavs bench player in franchise history, behind

MOST GAMES WITH 20+ THREE-POINTERS IN CAVALIERS' SINGLE SEASON HISTORY	
CAVALIERS SEASON	GAMES W/ 20+ 3FGM
2023-24	9
2016-17	4

SEASON / DATE

2017-18 (11/9/17 - 1/2/18)

2023-24 (1/1/24 - 2/22/24)

UP, UP AND AWAY: In Cleveland's win over Utah on Dec. 20, the Cavs made a **season-high 23 three-pointers**, which is tied for the 2nd-most in any regular season game in team history. Cleveland also knocked down a franchise-record 15 triples off the bench, led by Sam Merrill's 8 threes (tied for most by a reserve in Cavs history).



Kevin Love's 47 triples in December 2021.

am Merrill's 8 three	es (tied for most by a reserve in Cavs history).		
MOST 3FGM IN	A SINGLE GAME IN CAVALIERS HISTORY		
	(REGULAR SEASON)		
3FGM	DATE / OPPONENT		
25	3/3/17 at ATL		
23	2/5/24 vs. SAC		
23	12/20/23 vs. UTA		
23	10/30/22 vs. NYK		
22	2/28/24 at CHI		
22	12/26/21 vs. TOR		
22	12/7/16 vs. NYK		
MOST 3FGM BY THE BENCH IN A SINGLE GAME			
IN CAVALIERS HISTORY (REG. SEASON)			
3FGM BY BENCH	DATE / OPPONENT		
15	12/20/23 vs. UTA		
14	1/29/23 vs. LAC		
13	2/13/19 at BKN		
13	2/8/17 at IND		
MOST 3FGM	BY A RESERVE IN A SINGLE GAME IN		
CAVALIE	ERS HISTORY (REGULAR SEASON)		
3FGM	CAVS BENCH PLAYER / DATE & OPPONENT		
8	*SAM MERRILL (12/20/23 vs. UTA)		
8	SAM MERRILL (1/22/24 at ORL)		
8	Kyle Korver (2/8/17 at IND)		
8	Kevin Love (10/30/22 vs. NYK)		
8	Kevin Love (4/10/22 vs. MIL)		
8	C.J. Miles (12/29/12 at BKN)		
8	Ricky Rubio (11/7/21 at NYK)		
*Merrill finished with a CAREER-HIGH 27 PTS			



GETTING IT DON: DONOVAN MITCHELL had another All-Star season, averaging 26.6 points, a career-high 5.1 rebounds, a career-high 6.1 assists and a career-high 1.84 steals in 35.3 minutes. Mitchell, the NBA's Eastern Conference Player of the Week for Feb. 5-11, scored 20+ points in 44 of his 55 appearances, including 30+ points 21 times and five 40+ point efforts, while posting a career-high 6 double-doubles.



C ALL-STAR HIM: DONOVAN MITCHELL was selected as a reserve for the 2024 NBA All-Star Game in Indianapolis, IN. It was his 5th NBA All-Star selection (2020-2024), as he also became just the 9th player in Cavaliers history to be selected to the All-Star Game on multiple occasions (2023, 2024).

CAVALIERS WITH MULTIPLE ALL-STAR SELECTIONS CAVALIER CAVALIER

CAVALIER	CAVALIER
LeBron James (10)	Terrell Brandon (2)
Brad Daugherty (5)	Zydrunas Ilgauskas (2)
Kyrie Irving (4)	John Johnson (2)
Mark Price (4)	Larry Nance Sr. (2)
DONOVAN MITCHELL (2)	

PLAYER OF THE MONTH, JUST DON AND BRON: For games played in January, Donovan Mitchell was named the Kia

NBA Eastern Conference Player of the Month, just his 2nd time winning the award (December 2021) and 1st time as a member of the Cavaliers. Mitchell joined LeBron James (26 times) as the ONLY players in Cavaliers history to



ever win the monthly honor.

SPIDA ALREADY HAS THE 2ND-MOST 40-POINT GAMES IN CAVALIERS HISTORY		
PLAYER	40-PT GAMES	
1. LeBron James (11 seasons)	51	
2. DONOVAN MITCHELL (2 seasons)	18	
3. Kyrie Irving (6 seasons)	11	
LONGEST STREAKS WITH A STEAL BY A Since 1990	CAVALIER	
PLAYER / DATE	STEALS STREAK	
1. Terrell Brandon (1/6/95-3/9/95)	26 games	
2. Wesley Person (10/31/97-12/17/97)	23 games	
3. DONOVAN MITCHELL (10/25/23-12/16/23)	21 games	
3. LeBron James (12/27/06-2/7/07)	21 games	

- **1 OF 2:** DONOVAN MITCHELL was 1 of only 2 players in the entire NBA averaging 25.0+ PTS, 5.0+ REB, 5.0+ AST and 1.5+ STL this season (Shai Gilgeous-Alexander).
- SPIDA STEALS: DONOVAN MITCHELL recorded a steal in 49 games, including 31 multi-steal games. He had a 21-game streak from Oct. 25-Dec. 16, the longest by a Cavaliers player since LeBron James in 2006-07 (also 21 games).

1.84

Mitchell's CAREER-HIGH SPG this season (HIGHEST in EAST)





- 26.0+ PPG: DONOVAN MITCHELL became just the 2nd player in Cavs history to have multiple seasons averaging 26.0+ PPG, joining LeBron James (8 times).
- **ONE OF THE BEST:** Since entering the league in 2017, DONOVAN MITCHELL has been one of the league's best at knocking down three-pointers, as he's made the 5th-most triples over that span.

MOST 3FGM Since 2017–18		
PLAYER	3FGM	
1. Stephen Curry	1,830	
2. Buddy Hield	1,776	
3. Damian Lillard	1,565	
4. James Harden	1,558	
5. DONOVAN MITCHELL	1,385	

- 20-5-5: DONOVAN MITCHELL put up at least 20 PTS, 5 REB and 5 AST in 23 games this season.
- FASTEST TO 11K PTS AND 1.2K THREES: In a win over Milwaukee on Jan. 17, DONOVAN MITCHELL scored his 11,000th career point, and became the fastest player in NBA history to accumulate 11,000 points and 1,200 three-pointers made (443 games). The previous record was 474 games by Damian Lillard, followed by 493 games from Stephen Curry.
- 20+ POINT STREAK: DONOVAN MITCHELL scored 20+ PTS in 22 consecutive regular season games from March 10, 2023 to Nov. 25, 2023. That is the 2nd longest 20+ point streak in Cavaliers history.
- Cleveland's final NBA In-Season Tournament contest on Nov. 28, DONOVAN MITCHELL recorded his 1st double-double of the season with a game-high 40 PTS (14-25 FG, 9-9 FT), 11 REB, 5 AST, 3 STL and 1 BLK. The only other Cavaliers player to ever reach at least those numbers (40+ PTS, 11+ REB, 5+ AST, 3+ STL, 1+ BLK) in a single game is LeBron James.

 3t. LeBron James 3t. LeBron James

 ONLY PI

 CAVALIER

 LeBron James

 DONOVAN MITCHELL 15- LeBron James

 DONOVAN MITCHELL 25- LeBron James

 DONOVAN MITCHELL 25- LeBron James 25- LeBron James

 DONOVAN MITCHELL 25- LeBron James 25- LeBron J

LONGEST 20+ POINT STREAKS IN CAVALIERS HISTORY (REGULAR SEASON)		
CAVALIER	20-PT STREAK	
1. LeBron James	49 games (12/14/07-3/26/08)	
2. DONOVAN MITCHELL	22 games (3/10/23-11/25/23)	
3t. Kyrie Irving	21 games (2/6/17-3/25/17))	
3t. LeBron James	21 games (1/29/10-3/19/10)	
5. LeBron James	20 games (3/28/05-11/9/05)	

ONLY PLAYERS IN CAVS HISTORY TO TALLY		
40+ PTS, 11+ REB, 5+ AST, 3+ STL, 1+ BLK		
CAVALIER	GAME	
LeBron James	4 Times (3/17/09, 3/5/10, 2/26/15, 11/3/17)	
DONOVAN MITCHELL	11/28/23 vs. ATL	

DON TAKES OVER PARIS: In Cleveland's win vs. Brooklyn in Paris on Jan. 11, **DONOVAN MITCHELL** erupted for a season-high and NBA Paris Game-record 45 PTS, 12 REB, 6 AST and 4 STL, becoming the 5th player in NBA history to reach those totals in a single game (Michael Jordan, Bob McAdoo, Larry Bird and David Robinson) and 1st NBA player to do so since 1994. No Cavalier has ever put up those numbers in a single game until Mitchell.







THE FRO: JARRETT ALLEN scored in double figures in 67 games this season, averaging a CAREER-HIGH 16.5 PPG on .634 FG% (4th-best in NBA), 10.5 RPG (11th in NBA, his 3.2 OFF REB is 6th in NBA), a career-high 2.7 APG and 1.05 BPG (24th in NBA) in 31.7 MPG. He posted a CAREER-HIGH 42 double-doubles (T-11th in NBA), including a FRANCHISE-RECORD 16 STRAIGHT from Dec. 23-Jan. 31.

PLAYING LIKE AN ALL-STAR

JARRETT ALLEN'S NUMBERS SINCE DEC. 23 (53 GAMES)

18.1 PPG 11.6 RPG 2.9 APG 0.6 SPG 1.1 BPG 37

double-doubles in his last 53 games

LONGEST DOUBLE-DOUBLE STREAKS IN CAVS HISTORY

PLAYER	STREAK	
1. JARRETT ALLEN (12/23/23-1/31/24)	16	
2t. Elmore Smith (1/31/78-2/18/78)	11	
2t. Andre Drummond (12/23/20-1/11/21)	11	
4t. Kenny Carr (1/27/81-2/18/81)	10	
4t. Anderson Varejao (11/18/12-2/5/12)	10	

NBA PLAYERS AVERAGING
16.0+ PPG, 10.0+ RPG & 1.0+ BPG THIS SEASON

NBA PLAYER		
JARRETT ALLEN (CLE)		
Anthony Davis (LAL)		
Giannis Antetokounmpo (MIL)		
Victor Wembanyama (SAS)		
Joel Embiid (PHI)		

double-doubles for the 3rd consecutive season, becoming just the 3rd Cavaliers player ever to accomplish that feat. >>>

3 STRAIGHT SEASONS W/30+ DOUBLE-DOUBLES

CAVALIER	YEARS
Kevin Love	4 straight (2014-2017)
Brad Daugherty	3 straight (1990-1992)
JARRETT ALLEN	3 straight (2021-2024)

4. JARRETT ALLEN (CLE)

MR. ACCURACY: JARRETT ALLEN shot over .600 FG% for the 5th consecutive season, including a 20-21 (.952) clip over the final two games of the season (best 2-game FG% in Cavs history!).

NBA LEADERS IN FG% (2023-24)			
PLAYER	FG%		
1. Daniel Gafford (DAL)	.725		
2. Rudy Gobert (MIN)	.661		
3. Ivica Zubac (LAC)	.649		

.634

30-BALL: JARRETT ALLEN has topped the **30-PT mark** twice this season, including a career-best 33-PT, 18-REB performance in Cleveland's win over Minnesota on March 8. Allen has never had a 30-PT game prior to this season.

TURN IT UP: In Cleveland's win over Denver on Nov. 19, JARRETT ALLEN was a career-best +42, the most by any Cavalier in a single game since 2015.

HIGHEST SINGLE-GAME PLUS/MINUS By Cavs Player Since 2002–03:		
PLAYER	+/-	
1. Dion Waiters (11/15/14 vs. ATL) +45		
2. JARRETT ALLEN (11/19/23 vs. DEN) +42		
2. Timofey Mozgov (2/20/15 at WAS)	+42	
4. Cedi Osman (10/22/22 at CHI)	+41	

DOING IT ALL: In the Cavs' win at Chicago on Dec. 23, Allen became the 1st player in franchise history to tally 19+ PTS, 17+ REB, 7+ AST and 0 turnovers. The last NBA player to accomplish this feat was David Lee on March 3, 2010 (21 PTS, 18 REB, 8 AST, 0 TO).

PARE AIR: In the Cavs' win at Dallas on Dec. 27, JARRETT ALLEN put up a dominant performance, tallying 24 PTS, a season-high 23 REB (tied for 6th-most in Cavs history) and 6 AST. He became the 1st player in franchise history to record 20+ PTS, 20+ REB and 5+ AST.



- **8-8 FG IN A QUARTER:** In the Cavs' victory over Atlanta on Dec. 16, **JARRETT ALLEN** had 25 PTS and 14 REB, including a 17-point, 8-8 FG performance in the first quarter. That was the **most field goals made without a miss in** a single period by any Cavs player since LeBron James on April 11, 2008 vs. Chicago (10-10 FG in 1st Q).
 - PERFECT AGAIN: Allen also shot a perfect 8-8 FG in the first quarter vs. Milwaukee on Dec. 29, en route to a career-high 30 points (15-17, .882 FG%), 12 rebounds, six assists and two blocks in 40 minutes. He became the first player in Cavaliers history to finish a game with 15+ FGM on .850+ FG%.





THE 6TH MAN: CARIS LEVERT scored in double figures 50 times this season, including 20+ PTS 15 times, and averaged all-around numbers with 14.0 PTS, 4.1 REB, 5.1 AST and 1.12 STL in 28.8 MPG. He tied his career high with 6 double-doubles and was THE ONLY RESERVE IN THE ENTIRE NBA to average at least 13.0 PTS, 3.0 REB, 4.0 AST and 1.0 STL.



NBA PPG LEADERS OFF BENCH (2023–24)			
NBA RESERVE PPG IN GAMES OFF BENCH			
1. Malik Monk (SAC)	15.4		
2. Norman Powell (LAC)	13.8		
3. CARIS LEVERT (CLE)	13.6		
4. Bobby Portis (MIL)	13.5		

NBA APG LEADERS OFF BENCH (2023–24)			
NBA RESERVE	APG IN GAMES OFF BENCH		
1. T.J. McConnell (IND)	5.4		
2. Malik Monk (SAC)	5.1		
3. CARIS LEVERT (CLE) 4.8			

LeVert handed out 6+ AST in 9 straight games from March 6-22

NBA SPG LEADERS OFF BENCH (2023–24)		
NBA RESERVE	SPG IN GAMES OFF BENCH	
1. Dennis Smith Jr. (BKN)	1.17	
2. CARIS LEVERT (CLE)	1.09	
Jose Alvarado (NOP)	1.05	

14

LeVert's games with 10+ PTS, 5+ REB & 5+ AST off the bench (MOST IN NBA)

VERT IN THE FIRST: Against Indiana on Oct. 28, CARIS LEVERT scored 22 PTS in the opening period, which tied his most points ever in the first quarter. He also became just the 4th Cavs player in the last 20 seasons to pour in 22+ PTS in the first frame.

MOST FIRST QUARTER POINTS BY A CAVALIER SINCE 2003:		
PLAYER	1 st Q PTS	
Kevin Love (11/23/16 vs. POR)	34	
LeBron James (4/11/08 at CHI)	24	
LeBron James (2/6/10 vs. NYK)	23	
LeBron James (1/31/10 vs. LAC)	23	
Donovan Mitchell (3/31/23 vs. NYK)	23	
CARIS LEVERT (10/28/23 vs. IND)	22	
Kevin Love (11/28/17 vs. MIA)	22	

- **49 YEARS LATER:** In a win at Washington on Feb. 25, CARIS LEVERT tallied **18 PTS**, a season-high **12 REB and 8 AST**. He became just the **2**nd bench player in Cavs history to reach those marks in a single game, joining Foots Walker, who did it **49 years ago (2/23/75 vs. ATL, 18 PTS, 12 REB, 11 AST)**.
- 15 ASSISTS NIGHT: At Chicago on Feb. 28, CARIS LEVERT tallied 14 PTS, a CAREER-HIGH 15 AST, 7 REB, 2 STL and 2 BLK in 39 MIN off the bench. His 15 AST were tied for the most ever by a Cavalier off the bench (Bobby Washington on Feb. 9, 1971 vs. LAL). LeVert is also the FIRST PLAYER IN NBA HISTORY to tally at least 14 PTS, 15 AST, 7 REB, 2 STL and 2 BLK off the bench.

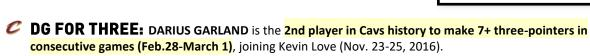
THE RETURN OF DG THE PG: DARIUS GARLAND finished the season averaging 18.0 PPG (.446 FG%, .371 3FG%), 2.7 RPG, 6.5 APG and 1.30 SPG in 33.3 MPG. He also had 19 games with 20+ PTS, 4 games with 30+ PTS and 6 double-doubles.

18.0+ PPG, 6.0+ APG, 1.3+ SPG		
2023-24 (MIN. 40 GP)		
DARIUS GARLAND (CLE) Scottie Barnes (TOR) Trae Young (AT		
DONOVAN MITCHELL (CLE) Shai Gilgeous-Alexander (OKC) Luka Doncic (DA		Luka Doncic (DAL)
Nikola Jokic (DEN) Dejounte Murray (ATL) LeBron James (LAL		

THE ONLY DI AVEDO IN THE NDA I



3FGM by Garland after the All-Star break, THE 10™-MOST IN THE NBA.



MOVING ON UP: DARIUS GARLAND (685 3FGM) has moved up to 5th on the Cavaliers' all-time 3FGM list, passing Cedi Osman (628 3FG), JR Smith (585 3FGM) and Daniel Gibson (575 3FG) this season.





MAD MAX: Newly acquisition MAX STRUS was a strong contributor this season, averaging career highs of 12.2 PTS, 4.8 REB and 4.0 AST in 32.0 MPG. He posted 5 double-doubles (1 triple-double) this season after having 2 total his first 4 NBA seasons.

	MAXIMUM EFFORT:
	MAX STRUS IS AVERAGING CAREER HIGHS IN:
The state of the s	PPG – 12.2
CLEVELAND	RPG – 4.8
	APG – 4.0
	SPG – 0.91
	BPG - 0.41
	MPG – 32.0

546
3FGM by Strus since 2021-22, the 18th-most in the NBA over that span.

- THREES ARE KNOCKING: Strus has made 168 threes this season (2nd-most on the team).
- A TRIPLE-DOUBLE: Against Charlotte on April 14, MAX STRUS (14 PTS, 10 REB, career-high 11 AST) notched the FIRST TRIPLE-DOUBLE by a Cavs player Darius Garland (11 PTS, 10 REB, 14 AST) on Jan. 12, 2022 at Utah.
- STRUS GETS LOOSE: In his first game with the Wine & Gold on Oct. 25 at Brooklyn, MAX STRUS (7 3FGM) tied the NBA record for three-pointers made in a debut with an NBA team, and finished with 27 points and a career-high 12 rebounds in 39 minutes.

MOST 3FGM BY AN NBA PLAYER IN THEIR DEBUT In NBA History:			
PLAYER 3FGM			
MAX STRUS, CLE, 10/25/23	7		
Lou Williams, HOU, 2/23/17	7		
Danny Green, LAL, 10/22/19	7		
Kyrie Irving, BKN, 10/23/19	7		
P.J. Washington Jr., CHA, 10/23/19	7		
Malik Beasley, MIN, 2/8/20	7		
Patty Mills, BKN, 10/19/21	7		

*THE PREVIOUS RECORD FOR A CAVS DEBUT WAS 6 BY J.R. BREMER ON OCT. 29, 2003 AT SACRAMENTO.

- **20-POINT QUARTER:** In a win over Toronto on Nov. 26, MAX STRUS scored all **20** of his points in the 3rd quarter, tying his career best for points in a period (12/17/21 at ORL, 20 PTS in 2nd Q).
- **C** MAX AT THE BUZZER: According to ESPN Stats and Info, MAX STRUS' 59-foot gamewinning buzzer-beater vs. Dallas on Feb. 27 was the 2nd-longest game winning buzzer beater in the three-point era (since 1979-80). Strus shot a perfect 5-5 from the three-point line in the final 3:42, including a stretch of four consecutive triples, and finished the night with 21 PTS (7-10 3FG). His game-winning shot at the buzzer was also the first by a **Cavaliers player since Larry Nance** Jr. on Dec. 18, 2018 at Indiana.







EVAN ALMIGHTY: EVAN MOBLEY averaged a near double-double with 15.7 PPG on a CAREER-HIGH .580 FG% (11th-best in NBA), a CAREER-HIGH 9.4 RPG, 3.2 APG and 1.44 BPG in 30.6 MPG. He also notched 21 double-doubles.

- ✓ MORE MOBLEY: At Indiana on Nov. 3, EVAN MOBLEY became the FIRST CAVS PLAYER EVER to tally a stat line of at least 14 PTS, 10 REB, 5 AST, 3 STL and 4 BLK in a regular season game.
- **250 SWATS: EVAN MOBLEY** recorded his 250th career block against Golden State on Nov. 5, becoming the **youngest player in franchise history to reach that mark at 22y, 140d** (previous mark was held by LeBron James at 22y, 326d).

Mobley scored
20+ PTS in a CAREERBEST 4 straight games
from March 29-April 3

FIRST 30-10 NIGHT: Against Indiana on Oct. 28, EVAN MOBLEY recorded his 1st career 30-10 game with 33 PTS, 14 REB and 3 BLK. He is the 3rd youngest Cavaliers player to post those numbers in a single game.

YOUNGEST CAVS WITH 30+ PTS, 10+ REB, 3+ BLK		ONLY CAVS PLAYERS W/A 30-10 GAME UNDER AGE 23	
PLAYER	AGE (DATE, OPPONENT, STAT LINE)	PLAYER	PLAYER
LeBron James	19y, 316d (11/10/04 vs. PHX 38 PTS, 10 REB, 3 BLK)	1. LeBron James (41 Times)	5. Zydrunas Ilgauskas (once)
LeBron James	21y, 47d (Feb. 15, 2006 at BOS 43 PTS, 12 REB, 4 BLK)	2. Cliff T. Robinson (4 Times)	6. Dave Sorenson (once)
EVAN MOBLEY	22y, 132d (10/28/23 vs. IND 33 PTS, 14 REB, 3 BLK)	3. Brad Daugherty (3 Times)	7. J.J. Hickson (once)
LeBron James	22y, 321d (11/16/07 vs. UTA 40 PTS, 10 REB, 3 BLK)	4. Carlos Boozer (2 Times)	8. EVAN MOBLEY (once)

✓ NOT SINCE SHAQ: In the Cavs win over Atlanta on Nov. 28, EVAN MOBLEY tallied 17 PTS (8-11 FG, .727), a career-high 19 REB and a gamehigh 7 BLK in 34 minutes. He became the first NBA player to post 17+ points, 19+ rebounds and 7+ blocks while shooting .700 from the field since Shaquille O'Neal in 2003-04 (31 PTS, 26 REB, 7 BLK vs. MIL on 3/21/04).

NBA PLAYERS WITH 17+ PTS, 19+ REB, 7+ BLK, .700+ FG% Since 2000										
PLAYER	GAME / STAT LINE									
EVAN MOBLEY	11/28/23 vs. ATL: 17 PTS, 19 REB, 7 BLK, 8-11 FG (.727 FG%)									
Shaquille O'Neal	3/21/04 vs. MIL: 31 PTS, 26 REB, 7 BLK, 14-16 FG (.875 FG%)									





TRIO IN TEXAS: In a win at San Antonio on Feb. 3, DONOVAN MITCHELL (31 PTS, 12-20 FG), EVAN MOBLEY (28 PTS, 11-15 FG) and JARRETT ALLEN (26 PTS, 12-18 FG) became the first trio in franchise history (regular or postseason) to finish with 25+ PTS and .600+ FG% in a single game.

FIRST TRIO IN CAVS HISTORY WITH 25+ PTS & .600 FG% IN A SINGLE GAME













MIANG'S NIGHT: In the Cavs win over Milwaukee on Nov. 17, GEORGES NIANG finished with a career-high 33 points on 13-14 (.929) shooting from the field, including 5-6 (.833) shooting from the three-point line, five rebounds, three assist and two steals in 27 minutes off the bench. His .929 FG% was tied for the highest FG% on at least 13 attempts in a single game in Cavaliers history.

82

Niang was the only Cavalier to play in every game this season and the first since Collin Sexton in 2018–19.

HIGHEST FG% IN CAVALIERS SINGLE GAME HISTORY MINIMUM 13 ATTEMPTS

PLAYER	FG%
GEORGES NIANG (11/17/24 vs. MIL)	.929 (13-14 FG)
JARRETT ALLEN (4/12/24 vs. IND)	.929 (13-14 FG)
Brad Daugherty (2/21/92 vs. SAC)	.929 (13-14 FG)
Elmore Smith (3/13/77 at ATL)	.929 (13-14 FG)

BENCH HELP: GEORGES NIANG was a solid contributor off the bench this season, averaging a CAREER-HIGH 9.4 points and a CAREER-HIGH 3.4 rebounds in 22.3 minutes.

ICE, ICE, BABY: This season, **ISAAC OKORO** averaged 9.4 PTS, 3.0 REB, 1.9 AST and 0.83 STL in 27.3 MIN. He's had several numbers go up from a season ago:

GET	TING COO	DLER		
LAST SEASON	STAT	THIS SEASON		
6.4	PPG	9.4		
2.5	RPG	3.0		
1.1	APG	*1.9		
0.74	SPG	0.83		
0.39	BPG	*0.49		
.494	FG%	.490		
.363	3FG%	*.391		
* CA	AREER H	IGH 🔧		



and a settle and	A A	以											
ICÉ COLD													
NBA PLAYER /	FG WHEN GUARDED	FG WHEN GUARDED											
GAMES PLAYED	BY OKORO	BY OTHER CAVS											
UAMES PLATED	THIS SEASON	THIS SEASON											
Damian Lillard (MIL) – 4 GP	9-34 (.265)	22-47 (.468)											
Jaylen Brown (BOS) – 3 GP	1-11 (.091)	27-46 (.587)											
Anthony Edwards (MIN) – 2 GP	5-18 (.278)	8-26 (.308)											
Paolo Banchero (ORL) – 4 GP	2-10 (.200)	33-66 (.500)											
Tyrese Maxey (PHI) – 2 GP	1-6 (.167)	28-65 (.431)											
🔰 Jayson Tatum (BOS) – 3 GP	3-8 (.375)	21-54 (.389)											
Scottie Barnes (TOR) – 3 GP	2-8 (.250)	19-38 (.500)											
CJ McCollum (NOP) – 2 GP	1-6 (.167)	9-19 (.474)											
De'Aaron Fox (SAC) – 1 GP	1-5 (.200)	18-35 (.514)											
DeMar DeRozan (CHI) – 4 GP	3-8 (.375)	23-56 (.411)											
Cam Thomas (BKN) – 4 GP	4-15 (.267)	33-64 (.516)											
(via n	ba.com/stats)												

D UP THE BEST: ISAAC OKORO was one of the team's best defenders all season long. Above is a chart (right) of several top scorers he's guarded and how they shot against Okoro this season.

BLOCKS AND STEALS: ISAAC OKORO recorded a steal in a career-high 10-straight games from Feb. 25-March 11. He also had 7 straight games with at least one steal and one block from Feb. 27-March 10, the longest such streak by Cavalier since LeBron James in 2010 (8 straight games).

ALL-DEFENSIVE TEAM WORTHY!

7

Straight games with a BLK and STL from Feb. 27–March 10, the longest by a Cavalier since LeBron James in 2010.





UNDRAFTED SPARK: Cavaliers Two-Way player and undrafted rookie **CRAIG PORTER JR.** provided a spark off the Cavs bench, **scoring in double figures 12 times** this season, including **5 straight games from Nov. 17-25.**

- FIVE STRAIGHT: CRAIG PORTER JR. scored in double figures in 5 straight games from Nov. 17-25, the first Cavs undrafted rookie to do so since 2011 (Samardo Samuels, 8 straight in Feb.-March 2011).
- **NOT DONE SINCE 2014:** In Cleveland's win over Denver on Nov. 19, **CRAIG PORTER JR.** posted a career-high 21 PTS (7-10 FG, 7-7 FT), 4 REB, 4 AST, 2 STL and 1 BLK in 25 MIN off the bench. **Porter's 21 PTS were the most by a Cavaliers undrafted rookie since March 26, 2014 when Matthew Dellavedova also scored 21 PTS at Detroit.**



DOUBLE-DIGIT STUFF: CRAIG PORTER JR. dished out a career-high 11 assists against New Orleans on Dec. 21, the 3rd-most ever by a Cavs undrafted rookie. In the win at Dallas on Dec. 27, Porter Jr. grabbed the most rebounds ever by a Cavs undrafted rookie with 12. (Elias Sports Bureau)

MOST <u>assists</u> in a regular season gam by an undrafted cavaliers rookie (all-t	MOST <u>rebounds</u> in a regular season game by an undrafted cavaliers rookie (all-time)					
UNDRAFTED CAVS ROOKIE / DATE	ASSISTS	UNDRAFTED CAVS ROOKIE / DATE	REBOUNDS			
Donald Sloan (4/8/2012 at NJN)	14	CRAIG PORTER JR. (12/27/23 at DAL)	12			
Matthew Dellavedova (4/9/2014 vs. DET)	12	Lamar Stevens (3/19/21 vs. SAS)	11			
CRAIG PORTER JR. (12/21/23 vs. NOP)	11	Five Times	10			

- SECOND CAVS UNDRAFTED ROOKIE TO THIS: CRAIG PORTER JR. is the 2nd Cavaliers undrafted rookie in the Modern Draft Era (since 1966) to score 10+ points in at least five of his first 10 career games (Henry James scored 10+ points in seven of his first 10 games in 1990-91). Porter Jr. is the first NBA player to do this since Brandon Williams in 2021-22 (seven of his first 10 games).
- on Dec. 23, CRAIG PORTER JR. became just the 3rd undrafted NBA rookie in the modern draft era to tally at least 19 PTS, 7 REB and 8 AST, joining Andre Spencer (4/21/93) and Austin Reaves (4/10/22). (Elias Sports Bureau)

19+ PTS, 7+ REB AND 8+ AST BY AN UNDRAFTED NBA ROOKIE										
IN MODERN DRAFT ERA (SINCE 1966)										
UNDRAFTED NBA ROOKIE / STAT LINE	DATE									
Andre Spencer (GSW): 24 PTS, 11 REB, 8 AST	4/21/93 vs. SAC									
Austin Reaves (LAL): 31 PTS, 16 REB, 10 AST	4/10/22 at DEN									
CRAIG PORTER JR. (CLE): 19 PTS, 7 REB, 8 AST	12/23/23 at CHI									

EXTRA ENERGY: Dating back to the 2021-22 season, the Cavs are **11-1 in overtime games**.

LONGEST OVERTIME WIN STREAKS IN NBA HISTORY										
TEAM / DATE OF OT WIN STREAK	OT WIN STREAK									
New Orleans (4/2/06-2/6/08)	13 games									
CLEVELAND (3/14/22- 12/18/23)	11 games									
Houston (3/9/14-1/10/16)	11 games									
Atlanta (4/11/95-11/26/97)	11 games									
San Antonio (11/13/79-2/8/83)	11 games									
Brooklyn (3/5/11-2/19/13)	10 games									
Milwaukee (2/26/72-11/30/74)	10 games									

CAVS	CAVS OVERTIME GAMES SINCE 2021–22													
OPPONENT	FINAL SCORE	OPPONENT	FINAL SCORE											
3/14/22 vs. LAC	W, 120-111	3/6/23 vs. BOS	W, 118-114											
3/18/22 vs. DEN	W, 119-116	11/21/23 at PHI	W, 122-119 *											
10/23/22 vs. WAS	W, 117-107	12/18/23 vs. HOU	W, 135-130 *											
10/28/22 at BOS	W, 132-123	2/28/24 at CHI	L, 123-132 (2OT)											
11/2/22 vs. BOS	W, 114-113													
11/18/22 vs. CHA	W, 132-122 (2OT)													
12/17/22 vs. DAL	W, 100-99													
1/2/23 vs. CHI	W, 145-134													
	*2-1 This	Season												





GIANT COMEBACK: In

Cleveland's 105-104 win over Boston on March 5, the Cavs trailed 93-71 with under 9 minutes remaining in the game, outscoring the Celtics 34-11 in that span and snapping Boston's 11-game win streak. The Cavs had never overcome a 22-point deficit or higher in the 4th quarter since the NBA began tracking play-by-play. Their previous biggest 4th quarter comeback since 1997-98 had been 19 PTS done five times (most recently 2/24/20 vs. Miami).

WADE'S WORLD: DEAN WADE finished with a careerhigh 23 PTS (8-11 FG, 6-9 3FG), 8 REB and 2 STL in 21 MIN off the bench in the win over Boston on March 5. He scored 20 points in the 4th

DOWN 22 IN THE 4TH Q: MARCH 5TH WIN VS. BOS

4TH Q - 8:54

CAVS 71, CELTICS 93

FINAL SCORE

CAVS 105, CELTICS 104

CAVS BIGGEST

4TH QUARTER

COMEBACK IN NBA
PLAY-BY-PLAY ERA
(SINCE 1996-97)

quarter, his most points scored in any quarter of his career.

LIKE MAX STRUS: DEAN WADE (3/5/24 vs. BOS) and MAX STRUS (2/27/24 vs. DAL) are the only players in the NBA this season to go a perfect 5-5 from three in the 4th quarter of a game this season.



DISHING IT: For the FIRST TIME IN CAVALIERS HISTORY, three Cavs players had 9+ AST in a single game, doing so in Cleveland's victory at New Orleans on March 13. DARIUS GARLAND (11 AST), CARIS LEVERT (9 AST) and SAM MERRILL (career-high 9 AST) were the first Cavs trio to dish out 9+ AST in a single game (regular and post). LeVert and Merrill were the first duo to hand out 9+ AST off the bench. As a team, the Cavs had a seasonhigh 38 AST.





JERSEY NUMBERS: Here's a breakdown of the Cavaliers' 2023-24 record by jersey.



RECENT TRANSACTIONS:

3/29/24 – The Cavaliers signed forward Marcus Morris Sr. for the remainder of the season.

3/18/24 – The Cavaliers signed forward Marcus Morris Sr. to a 10-day contract.

2/26/24 – The Cavaliers signed guard Sharife Cooper to a 10-day contract.

2/19/24 – The Cavaliers signed forward Pete Nance to a Two-Way contract.

2/14/24 – The Cavaliers converted the contract of guard Craig Porter Jr. to a standard NBA contract.

2/11/24 – The Cavaliers signed guard Zhaire Smith to a 10-day contract.

1/18/24 – The Cavaliers signed forward Pete Nance to a 10-day contract.

1/4/24 – The Cavaliers reached a buyout agreement with guard Ricky Rubio.

10/30/23 – The Cavaliers exercised the fourth-year (2024-25) contract option on Evan Mobley.

10/21/23 – The Cavaliers waived Sharife Cooper.

10/20/23 – The Cavaliers waived Pete Nance, Justin Powell and Zhaire Smith.

9/13/23 – The Cavaliers signed Sharife Cooper, Pete Nance and Justin Powell to training camp roster.

9/12/23 – The Cavaliers signed Tristan Thompson.

7/8/23 – The Cavaliers acquired center Damian Jones from the Utah Jazz in exchange for cash considerations.

7/7/23 – The Cavaliers signed forward Emoni Bates, forward Isaiah Mobley and guard Craig Porter Jr. to Two-Way contracts.

7/6/23 – The Cavaliers acquired forward Max Strus in a sign and trade agreement with the Miami Heat; as part of a trade, the Cavaliers sent a 2026 second round pick (via Los Angeles Lakers) to Miami, and traded forwards Cedi Osman and Lamar Stevens as well as Cleveland's own 2030 second round pick to San Antonio; the Cavaliers also signed forward Georges Niang and guard Ty Jerome, and re-signed guard Caris LeVert to a multi-year contract.

6/23/23 – The Cavaliers selected forward Emoni Bates from Eastern Michigan University with the 49th overall pick in the 2023 NBA Draft.





CAVALIERS OFF THE COURT NOTES

CAVS IN PARIS, FRANCE | 2024 NBA PARIS GAME





CLEVELAND CAVALIERS | SPECIAL OLYMPICS

_The Cavaliers have partnered closely with Special Olympics France, Special Olympics Brazil, and Special Olympics Ohio to help increase youth access to sports worldwide The Cavs hosted a Special Olympics event while in Paris, France in January.

CLEVELAND CAVALIERS CENTER TRISTAN THOMPSON ANNOUNCED AS SPECIAL OLYMPICS GLOBAL AMBASSADOR:



On January 9th, the Cavaliers and Special Olympics International announced Cavaliers player Tristan Thompson as the Special Olympics' newest Global Ambassador. "I'm excited and honored to partner with Special Olympics," said Thompson, whose brother Amari was born with disabilities. "This is a

great opportunity to support an amazing organization, but also use my platform and voice to help support athletes with intellectual disabilities. As a Global Ambassador, I will help inspire others to be more inclusive and take action to help change the stereotypes that exist for people with disabilities." As a Special Olympics Global Ambassador, Thompson will leverage his global platform and personal experiences to help promote inclusion through sport. He will also work



with local and global entities through activations established by Special Olympics worldwide.

Thompson kicked off his ambassadorship with a week of inclusion-focused events with the Cleveland Cavaliers and Special Olympics France to celebrate the NBA Paris Game 2024. Thompson and the Cavaliers hosted 40 Special Olympics France athletes from IME Les Glycines Glycines (a specialized school for students with intellectual disabilities) for a basketball clinic at Palais des Sports Marcel-Cerdan.



EIFFEL TOWER VISIT: The Cleveland Cavaliers visited the world-famous Eiffel Tower during their trip to Paris, France for the 2024 NBA Paris Game. It was the 3rd time in Cavaliers franchise history that the team has made an international trip outside of Canada (Brazil in 2014 and China is 2007) and the first time for a regular season game.

CAVALIERS ASSISTANT COACH DAN GERIOT: As part of the 2024 NBA Paris Game, Cavaliers assistant coach Dan Geriot helped kick off the festivities by hosting a coaching clinic in Paris, France in partnership with Jr. NBA.

This was a part of the largest Jr. NBA week ever, reaching nearly 4,000 youth, coaches and referees from across Paris and parts of Europe and the Middle East through a series of clinics and workshops.







CAVALIERS SEASON OF GIVING:



BIGGER THAN BASKETBALL PROGRAM PRESENTED BY CLEVELAND-CLIFFS: In

celebration of community and basketball, the Cleveland Cavaliers, Cleveland-Cliffs and Cavs point guard Darius Garland welcomed members of the Boys & Girls Club of Northeast Ohio's Keystone and Torch Clubs to Rocket Mortgage FieldHouse on November 29th for their season-long commitment to the Bigger Than Basketball Leaders program. Students were provided with Cavs giveaway items to help show off their Bigger Than Basketball pride. Representatives from each organization spoke to the participating students about the importance of philanthropy and leadership.



This year's students were asked to create, develop and execute a community-focused group project that supports the values that the Boys and Girls Club of Northeast Ohio works to uphold. The student-led groups were tasked with designing initiatives that best nurture hope, foster inclusivity, and build bridges within their community. Darius Garland spoke about his personal leadership journey and visited each group of students to learn more about their ongoing community projects. "Leadership as a basketball player is picking people up, encouraging your peers

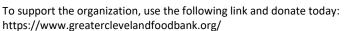
and leading by example", said Garland. "Leadership is something that I had to learn and something that I am working on every day. I have learned leadership from my teammates and by finding the right mentors throughout my career." The Bigger Than Basketball, launched in the 2022-2023 season, focuses on providing resources for underserved youth in the Northeast Ohio community by teaming up with local agencies to help identify specific needs, such as clothing, food security and recreation.

CARIS LEVERT PARTNERED WITH "PROJECT ACT" FOR THANKSGIVING DINNER GIVEAWAY:

On November 23rd, Cavaliers guard Caris LeVert partnered with "Project ACT" to support students in the Cleveland school system who are currently being housed temporarily by other families. LeVert and his family helped provide Thanksgiving dinner for the students and families from a local Cleveland Giant Eagle grocery store. LeVert is a native of Columbus, Ohio and has family in the Cleveland community. He and his family pledged to give back to his home state of Ohio during the holidays.



GREATER CLEVELAND FOODBANK: On November 27th, a group of Cavaliers coaches and staff members volunteered at the Greater Cleveland Foodbank. They assisted in packing boxes and organizing food for the organization during the busy holiday season. The Greater Cleveland Food Bank is the largest relief organization in Northeast Ohio having served over 400,000 people in nearby counties.





RHYMES WITH REASON PROGRAM LAUNCH – GEORGES NIANG: The Cleveland Cavaliers and Rhymes with Reason, the educational platform designed to help students build literacy and vocabulary skills through popular music, have launched the innovative technology program at the first of four Northeast Ohio schools and after school programs. Started in 2017 by Austin Martin, Rhymes with Reason is designed to build confidence by ensuring academic excellence is within reach through the music and culture the students know and love. On Nov. 29, Rhymes with Reason was introduced at Cleveland's E Prep Cliffs, with an assist from Cavs in-arena host Ahmaad Crump, DJ Steph Floss and special guest Cavs small forward George Niang.

Niang assisted Austin, the Founder & CEO of Rhymes with Reason, with going through a lesson with the students where they learned the definition of five words from popular songs. After the lesson, they helped



with an interactive activity where the students worked in groups and were challenged to use three of the five words they learned to write a rap verse.

Each group then performed their verse and Georges and Austin voted on a winner







"THANKFOR FOR ALL" THANKSGIVING MEAL SERVED AT ROCKET MORTGAGE FIELDHOUSE: On November 7th, Cavs players Evan Mobley, Tristan Thompson and Isaac Okoro as well as staff from the Cavaliers had the opportunity to serve Thanksgiving Dinner to a group of 150 people from Cleveland Metropolitan School District's Project ACT. Project ACT provides direct instructional and support services to children and youth residing in temporary emergency shelters, transitional housing and doubled-up students staying with other families.

JARRETT ALLEN MEALS & MATH: Following the Cavs win on November 17th vs. Detroit, Jarrett Allen welcomed 20 students from a local school to celebrate the Thanksgiving holiday. Prior to the game, Allen challenged the students with several math problems pertaining to basketball and asked them to create a budget and shopping list for their Thanksgiving meal. After reviewing their answers to the math problems and making sure they stayed within budget for their shopping lists, Allen surprised each student with a bag full of swag and a gift card to Giant Eagle to complete their shopping for Thanksgiving dinner.

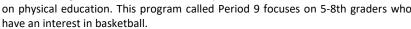
DONOVAN MITCHELL | ADIDAS | SPIDA CARES:

DONOVAN MITCHELL AND DICKS SPORTING GOODS:

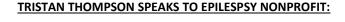
To celebrate the release of Donovan Mitchell's newest shoe, The D.O.N. Issue 5, Mitchell put on an event with 100 local Cleveland middle school and high school students (4 middles schools from the ClevelandMetro School District and Warrensville Heights High School) at an area Dick's Sporting Goods, providing aspiring youth passionate about basketball to experience a mock "Media Day." Attendees had the opportunity to interact with Donovan Mitchell and Ahmaad Crump, the official voice of the Cleveland Cavs, to feel like a



professional athlete for the day. Students also were able to experience various elements such as a photo booth, "media" interview, and meet & greet with Donovan. All attendees received a brand new pair of The D.O.N. Issue 5. the Cavs Youth Academy also teamed up with the area middle and high schools to create an extra period to focus









During a game day in the month of November, Cavaliers center Tristan Thompson spoke to a non-profit called "Empowering Epilespsy". An organization that is a caring community that allows people with epilepsy and their families to find proactive ways to manage their seizures and take charge of their lives. Tristan shared his brother's story and what it means to him and his family to have this community's support. November was Epilepsy Awareness Month.

To learn more about Empowering Epilepsy, visit empoweringepilepsy.org.







#31 Jarrett Allen

Center • 6-11 • 248lbs • 04/21/1998 • Texas/USA

7th Year Pro

PERSONAL: Is the son of Leonard and Cheryl Allen...has one older brother, Leonard II...father, Leonard, played basketball at San Diego State (1982-85); he was selected by the Dallas Mavericks in the third round of the 1985 NBA Draft (50th overall pick) and played professionally in Europe...won a gold medal with the USA U18 National Team at the FIBA Americas U18 Championship in July 2016 in Valdivia, Chile...attended St. Stephen's Episcopal HS in Austin, Texas...is interested in computers.

	GP	GS	PPG	RPG	APG	SPG	BPG	MPG	FG%	3FG%	FT%	
2023-24	77	77	16.5	10.5	2.7	0.69	1.05	31.7	.634	.000	.742	
Career	486 421		12.7	9.1	1.6	0.60	1.30	28.2	.630 .171		.711	
	POINTS				REB	AST	BLK	STL				
	10+		20+	30+	10+	10+	3+	3+	DBL-D	BL TI	PL-DBL	
2023-24	70		22	2	45		7	3	42			
Career	334	1	71	2	224		63	9	189		-	
ECENT GAMES												
OPPONENT	.s ∣w/i l	MIN	FG-A	3P-A	FT-A	OR I	OR TR	A P	F ST	TO BS	PTS	

RECENT GAMES	ECENT GAMES														
OPPONENT	W/L	MIN	FG-A	3P-A	FT-A	OR	DR	TR	Α	PF	ST	TO	BS	PTS	
4/14 vs. CHA	L	22:34	7-7	0-0	0-0	1	6	7	2	1	2	3	0	14	
4/12 vs. IND	W	38:06	13-14	0-0	3-8	3	10	13	3	2	0	2	0	29	
4/10 vs. MEM	W	33:37	7-13	0-1	2-2	6	4	10	5	1	0	1	3	16	
4/7 at LAC	L	34:47	6-12	0-0	5-5	2	8	10	1	1	1	1	1	17	
4/6 at LAL	L	33:45	6-12	0-0	0-0	5	7	12	3	2	1	1	0	12	

Injury List — Missed 5 games due to Left Ankle; Bone Bruise (10/25, 10/27, 10/28, 10/31, 11/1)

	2023-24 HIGHS	CAREER HIGHS
PTS	33 vs. MIN 3/8/24	33 vs. MIN 3/8/24
FGM	15 vs. MIL 12/29/23	15 vs. MIL 12/29/23
FGA	20 2 times	20 3 times
3FGM		2 at DET 10/17/18
3FGA	1 6 times	3 2 times
FTM	15 vs. MIN 3/8/24	15 vs. MIN 3/8/24
FTA	21 vs. MIN 3/8/24	21 vs. MIN 3/8/24
OREB	9 at DAL 12/27/23	11 at CHA 2/4/22
DREB	18 vs. MIA 3/20/24	18 2 times
TREB	23 at DAL 12/27/23	24 at HOU 1/16/19
ASTS	7 2 times	8 vs. SAC 8/7/20
STLS	3 3 times	3 9 times
BLKS	5 vs. DET 11/17/23	6 2 times
MINS	46 vs. MIN 3/8/24	46 vs. MIN 3/8/24

NOTES:

2023-24: Appeared in 77 games this season (all starts) for Cleveland. Averaged 16.5 PPG (career-high), 10.5 RPG, 2.7 APG (career-high) and 1.05 BPG in 31.7 MPG. Finished with a career-high 42 double-doubles. Scored 10+ PTS in 70 games, 20+ PTS in 22 games and 30+ PTS in two games. Recorded 10+ rebounds in 45 games.

- Recorded his 42nd double-double of the season with 29 points on 13-14 (.929) shooting from the field, a game-high 13 rebounds and three assists in 38 minutes on April 12th vs. IND. Allen's 13-14 (.929) shooting from the field tied the single-game record for highest FG% on 13 attempts or more (Georges Niang, 13-14 on 1/17/24 vs. MIL, Brad Daugherty, 13-14 on 2/21/92 vs. SAC and Elmore Smith, 13-14 on 3/13/77 at ATL).
- 🛡 Finished with 25 PTS on 10-13 (.769) shooting from the field, 20 REB and 3 AST in 39 MIN on March 20 vs. MIA. It was his 5th career 20-20 game (3rd as a member of the Cavaliers).
- Recorded his 31st double-double of the season (third straight) with a career-high 33 points, a game-high 18 rebounds, three assists, two steals and two blocks in 46 minutes on March 8 vs. MIN.
- From Dec. 23 to Jan. 20, Allen averaged 18.6 PPG on .624 FG%, 14.1 RPG, 3.8 APG, 1.38 BPG and 1.07 SPG in 32.9 MPG and recorded a career-long 16-consectuive double-doubles, marking the Cavaliers franchise record for consecutive double-doubles.
- Recorded his eighth double-double of the season with a career-high 30 points on 15-17 (.882) shooting from the field, a team-high 12 rebounds, six assists and two blocks in 40 minutes on Dec. 28 vs. MIL. Allen's 16 points on 8-8 FG in the 1st Q tonight tied his career high for most field goals made without a miss in a period (8-8 FG in 1Q vs ATL on 12/26/23). He is also the first player in Cavaliers history to finish a game with 15+ FGM on .850+ FG%.
- Finished with his 7th double-double of the season with 24 PTS, a game-high 23 REB, 6 AST and 2 STL in 35 MIN on Dec 27 at DAL. It was Allen's 5th career game with 20+ REB and 4th game of his career with 20+ PTS and 20+ REB. His 23 rebounds in the win were the 6th-most in Cavs history. Allen was the first Cavs player in team history to finish a game with 20+ PTS, 20+ REB and 5+ AST.
- Recorded his fifth double-double of the season with a team-high 25 points on 12-14 (.857) shooting from the field, a season-high tying 14 rebounds, two steals and one block in 35 minutes on Dec. 16 vs. Atlanta. Allen's 21 points in the opening half were the second-most points in any half of his career. He scored 17 of his 25 points in the first quarter, shooting a perfect 8-8 from the field which is the most field goals made without a miss in a single period since LeBron James on April 11, 2008 vs. Chicago (10-10 FG in 1st Q).
- Finished with 15 points, five rebounds, five assists and one steal in 29 minutes on Nov. 19 vs DEN. Allen reached 5,000 points for his NBA career in the win with his basket at the 10:04 mark of the 3rd quarter. He was also a game-high +42, the highest +/- mark by a Cavs player since February 20, 2015 (Timofey Mozgov, +42 at Washington).



Rookie





#21 Emoni Bates

Forward • 6-9 • 190lbs • 01/28/2004 • Eastern Michigan University/USA

PERSONAL: Son of Edith and Elgin "E.J." Bates...his father E.J. played Division II basketball for Kentucky Wesleyan and played professionally for five years in Germany and Switzerland...E.J. manages the basketball training organization called "Bates Fundamentals" and coaches it affiliated AAU team out of Ypsilanti, Michigan...was named Gatorade National Player of the Year as a Sophomore in 2020, becoming the first sophomore to win the boys award in the awards history.

	GP	GS	PPG	RPG	APG	SPG		MP		FG%		G%	FT%		2023-24 HIGHS	CAREER HIGHS						
2023-24	15	0	2.7	0.9	0.7	0.07		8.9		.306		803	.250	PTS	9 2 times	9 2 times						
Career	15	0	2.7	0.9	0.7	0.07	0.13	8.9)	.306 .30		.306 .30		.306 .30		.306 .30		803	.250	FGM	3 4 times	3 4 times
	POIN		00.	00.	REB	AST	BLK	STL		221 221		DDI DDI		TD	, DDI	FGA	12 vs. CHA 4/14/24	12 vs. CHA 4/14/24				
2023-24	10		20+	30+	10+	10+	3+	3+		DBL-E	JRL	IP	L-DBL	3FGM	3 at MIA 3/24/24	3 at MIA 3/24/24						
Career																;		3FGA	5 3 times	5 3 times		
														FTM	1 vs. NYK 10/31/23	1 vs. NYK 10/31/23						
RECENT GAMES		BAIN	FO A	L an A	LETA	l on l	DD T		DE	LOT	I TO	l ne	DTC	FTA	2 2 times	2 2 times						
OPPONENT 4/14 vs. CHA	W/L	MIN 29:25	FG-A 3-12		FT-A 0-0	OR 0	DR TF	A 3	PF	ST	TO	BS 0	PTS 7	OREB	1 vs. NYK 10/31/23	1 vs. NYK 10/31/23						
4/12 vs. IND	W	23.23	J-12	1-5	0-0		3 3		0					DREB	5 vs. NYK 10/31/23	5 vs. NYK 10/31/23						
4/10 vs. MEM	W	1:50	0-0	0-0	0-0	0	0 0	0	0	0	0	0	0	TREB	6 vs. NYK 10/31/23	6 vs. NYK 10/31/23						
4/7 at LAC	L				lna	ctive - (3 League	wo-Wa	ıy			1		ASTS	3 2 times	3 2 times						
4/6 at LAL											STLS	1 vs. MIA 11/22/23	1 vs. MIA 11/22/23									
I - GLTW — 49 or	the sea	ason.												BLKS	1 2 times	1 2 times						
NOTES:														MINS	29 vs. CHA 4/14/24	29 vs. CHA 4/14/24						

NOTES:

2023-24: Appeared in 15 games this season for Cleveland and averaged 2.7 PPG in 8.9 MPG.

Finished with a career-high tying nine points, including shooting 3-4 (.750) from the three-point line in 11 minutes off the bench on March 24 at MIA.

- Recorded a career-high tying nine points, a career-high six rebounds and one block in 23 minutes off the bench on Oct. 31 vs. NYK, including making two three-pointers.
- 🔻 Tallied a G-League career-high 38 PTS, including 8-15 (.533) shooting from beyond the arc, 6 REB, 4 AST and 2 STL on Jan. 6 vs. Santa Cruz.
- Recorded a game-high 29 points, including 7-12 (.583) shooting from three-point range, six rebounds, one steal and one block in 35 min in his first game with the Cleveland Charge on Nov 10. Bates recorded 29 PTS, 2 STL and 4 BLK in 35 MIN on Nov. 24 at Motor City.
- 🔻 Played for the Cavs in the 2023 NBA Summer League in Las Vegas, helping the Cavaliers win their first Summer League Championship.

48 vs. CHA 11/18/22





#10 Darius Garland

Guard • 6-1 • 186lbs • 01/26/2000 • Vanderbilt/USA

5th Year Pro

PERSONAL: Father, Winston, played seven NBA seasons...both of his grandfathers served in the U.S. Army....played on AAU team Bradley Beal Elite and has developed relationship with Wizards All-Star Beal...averaged 28.6 points and shot 59.7 percent as a senior for Brentwood Academy...won a record-tying four state championships...second player in Tennessee history to win three consecutive Mr. Basketball awards, joining Brandan Wright.

	GF	GO	FFG	KFG	AFG	or c			IFG	FG%		J 70	F170		2023-24 HIGHS	CAREER HIGHS
2023-24	57	57	18.0	2.7	6.5	1.30			33.3	.446	_	71	.834	PTS	36 at ORL 12/11/23	51 vs. MIN 11/13/22
Career	307	303	18.4	2.6	6.7	1.16	0.1	1 3	33.8	.448	.3	84	.864	FGM	13 vs. MIN 3/8/24	16 2 times
	POIN	TS			REB	AST	BLK	S	TL					FGA	26 vs. MIN 3/8/24	31 vs. MIN 11/13/22
	10-		20+	30+	10+	10+	3+		}+	DBL-D	BL	TPL	DBL	3FGM	8 at DET 3/1/24	10 vs. MIN 11/13/22
2023-24	50		19	4		6			6	6						
Career	27	5	126	20	1	60		3	30	60			1	3FGA	14 at CHI 2/28/24	15 vs. MIN 11/13/22
ECENT CAME														FTM	12 vs. GSW 11/5/23	15 at MIA 3/11/22
RECENT GAMES OPPONENT	o W/L	MIN	FG-A	20.4	FT-A	OR	DR	TD A	PF	ST	то	De	PTS	FTA	13 vs. GSW 11/5/23	16 at MIA 3/11/22
4/14 vs. CHA	VV/L	IVIIIN	FG-A	JP-A	ГІ-А		ctive - In	TR A	\ Pr	ं ।	10	DO	PIS	OREB	4 at IND 3/18/24	4 at IND 3/18/24
4/12 vs. IND	W	28:38	6-11	4-5	0-0	0	2	2 4	. 0	0	4	0	16	DREB	6 2 times	10 at UTA 1/12/22
4/10 vs. MEM	W	30:41	5-13	2-9	4-5	0	6	6 9	2	0	3	1	16	TREB	6 5 times	10 at UTA 1/12/22
4/7 at LAC	L	40:07	10-22	4-8	4-5	2	3	5 8	1	5	5	0	28	ASTS	12 2 times	19 at PHI 3/4/22
4/6 at LAL	L	34:55	11-25	4-9	0-0	1	1	2 2	. 1	5	1	0	26	STLS	5 3 times	5 4 times
njury List — Mis	sed 4 ga	ames du	ue to Left	Hamstrin	g; Strain	(10/27,	10/28, 1	0/31, 11	1/1); M	issed 2 g	ames	due to	Neck;	BLKS	1 7 times	2 vs. TOR 2/26/23

Injury List — Missed 4 games due to Left Hamstring; Strain (10/27, 10/28, 10/31, 11/1); Missed 2 games due to Neck; Strain (11/15, 11/26); Missed 19 games due to Jaw; Fracture (12/16, 12/18, 12/20, 12/21, 12/23, 12/27, 12/29, 1/1, 1/3, 1/5, 1/7, 1/11, 1/15, 1/17, 1/20, 1/22, 1/24, 1/26, 1/29); Missed 1 game due to Low Back; Contusion (4/14)

NOTES:

2023-24: Appeared in 57 games this season (all starts) for Cleveland. Averaged 18.0 PPG, 6.5 APG, 2.7 RPG and 1.30 SPG in 33.4 MPG. Recorded 6 double-doubles on the season. Scored 10+ PTS in 50 games, 20+ PTS in 19 games and 30+ PTS in four games. He dished out 10+ assists in six games this season.

MINS

44 vs. MIN 3/8/24

- Finished with a team-high 26 points, including 4-9 (.444) shooting from beyond the arc, two assists, two rebounds and a career-high tying five steals in 35 minutes on April 6 at L.A. Lakers. It was the 3rd time in his career recording 5 steals in a game. He became the 6th Cavalier in team history to have multiple games with 25+ PTS and 5+ STL before their 25th birthday (Garland recorded 41 PTS, 5 STL on Nov. 18, 2022 vs. Charlotte in 2 OT).
- Recorded his 4th double-double of the season with 15 points and 10 assists on March 25 vs. CHA.
- Finished with a team-high 30 points on 10-17 (.588) shooting from the field, including 7-10 (.700) from the three-point line, five assists, two rebounds and one steal in 36 minutes of play on March 11 vs. Phoenix. Garland scored 21 of his 30 points in the first quarter marking the most points in an opening quarter in his NBA career. His 21 points in the first quarter also tied his second highest scoring quarter of his career
- Finished with a game-high tying 34 points on 13-26 (.500), a game-high tying eight assists and four rebounds in 44 minutes on March 8 vs. MIN.
- Tallied 29 points, including 8-12 (.667) shooting from the three-point line, five rebounds, four assists and one steal in 36 minutes on March 1 at DET. His 8 triples were a season-high and it was the 2nd-most triples he has made in any game of his career (10 3FM on Nov. 13, 2022 vs. MIN). Garland made 6 of his triples in the 2nd quarter, tying his career-high for 3-pointers made in any quarter (6 3FGM in the 4th quarter on Nov. 13, 2022 vs. MIN).
- 🔻 Contributed his 1st double-double of the season with 18 points on 6-12 (.500) shooting from the field, 10 assists, two rebounds and one steal in 37 minutes on Feb. 22 vs. ORL.
- 🦁 Recorded a season-high 36 PTS, including 11-12 (.916) shooting from the free-throw line, 6 REB, 5 AST and 2 STL in 39 MIN on Dec. 11 at ORL.
- Finished with 26 points on 10-18 (.556) shooting from the field, nine assists (zero turnovers) and three rebounds in 40 minutes on Dec. 6th vs. ORL.
- 💗 Contributed a season-high 26 points on 10-16 (.625) shooting from the field, a team-high six assists, three rebounds, one steal and one block in 33 minutes of play on Nov. 19 vs. DEN.
- Recorded 24 points, seven assists and three rebounds on Nov. 5 vs. GSW.
- This countries on Nov. 17 vs. DET. % Chipped in a game-high 28 points on 10-19 (.526) shooting from the field, three rebounds and three assists in 34 minutes on Nov. 17 vs. DET.
- 🔻 Tallied 32 points, including 10-11 (.909) shooting from the free throw line, eight assists, five rebounds and three steals in 43 minutes in an overtime win on Nov. 21 at PHI.







#2 Ty Jerome

Guard • 6-5 • 200lbs • 07/08/1997 • Virginia/USA

5th Year Pro

PERSONAL: Both of his parents played college basketball... his mother Melanie Walker played at Brandeis and his father, Mark Jerome, played at Lafayette...has two brothers, Kobe Jerome and John Recupero, and two sisters, Maya Recupero and Olivia Jerome...the best moment of his basketball career so far is winning the national championship in 2019...lists Blank Space by Taylor Swift as his guilty pleasure song...just the Two of Us by Will Smith is one song he can sing by heart...entourage is his comfort television show...his favorite athletes all time are Kobe Bryant, Steve Nash and Tom

GP	GS	PPG	RPG	APG	SPG	BPG	MPG	FG%	3FG%	FT%
2	0	2.0	0.5	1.5	0.00	0.00	7.4	.500	.000	.000
159	7	7.0	1.8	2.6	0.55	0.12	17.3	.421	.352	.826
POIN'	TS			REB	AST	BLK	STL			
10+		20+	30+	10+	10+	3+	3+	DBL-D	BL T	PL-DBL
52		6					4			
	2 159 POIN 10+	2 0 159 7 POINTS 10+	2 0 2.0 159 7 7.0 POINTS 10+ 20+ 	2 0 2.0 0.5 159 7 7.0 1.8 POINTS 10+ 20+ 30+ 	2 0 2.0 0.5 1.5 159 7 7.0 1.8 2.6 POINTS REB 10+ 20+ 30+ 10+	2 0 2.0 0.5 1.5 0.00 159 7 7.0 1.8 2.6 0.55 POINTS REB AST 10+ 20+ 30+ 10+ 10+ 	2 0 2.0 0.5 1.5 0.00 0.00 159 7 7.0 1.8 2.6 0.55 0.12 POINTS REB AST BLK 10+ 20+ 30+ 10+ 10+ 3+	2 0 2.0 0.5 1.5 0.00 0.00 7.4 159 7 7.0 1.8 2.6 0.55 0.12 17.3 POINTS REB AST BLK STL 10+ 20+ 30+ 10+ 10+ 3+ 3+	2 0 2.0 0.5 1.5 0.00 0.00 7.4 .500 159 7 7.0 1.8 2.6 0.55 0.12 17.3 .421 POINTS 10+ 20+ 30+ 10+ 10+ 3+ 3+ DBL-DI	2 0 2.0 0.5 1.5 0.00 0.00 7.4 .500 .000 159 7 7.0 1.8 2.6 0.55 0.12 17.3 .421 .352 POINTS REB AST BLK STL 10+ 20+ 30+ 10+ 10+ 3+ 3+ DBL-DBL T

RECENT GAMES	S													
OPPONENT	W/L	MIN	FG-A	3P-A	FT-A	OR	DR	TR	Α	PF	ST	TO	BS	PTS
4/14 vs. CHA	L					In	active	- Injury						
4/12 vs. IND	W					In	active	- Injury						
4/10 vs. MEM	W					In	active	- Injury						
4/7 at LAC	L					In	active	- Injury						
4/6 at LAL	L					In	active	- Injury	,					
1 1 11 4 10	1 40			1 4 4 11	<u> </u>	40.00	40/04	4414	410	4415 4	410 4		4140 4	4145

Injury List — Missed 40 games due to Right Ankle; Sprain (10/28, 10/31, 11/1, 11/3, 11/5, 11/8, 11/11, 11/13, 11/15, 11/17, 11/19, 11/21, 11/22, 11/25, 11/26, 11/28, 11/30, 12/2, 12/6, 12/8, 12/11, 12/12, 12/14, 12/16, 12/18, 12/20, 12/21, 12/23, 12/27, 12/29, 1/3, 1/5, 1/7, 1/11, 1/15, 1/17, 1/20, 1/22, 1/24, 1/26); Missed 33 games due to Right Ankle; Surgery (1/29, 1/31, 2/1, 2/3, 2/5, 2/7, 2/8, 2/12, 2/14, 2/22, 2/25, 2/27, 2/28, 3/1, 3/3, 3/5, 3/6, 3/8, 3/10, 3/11, 3/20, 3/24, 3/25, 3/27, 3/29, 3/31, 4/2, 4/3, 4/6, 4/7, 4/10, 4/12, 4/14); Missed 1 game due to RT Ankle Surgery (2/23); Missed 1 game due to Right Ankle Surgery (3/18)

	2023-24 HIGHS	CAREER HIGHS
PTS	2 2 times	24 at PHX 12/29/21
FGM	1 2 times	9 3 times
FGA	3 vs. OKC 10/27/23	22 at PHX 12/29/21
3FGM		6 at ATL 3/18/21
3FGA	1 vs. OKC 10/27/23	12 vs. TOR 2/9/22
FTM		5 3 times
FTA		7 at LAL 2/10/20
OREB	1 vs. OKC 10/27/23	5 at PHX 12/29/21
DREB		7 vs. UTA 12/28/22
TREB	1 vs. OKC 10/27/23	8 at PHX 12/29/21
ASTS	3 vs. OKC 10/27/23	8 2 times
STLS		3 4 times
BLKS		2 2 times
MINS	9 vs. OKC 10/27/23	41 at CLE 1/20/23
	FGM FGA 3FGM 3FGA FTM FTA OREB DREB TREB ASTS STLS BLKS	PTS 2 2 times FGM 1 2 times FGA 3 vs. OKC 10/27/23 3FGM 3FGA 1 vs. OKC 10/27/23 FTM FTA OREB 1 vs. OKC 10/27/23 DREB TREB 1 vs. OKC 10/27/23 ASTS 3 vs. OKC 10/27/23 STLS BLKS

NOTES:

2023-24: Appeared in two games for the Cavaliers during the 2023-24 regular season.

2022-23: Appeared in 45 games (two starts) for the Golden State Warriors, averaging 6.9 points and 3.0 assists in 18.1 minutes and shooting .389 from three-point range (35-90).

Recorded 10 or more points in 11 contests and 20 or more points in two games, including a season-high 22 points on 9-13 (.692) shooting from the field, including 3-4 (.750) shooting from beyond the arc, eight assists, one steal and one block in 41 minutes on Jan. 20 at Rocket Mortgage FieldHouse.

Jerome shot a career-best 38-41 (.927) from the free throw line during the season.



#30 Damian Jones

Center • 7-0 • 245lbs • 06/30/1995 • Vanderbilt/USA

8th Year Pro

PERSONAL: Born in Baton Rouge, LA on June 30, 1995...full name is Damian William Jones...son of David and Dana Jones...had two brothers, Darian and Darryl...at Vanderbilt, was an Engineering Science major with a concentration in corporate strategy and a minor in engineering managment...held an internship at Exxon while in high school...won back-to-back Louisiana state championships as a junior and senior at Scotlandville Magnet High School in Baton Rouge, where he was named the state's 5A Player of the Year as a senior.

2023-24	39	0	2.7	1.6	0.4	0.18	3	0.33	6.9	9	.597	.2	14	.857
Career	279	75	4.9	3.1	0.7	0.33	3	0.65	13.	5	.656	.3	51	.715
	POIN	ITS			REB	AST	В	lK.	STL					
	10	+	20+	30+	10+	10+		3+	3+		DBL-D	BL	TPL	-DBL
2023-24	1							1						
Career	42	2	4		6			12	2		4			-
RECENT GAMES	RECENT GAMES													
OPPONENT	W/L	MIN	FG-A	3P-A	FT-A	OR	DR	TR	Α	PF	ST	TO	BS	PTS
4/14 vs. CHA	L	12:00	2-4	1-2	0-0	0	0	0	0	1	0	0	0	5

RECENT GAMES	S													
OPPONENT	W/L	MIN	FG-A	3P-A	FT-A	OR	DR	TR	Α	PF	ST	TO	BS	PTS
4/14 vs. CHA	L	12:00	2-4	1-2	0-0	0	0	0	0	1	0	0	0	5
4/12 vs. IND	W													
4/10 vs. MEM	W	1:35	0-0	0-0	0-0	0	0	0	0	0	0	0	0	0
4/7 at LAC	L													
4/6 at LAL	L	1:33	0-0	0-0	0-0	0	0	0	0	0	0	0	0	0

GP	GS	PPG	RPG	APG	SPG	BPG		-		BFG%	FT%		2023-24 HIGHS	CAREER HIGHS
39	0	2.7	1.6	0.4	0.18	0.33	6.9			.214	.857	PTS	14 at NOP 3/13/24	24 at HOU 3/30/22
279	75	4.9	3.1	0.7	0.33	0.65	13.	5 .65	6	.351	.715	FGM	7 at NOP 3/13/24	9 4 times
POIN	TS			REB	AST	BLK	STL					FGA	8 at NOP 3/13/24	15 vs. SAS 12/19/21
10-	+	20+	30+	10+	10+	3+	3+	DB	L-DBL	TPI	L-DBL	3FGM	1 3 times	3 vs. LAL 4/4/23
1						1						3FGA	2 5 times	3 2 times
42		4		6		12	2		4			FTM	3 2 times	7 2 times
6												FTA	4 vs. BKN 3/10/24	9 2 times
W/L	MIN	FG-A	3P-A	FT-A	OR	DR TI	₹ A	PF S	T TO) BS	PTS			
L	12:00	2-4	1-2	0-0	0	0 0	0	1 (0 0	0	5	OREB	3 2 times	6 vs. MIL 3/24/23
W				•						'		DREB	5 at NOP 3/13/24	14 at HOU 4/1/22
W	1:35	0-0	0-0	0-0	0	0 0	0	0 (0 0	0	0	TREB	7 at MIL 1/26/24	17 at HOU 4/1/22
L										Ţ,		ASTS	2 3 times	5 5 times
L	1:33	0-0	0-0	0-0	0	0 0	0	0 (0 0	0	0	STLS	2 vs. BKN 3/10/24	4 2 times
												BLKS	3 at MEM 2/1/24	6 at HOU 4/1/22
												MINS	21 at NOP 3/13/24	37 vs. DEN 3/9/22

- 2023-24: Appeared in 39 games this season for Cleveland. Averaged 2.7 PPG and 1.6 RPG in 6.9 MPG.
- 🛡 Recorded a season-high 14 points on 7-8 (.875) shooting from the field, six rebounds and one steal in 21 minutes off the bench on March 13 at New Orleans.
- Tallied seven points, six rebounds and three blocks in 15 MIN off the bench on Feb. 1 at MEM.
- 🔻 2022-23: Appeared in 41 games (one start) for the Los Angeles Lakers and the Utah Jazz, averaging 3.5 points and 3.0 rebounds in 11.6 minutes.
- 🛡 Tallied three games of 10 or more points including a season-high 16 points and eight rebounds in 32 minutes on April 4 vs. L.A. Lakers. Grabbed a season-high 10 rebounds on Dec. 7, 2022 at TOR.
- 🛡 Finished the season shooting a .640 field goal percentage, ranking 16th in the NBA for field goal percentage (min 40 games played)...it was his fifth straight season shooting .640 or better from the field.







#3 Caris LeVert

Guard • 6-6 • 205lbs • 08/25/1994 • Michigan/USA

8th Year Pro

PERSONAL: Mother is Kim LeVert...Has a brother, Darryl...would like to become a basketball coach after his playing career is over...played football and tennis growing up, in addition to basketball...favorite restaurant is Chipotle...Lists He Got Game as his favorite movie and Power as his favorite television show...Allen Iverson was his favorite basketball player growing up...Lists juggling as his off-court hidden talent...favorite athlete in another sport is Usain Bolt.

	GP	GS	PPG	RPG	APG	SPG	BPG	MPG	FG%	3FG%	FT%
2023-24	68	10	14.0	4.1	5.1	1.12	0.50	28.8	.421	.325	.766
Career	460	220	14.1	3.9	4.1	1.07	0.36	28.2	.434	.341	.739
	POINTS				REB	AST	BLK	STL			
	10+		20+	30+	10+	10+	3+	3+	DBL-DI	BL 1	TPL-DBL
2023-24	50		15	2	1	5		8	6		
Career	325	5	104	18	5	15	8	42	19		1

RECENT GAMES	S													
OPPONENT	W/L	MIN	FG-A	3P-A	FT-A	OR	DR	TR	Α	PF	ST	TO	BS	PTS
4/14 vs. CHA	L					Ina	active -	Injury						
4/12 vs. IND	W	26:43	6-12	1-2	3-4	2	4	6	5	1	1	1	0	16
4/10 vs. MEM	W	27:31	6-13	2-4	4-4	0	2	2	2	3	2	1	0	18
4/7 at LAC	L	36:44	7-15	3-8	1-1	1	4	5	2	3	1	0	1	18
4/6 at LAL	Ĺ	28:15	8-14	1-3	4-4	1	6	7	2	0	0	1	0	21

Injury List — Missed 1 game due to Left Hamstring; Soreness (10/31); Missed 3 games due to Left Knee; Soreness (11/19, 11/21, 4/14); Missed 4 games due to Left Knee; Injury Management (12/2, 12/6, 12/8, 12/11); Missed 2 games due to Left Knee; Tendonitis (12/23, 12/27); Missed 3 games due to Right Wrist; Sprain (1/20, 1/22, 1/24); Missed 2 games due to Right Elbow; Sprain (3/1, 3/3); Missed 1 game due to Right Wrist; Soreness (3/29)

2023-24 HIGHS	CAREER HIGHS
31 2 times	51 at BOS 3/3/20
12 2 times	19 vs. CHI 2/4/22
28 vs. IND 10/28/23	30 vs. WAS 5/8/21
6 at DAL 12/27/23	7 at MEM 1/8/21
11 at DAL 12/27/23	12 vs. CHA 12/29/21
13 at OKC 11/8/23	13 at OKC 11/8/23
16 at OKC 11/8/23	18 at BOS 3/3/20
2 7 times	5 vs. IND 10/30/19
10 at WAS 2/25/24	11 vs. WAS 5/8/21
12 at WAS 2/25/24	14 vs. WAS 5/8/21
15 at CHI 2/28/24	15 at CHI 2/28/24
4 2 times	6 at CHA 2/22/20
2 5 times	3 8 times
44 vs. IND 10/28/23	46 vs. BOS 11/2/22
	31 2 times 12 2 times 28 vs. IND 10/28/23 6 at DAL 12/27/23 11 at DAL 12/27/23 13 at OKC 11/8/23 16 at OKC 11/8/23 2 7 times 10 at WAS 2/25/24 12 at WAS 2/25/24 15 at CHI 2/28/24 4 2 times 2 5 times

NOTES:

2023-24: Appeared in 68 games this season (10 starts) for Cleveland. Averaged 14.0 PPG, 5.1 APG, 4.1 RPG and 1.12 SPG in 28.8 MPG. Recorded a career-high tying 6 double-doubles on the season. Scored 10+ PTS in 50 games and 20+ PTS in 15 games.

- 🏴 Recorded a game-high 26 PTS on 9-13 (.692) shooting from the field, 6 REB, 5 AST, 1 STL and 1 BLK in 34 MIN on April 2nd at UTA. It was LeVert's 3rd game of the season with 25+ PTS, 5+ AST and 5+ REB.
- 🛡 Finished with his fifth double-double of the season with a game-high tying 23 PTS, a team-high 11 AST, 8 REB, 1 STL and 1 BLK in 38 MIN on March 18 at IND.
- Finished with 14 points, a career-high 15 assists, seven rebounds, two steals and two blocks in 39 minutes off the bench on Feb. 28 at CHI. His 15 assists tied the Cavs record for most assists off the bench (Bobby Washington on Feb. 9, 1971 vs. LAL). He also became the first NBA player since blocks and steals became official stats in 1973-74 to record at least 14 points, 15 assists, seven rebounds, two steals and two blocks off the bench in a single game.
- Tallied his 2nd double-double of the season with 18 PTS, 12 REB, 8 AST and 0 TO in 28 MIN off the bench on Feb. 25 at WAS. LeVert became just the 2nd player in NBA history to record at least 18 PTS, 12 REB, 8 AST and 0 TO off the bench
- 🦁 Recorded a season-high tying 31 PTS on 12-20 (.600) shooting from the field, 4 AST and 4 REB in 29 MIN off the bench on Jan. 1 at TOR.
- 🛡 Contributed a team-high 29 PTS (15 PTS in the 4th quarter), including 6-11 (.545) shooting from the three-point line, a game-high tying 7 AST and 2 REB in 28 MIN off the bench on Dec. 27 at DAL
- Recorded 26 points, five assists, three rebounds, a team-high three steals and one block in 35 minutes off the bench on Dec. 14 at BOS. He scored 15 of his points in the 3rd quarter, marking his most points in a quarter on the road this season.
- 🔻 Tallied a team-high 22 points, five rebounds, three assists, four steals and one block in 36 minutes off the bench on Nov. 11 at GSW during his 400th career NBA game.
- This continue is the continue of the bench of the bench on Nov. 8 at OKC. He also made a career-high 13 free throws in the game, making him the 5th player in Cavs history to make 13+ free throws off the bench.
- Recorded 31 points, including 4-10 (.400) shooting from beyond the arc, a team-high eight assists, five rebounds and one steal in 44 minutes on Oct. 28 vs. IND. LeVert has scored 30+ points 17 times in his career (three times with Cleveland). His 22 points in the first quarter tied his career high in points in an opening period (22 PTS in 1st Q on Feb. 4, 2022 vs CHI). LeVert is also the 4th Cavs player in the last 20 seasons to score 22+ points in an opening quarter, joining Kevin Love (twice), LeBron James (three times) and Donovan Mitchell (Mar. 31, 2022 NYK).







#5 Sam Merrill

Guard • 6-4 • 205lbs • 05/15/1996 • Utah State/USA

4th Year Pro

PERSONAL: Born May 15, 1996 in Bountiful, Utah... Son of Jenny and John Merrill... Graduated in business administration at Utah State... Earned three varsity letters at Bountiful High School, leading the Braves to a state title as a senior... Also lettered in football, baseball and golf, earning all-state honors on the gridiron as a junior...played for the Cavs in the 2023 NBA Summer League in Las Vegas, helping the Cavaliers win their first Summer League Championship

	GP	GS	PPG	RPG	APG	SPG	BPG	MPG	FG%	3F0	5 %	FI%		2023-24 HIGHS	CAREER HIGHS
2023-24	61	1	8.0	2.0	1.8	0.31	0.07	17.5	.402	.40		.929	PTS	27 vs. UTA 12/20/23	27 vs. UTA 12/20/23
Career	102	3	6.1	1.6	1.4	0.30	0.05	13.9	.405	.39	8	.895	FGM	9 vs. UTA 12/20/23	9 vs. UTA 12/20/23
	POIN		00.	00:	REB	AST	BLK	STL			TDI		FGA	16 2 times	16 2 times
2023-24	10· 23		3	30+	10+	10+	3+	3+	DBL-D	RL	TPL-		3FGM	8 2 times	8 2 times
Career	26		3					2					3FGA	14 2 times	14 2 times
			0										FTM	3 2 times	3 2 times
RECENT GAMES		BAINI	FO A	L an A	LETAL	00 1	on I TO		E LOT I	TO	D.C.	DTC	FTA	3 3 times	3 4 times
OPPONENT 4/14 vs. CHA	W/L	MIN	FG-A	3P-A	FI-A		ive - Iniury		PF ST	10	BS	PIS	OREB	3 vs. MIL 1/17/24	3 vs. MIL 1/17/24
4/12 vs. IND	W						ive - Injury						DREB	8 at HOU 3/16/24	8 at HOU 3/16/24
4/10 vs. MEM	W						ive - Injury						TREB	9 vs. BKN 1/11/24	9 vs. BKN 1/11/24
4/7 at LAC	L	05:52	0-1	0-1	0-0	0	0 0	1	1 1	0	0	0	ASTS	9 at NOP 3/13/24	9 at NOP 3/13/24
4/6 at LAL	L	12:25	0-4	0-4	0-0	0	2 2	1	0 0	0	0	0	STLS	2 vs. CHI 1/15/24	3 2 times
Injury List — Mis													BLKS	1 4 times	1 5 times
Missed 2 games of	due to R	ight Wr	st; Spraii	n (12/23, 1	12/27); Mi	ssed 3 ga	ames due	to Neck;	Strain (4/1	0, 4/12	2, 4/14)		MINS	32 at UTA 4/2/24	32 at UTA 4/2/24

NOTES:

2023-24: Appeared in 61 games this season (one start) for Cleveland. Averaged career-highs in points (8.0), rebounds (2.0), assists (1.8) and minutes (17.5). He scored 10+ PTS in 23 games and 20+ PTS in three games. He finished the season with the 4th-most three-pointers made off the bench in team history (141 3FGM).

- Contributed 15 points, including 5-10 (.500) shooting from beyond the arc, a career-high nine assists and two rebounds in 28 minutes off the bench on March 13 at New Orleans Recorded a team-high 21 points on 7-13 (.538) shooting from the three-point line, three rebounds and two assists in 29 minutes off the bench on March 3 vs. NYK. It was his third game with at least 20 points this season, as well as his third outing with seven or more three-pointers. He recorded his 100th 3-pointer of the season in the game.
- Finished with a game-high 26 points, including 8-13 (.615) shooting from the three-point line, 3 REB and 1 STL in 31 MIN off the bench on Jan. 22 at ORL. His 8 triples made tied his career-high for three-pointers in a game (8 3FGM on Dec. 20 vs. UTA). Merrill scored 20 of his points in the 1st half, including 6-7 (.857 3FG%) shooting from beyond the arc, marking his career-high for points in any half.
- Contributed 18 points including 5-9 (.556) from the three-point line, three rebounds and three assists in 23 minutes of play off the bench on Jan. 7 vs. Spurs. Merrill scored all 18 of his points in the first half, the highest amount of points scored in an opening half in his NBA career
- Finished with a career-high 27 points on 9-16 (.563) shooting from the field, including a career-high 8-14 (.571) from the three-point line, three rebounds, two assists and one steal in 30 minutes of play off the bench on Dec. 20 vs. Utah. His 8 three-pointers were tied for the most triples made off the bench in Cavaliers team history.







#45 Donovan Mitchell

Guard • 6-3 • 215lbs • 09/07/1996 • Louisville/USA

7th Year Pro

PERSONAL: Son of Nicole and Donovan Mitchell, Sr...Has one younger sister (Jordan)...Nickname is Spida...Best moment of his athletic career to date was his high-flying dunk at the Elite 24 game...Has a signature shoe line with adidas...his favorite musical artists is Jay Z and he can play the drums and saxophone...Mitchell majored in communications in college at Louisville and his favorite NFL player is former Louisville quarterback, Lamar Jackson...Follow him on twitter @spidadmitchell.

	GP	GS	PPG	RPG	APG	SPG	BPG	MPG	FG%	3FG	% FT%
2023-24	55	55	26.6	5.1	6.1	1.84	0.55	35.3	.462	.368	.865
Career	468	460	24.8	4.3	4.6	1.38	0.33	34.2	.450	.366	.843
	POIN	TS			REB	AST	BLK	STL			
	10+		20+	30+	10+	10+	3+	3+	DBL-DBL		TPL-DBL
2023-24	55		44	21	3	3	1	15	6		
Career	450)	342	138	9	9	1	77	18		

RECENT GAMES	RECENT GAMES														
OPPONENT	W/L	MIN	FG-A	3P-A	FT-A	OR	DR	TR	Α	PF	ST	TO	BS	PTS	
4/14 vs. CHA	L		Inactive - Injury												
4/12 vs. IND	W	37:33	12-27	4-10	5-5	2	2	4	5	2	4	1	0	33	
4/10 vs. MEM	W	33:36	9-17	5-10	6-7	1	3	4	8	2	3	3	1	29	
4/7 at LAC	L		Inactive - Injury												
4/6 at LAL	L	38:06	4-13	2-9	0-2	0	5	5	7	2	3	5	2	10	

Injury List — Missed 1 game due to Right Hamstring; Soreness (10/28); Missed 4 games due to Right Hamstring; Strain (11/17, 11/19, 11/21, 11/22); Missed 6 games due to Illness (12/20, 12/21, 12/23, 12/27, 2/22, 2/23); Missed 2 games due to Left Knee; Soreness (3/1, 3/3); Missed 5 games due to Left Knee; Bone Bruise (3/5, 3/6, 3/8, 3/10, 3/11); Missed 6 games due to Nasal; Fracture (3/18, 3/20, 3/22, 3/24, 3/25, 3/27); Missed 3 games due to Left Knee; Injury Management (4/2, 4/7, 4/14)

		2023-24 HIGHS	CAREER HIGHS
	PTS	45 2 times	71 vs. CHI 1/2/23
	FGM	15 2 times	22 vs. CHI 1/2/23
	FGA	30 vs. BKN 1/11/24	36 at SAS 3/23/18
	3FGM	7 vs. DAL 2/27/24	9 vs. CHI 3/16/22
	3FGA	15 at NYK 11/1/23	18 at UTA 1/10/23
	FTM	14 vs. PHI 2/12/24	20 vs. CHI 1/2/23
	FTA	17 vs. PHI 2/12/24	25 vs. CHI 1/2/23
	OREB	3 3 times	5 3 times
	DREB	12 at MIA 12/8/23	12 at MIA 12/8/23
	TREB	13 at MIA 12/8/23	13 at MIA 12/8/23
	ASTS	13 2 times	13 2 times
	STLS	4 6 times	5 4 times
	BLKS	3 at BKN 2/8/24	3 at BKN 2/8/24
	MINS	45 vs. HOU 12/18/23	50 vs. CHI 1/2/23
1			

NOTES:

2023-24: Appeared in 55 games this season (all starts) for Cleveland. Averaged 26.6 PPG, a career-high 6.1 APG, a career-high 5.1 RPG and a career-high 1.84 SPG in 35.3 MPG. Recorded a career-high 6 double-doubles on the season. Scored 10+ PTS in all 55 games, 20+ PTS in 44 games, 30+ PTS in 21 games and 40+ PTS in five games.

- 🤍 Finished with a game-high 40 PTS, including shooting 5-10 (.500) from the three-point line, 8 REB, 5 AST and 1 STL in 38 MIN on Feb. 7 at WAS.
- Recorded a season-high tying 45 points on 14-25 (.560) shooting from the field, including 6-13 (.462) from the three-point line, a game-high eight assists, six rebounds, two steals and one block in 35 minutes of play on Jan. 31 vs. DET. It marked Mitchell's 26th career game with 40+ points and his 17th 40-point game as a Cavalier. He scored 20 of his 45 points in the fourth quarter, marking the fourth time in his career with 20+ points in the final period.
- 🔊 Tallied his 5th double-double of the season with 25 PTS, **a career-high tying 13 AST** and 4 STL in 30 MIN on Jan. 22 at ORL.
- Finished with a season-high tying 45 points on 15-30 (.500) shooting from the field, a game-high tying 12 rebounds, a game-high 6 assists and a game-high 4 steals in 41 minutes on Jan. 11 vs. BKN in Paris. Mitchell became the 1st player in Cavaliers history to record 45+ PTS, 10+ REB, 5+ AST and 4+ STL in a game and 5th player in NBA history with 45+ PTS, 12+ REB, 6+ AST and 4+ STL (Larry Bird, Michael Jordan, Bob McAdoo and David Robinson).
- Contributed his third double-double of the season with 22 points, including shooting 4-9 (.444) from the three-point line, a career-high 13 assists, five rebounds and two steals in 41 minutes on Dec. 16 vs. ATL. Mitchell's nine assists in the first half were his most assists in any half of his NBA career.
- 🛡 Finished with 27 points, a career-high 13 rebounds, six assists and one steal in 36 minutes on Dec. 9 at MIA. It was the fourth time in his career with 20+ PTS, 10+ REB and 5+ AST.
- The Recorded his first double-double of the season with a game-high 40 points on 14-25 (.560) shooting from the field, including a perfect 9-9 from the free throw line, 11 rebounds, five assists, a game-high three steals and one block in 35 minutes on Nov. 28 vs. ATL. It was his third career game with 40+ points and 10+ rebounds.
- Finished with a game-high 34 points on 13-20 (.650) shooting from the field, including 5-8 (.625) shooting from beyond the arc, six rebounds, four assists and one steal in 36 minutes on Nov. 15 at POR.
- 💎 Recorded 38 PTS on 13-21 (.619) shooting from the field, including 4-7 (.571) shooting from beyond the arc, a team-high 9 AST, 5 REB and 1 STL in 37 MIN on Oct. 28 at IND.
- 🔻 Tallied a game-high 43 points on 15-27 (.556) shooting from the field, eight rebounds, a team-high five assists and a team-high tying two blocks in 42 minutes on Oct. 27 vs. OKC.





#4 Evan Mobley

Forward/Center = 7-0 = 215lbs = 06/18/2001 = USC/USA

3rd Year Pro

PERSONAL: In addition to being teammates now on the Cavs, played with his brother, Isaiah, at USC in 2020-21...father, Eric, is an assistant coach at USC and played professionally overseas...has an extensive sneaker collection...first sport was soccer, which helped with his footwork...attended Rancho Christian High School in Temecula, California, where he averaged 20.5 points, 12.2 rebounds, 5.2 blocks and 4.6 assists during his senior season and was named the 2019-20 Morgan Wooten National High School Player of the Year...was a 2020 McDonald's All-American, a two-time California Gatorade Player of the Year and a 2020 Naismith Player of the Year finalist...won gold medals with USA Basketball at the 2019 FIBA U-19 World Cup and 2018 FIBA U-17 World Cup.

	GP	GS	PPG	RPG	APG	SPG	BPG	MPG			%	FT%
2023-24	50	50	15.7	9.4	3.2	0.90	1.44	30.6	.580	.37	3	.719
Career	198	198	15.6	8.8	2.8	0.81	1.55	33.2	.544	.26	5	.681
	POIN	POINTS			REB	AST	BLK	STL				
	10+	+	20+	30+	10+	10+	3+	3+	8+ DBL-DBL		TPI	DBL
2023-24	44		14	1	25		8	3	22			
Career	172	2	44	4	73		39	7	67			

RECENT GAMES													
W/L	MIN	FG-A	3P-A	FT-A	OR	DR	TR	Α	PF	ST	TO	BS	PTS
L	25:24	5-13	0-1	4-4	3	3	6	5	0	0	0	0	14
W	29:16	6-7	0-1	0-0	1	4	5	2	5	0	1	1	12
W	31:27	4-10	2-4	2-2	3	9	12	1	1	3	4	4	12
L	31:24	8-17	0-2	4-6	1	5	6	4	1	0	1	0	20
L	28:56	2-6	1-2	3-4	1	2	3	3	3	2	3	1	8
	W/L L W	W/L MIN L 25:24 W 29:16 W 31:27 L 31:24 L 28:56	W/L MIN FG-A L 25:24 5-13 W 29:16 6-7 W 31:27 4-10 L 31:24 8-17 L 28:56 2-6	W/L MIN FG-A 3P-A L 25:24 5-13 0-1 W 29:16 6-7 0-1 W 31:27 4-10 2-4 L 31:24 8-17 0-2 L 28:56 2-6 1-2	W/L MIN FG-A 3P-A FT-A L 25:24 5-13 0-1 4-4 W 29:16 6-7 0-1 0-0 W 31:27 4-10 2-4 2-2 L 31:24 8-17 0-2 4-6 L 28:56 2-6 1-2 3-4	W/L MIN FG-A 3P-A FT-A OR L 25:24 5-13 0-1 4-4 3 W 29:16 6-7 0-1 0-0 1 W 31:27 4-10 2-4 2-2 3 L 31:24 8-17 0-2 4-6 1 L 28:56 2-6 1-2 3-4 1	W/L MIN FG-A 3P-A FT-A OR DR L 25:24 5-13 0-1 4-4 3 3 W 29:16 6-7 0-1 0-0 1 4 W 31:27 4-10 2-4 2-2 3 9 L 31:24 8-17 0-2 4-6 1 5 L 28:56 2-6 1-2 3-4 1 2	W/L MIN FG-A 3P-A FT-A OR DR TR L 25:24 5-13 0-1 4-4 3 3 6 W 29:16 6-7 0-1 0-0 1 4 5 W 31:27 4-10 2-4 2-2 3 9 12 L 31:24 8-17 0-2 4-6 1 5 6 L 28:56 2-6 1-2 3-4 1 2 3	W/L MIN FG-A 3P-A FT-A OR DR TR A L 25:24 5-13 0-1 4-4 3 3 6 5 W 29:16 6-7 0-1 0-0 1 4 5 2 W 31:27 4-10 2-4 2-2 3 9 12 1 L 31:24 8-17 0-2 4-6 1 5 6 4 L 28:56 2-6 1-2 3-4 1 2 3 3	W/L MIN FG-A 3P-A FT-A OR DR TR A PF L 25:24 5-13 0-1 4-4 3 3 6 5 0 W 29:16 6-7 0-1 0-0 1 4 5 2 5 W 31:27 4-10 2-4 2-2 3 9 12 1 1 L 31:24 8-17 0-2 4-6 1 5 6 4 1 L 28:56 2-6 1-2 3-4 1 2 3 3 3	W/L MIN FG-A 3P-A FT-A OR DR TR A PF ST L 25:24 5-13 0-1 4-4 3 3 6 5 0 0 W 29:16 6-7 0-1 0-0 1 4 5 2 5 0 W 31:27 4-10 2-4 2-2 3 9 12 1 1 3 L 31:24 8-17 0-2 4-6 1 5 6 4 1 0 L 28:56 2-6 1-2 3-4 1 2 3 3 3 2	W/L MIN FG-A 3P-A FT-A OR DR TR A PF ST TO L 25:24 5-13 0-1 4-4 3 3 6 5 0 0 0 W 29:16 6-7 0-1 0-0 1 4 5 2 5 0 1 W 31:27 4-10 2-4 2-2 3 9 12 1 1 3 4 L 31:24 8-17 0-2 4-6 1 5 6 4 1 0 1 L 28:56 2-6 1-2 3-4 1 2 3 3 3 2 3	W/L MIN FG-A 3P-A FT-A OR DR TR A PF ST TO BS L 25:24 5-13 0-1 4-4 3 3 6 5 0 0 0 0 W 29:16 6-7 0-1 0-0 1 4 5 2 5 0 1 1 W 31:27 4-10 2-4 2-2 3 9 12 1 1 3 4 4 L 31:24 8-17 0-2 4-6 1 5 6 4 1 0 1 0 L 28:56 2-6 1-2 3-4 1 2 3 3 3 2 3 1

Injury List — Missed 2 games due to Left Knee; Soreness (12/8, 12/11); Missed 4 games due to Left Knee; Injury Management (12/12, 12/16, 12/18, 2/1); Missed 1 game due to Left Knee; Management (12/14); Missed 16 games due to Left Knee; Surgery (12/20, 12/21, 12/23, 12/27, 12/29, 1/1, 1/3, 1/5, 1/7, 1/11, 1/15, 1/17, 1/20, 1/22, 1/24, 1/26); Missed 9 games due to Left Ankle; Sprain (3/6, 3/8, 3/10, 3/11, 3/13, 3/16, 3/18, 3/20, 3/22)

	2023-24 HIGHS	CAREER HIGHS
PTS	33 vs. IND 10/28/23	38 vs. MIL 1/21/23
FGM	12 vs. IND 10/28/23	19 vs. MIL 1/21/23
FGA	22 vs. IND 10/28/23	27 vs. MIL 1/21/23
3FGM	3 at SAS 2/3/24	3 at SAS 2/3/24
3FGA	4 3 times	6 vs. TOR 2/26/23
FTM	8 2 times	9 at HOU 1/26/23
FTA	11 at DET 3/1/24	11 2 times
OREB	7 at SAC 11/13/23	8 at GSW 11/11/22
DREB	14 vs. ATL 11/28/23	14 vs. ATL 11/28/23
TREB	19 vs. ATL 11/28/23	19 vs. ATL 11/28/23
ASTS	8 vs. CHA 3/25/24	8 vs. CHA 3/25/24
STLS	4 vs. LAL 11/25/23	5 at IND 3/8/22
BLKS	7 vs. ATL 11/28/23	8 at DET 11/4/22
MINS	42 at CHI 2/28/24	45 vs. CHA 11/18/22

NOTES:

2023-24: Appeared in 50 games this season (all starts) for Cleveland. Averaged 15.7 PPG, 9.4 RPG, 3.2 APG, 0.90 SPG and 1.44 BPG in 30.6 MPG. Scored 10+ PTS 44 times, 20+ PTS 14 times and 30+ PTS one time. Tallied 22 double-doubles on the season.

- Finished with 21 PTS on 9-14 (.642) shooting from the field, 7 REB, 5 AST, 2 STL and 2 BLK in 31 MIN on April 2nd at Utah. It was his 2nd career game with at least 20 PTS, 5 AST, 5 REB, 2 STL and 2 BLK (March 1 at DET).
- Recorded 20 points on 7-10 (.700) shooting from the field, a game-high tying 11 rebounds, three assists, two blocks and one steal in 31 minutes of play on March 29 vs. PHI. Mobley scored 18 of his 20 points in the 2nd quarter, including 10 points in the 4thquarter. Mobley hit a go-ahead three-pointer with 28 seconds on the clock to help secure the win for the Cavaliers.
- Tontributed 17 points, a career-high eight assists, seven rebounds and one steal in 25 minutes of play on March 25 vs. CHA. He became the second Cavalier in team history with 17+ PTS, 8+ AST and 7+ REB in 25 minutes or fewer (Kevin Love).
- Thinshed with 22 PTS on 7-13 (.538) shooting from the field, a game-high 17 REB, a career-high tying 7 AST, 2 STL and 2 BLK in 35 MIN on March 1 at DET. He was the 1st Cavaliers player since LeBron James on Jan. 11, 2008 to record those stat totals. It was also his 3rd career game with at least 20 PTS, 15 REB and 5 AST, becoming just the 4th Cavalier in team history with at least 3 games of 20-15-5 (LeBron James, Brad Daugherty and Kevin Love).
- Finished with a team-high 25 points on 11-17 (.647) shooting from the field, a team-high 13 rebounds, one steal and four blocked shots in 42 minutes on Feb. 28 at CHI.
- Recorded his 14th double-double of the season (second straight) with 11 points, a team-high 14 rebounds, a career-high tying seven assists, two steals and one block in 28 minutes on Feb. 5 vs. SAC. He was the second player in team history age 22 or younger to finish with at least 11 PTS, 14 REB, 7 AST and 2 STL (LeBron James, 3 times).
- Contributed his 13th double-double of the season with 28 points on 11-15 (.733) shooting from the field, including 3-3 shooting from beyond the arc, 10 rebounds and three assists in 24 minutes on Feb. 3 at SAS. His three three-pointers in the win were his career-high for triples made in a game.
- This is the NBA since Nikola Jokic on March 6, 2022 (46 pts, 12 reb, 11 ast, 3 stl, 4 BLK).
- Finished with a game-high 33 points, a game-high 14 rebounds, three assists and a game-high three blocks in 33 minutes on Oct. 28 vs. IND. It was Mobley's second straight double-double (14 PTS, 15 REB on Oct. 27 vs OKC). It was Mobley's first time in his career with at least 30 points and 10 rebounds.
- Recorded his first double-double of the season with 14 points and a game-high 15 rebounds on Oct. 27 vs. Oklahoma City.
- Finished with 17 points on 8-11 (.727) shooting from the field, a career-high 19 rebounds and a game-high seven blocks in 34 minutes on Nov. 28 vs ATL. Mobley recorded a double-double (13 PTS, 10 REB, 2 BLK) in the opening half, marking the 3rd time in his NBA career with a double-double in the opening half. He was the first NBA player to post 17+ points, 19+ rebounds and 7+ blocks while shooting .700 from the field since Shaquille O'Neal in 2003-04 (31 PTS, 26 REB, 7 BLK vs. MIL on 3/21/04).





#15 Isaiah Mobley

Forward • 6-10 • 240lbs • 09/24/1999 • USC/USA

2nd Year Pro

PERSONAL: His parents are Eric and Nicol Mobley...averaged 22 points, 13 rebounds, four assists and three blocks ay Rancho Christian High School...was the only Californian to play in the 42nd annual McDonald's All-American Game at State Fam Arena in Atlanta...his brother Evan Mobley was selected with the 3rd pick by the Cavaliers in the 2021 NBA Draft.

	GP	GS	PPG	RPG	APG	SPG	BPG	MPG	FG%	3FG%	FT%
2023-24	10	0	2.3	1.0	0.6	0.20	0.00	7.2	.417	.300	.000
Career	22	0	2.5	1.4	0.4	0.27	0.14	7.1	.423	.333	.800
	POIN	POINTS			REB	AST	BLK	STL			
	10+		20+	30+	10+	10+	3+	3+	DBL-D	BL 1	PL-DBL
2023-24	1					-	-	-			
Career	2							1	-		
CENT GAME	.0										

Career	Z		Z			1									
RECENT GAME															
OPPONENT	W/L	MIN	FG-A	3P-A	FT-A	OR	DR	TR	Α	PF	ST	TO	BS	PTS	
4/14 vs. CHA	L	16:14	5-9	1-3	0-1	2	1	3	0	0	1	1	0	11	
4/12 vs. IND	W														
4/10 vs. MEM	W	1:50	0-2	0-0	0-0	1	0	1	0	1	0	0	0	0	
4/7 at LAC	L														
4/6 at LAL	L	1:33	0-0	0-0	0-0	0	0	0	0	0	0	0	0	0	
L CLTW EG a	n tha aa	2222													

I - GLTW — 56 on the season.

	2023-24 HIGHS	CAREER HIGHS
PTS	11 vs. CHA 4/14/24	18 at ORL 4/6/23
FGM	5 vs. CHA 4/14/24	7 at ORL 4/6/23
FGA	9 vs. CHA 4/14/24	12 at ORL 4/6/23
3FGM	1 3 times	2 at ORL 4/6/23
3FGA	4 vs. PHX 3/11/24	4 vs. PHX 3/11/24
FTM	-	2 2 times
FTA	1 vs. CHA 4/14/24	2 2 times
OREB	2 vs. CHA 4/14/24	2 2 times
DREB	4 vs. BKN 3/10/24	4 vs. BKN 3/10/24
TREB	4 vs. BKN 3/10/24	4 4 times
ASTS	3 vs. MIA 11/22/23	3 vs. MIA 11/22/23
STLS	1 2 times	3 at ORL 4/6/23
BLKS		2 at ORL 4/6/23
MINS	20 vs. BKN 3/10/24	29 at ORL 4/6/23
	FGM FGA 3FGM 3FGA FTM FTA OREB DREB TREB ASTS STLS BLKS	PTS 11 vs. CHA 4/14/24 FGM 5 vs. CHA 4/14/24 FGA 9 vs. CHA 4/14/24 3FGM 1 3 times 3FGA 4 vs. PHX 3/11/24 FTM FTA 1 vs. CHA 4/14/24 OREB 2 vs. CHA 4/14/24 DREB 4 vs. BKN 3/10/24 TREB 4 vs. BKN 3/10/24 ASTS 3 vs. MIA 11/22/23 STLS 1 2 times BLKS

NOTES:

2023-24: Appeared in 10 games for the Cavaliers this season.

Played for the Cavs in the 2023 NBA Summer League in Las Vegas, helping the Cavaliers win their first Summer League Championship.

- ▼ 2022-23: Appeared in 12 games for Cleveland.
- Averaged 2.6 points and 1.7 rbeounds in 7.0 minutes.
- 🛡 Finished with a career-high 18 points on 7-12 (.583) shooting from the field, four rebounds, three steals and two blocks in 29 minutes off the bench on April 6 at ORL.
- Recorded his first career NBA points with a three-pointer on Oct. 22 at CHI.
- Selected in the second round (49th overall pick) in the 2022 NBA Draft by the Cleveland Cavaliers.
- Appeared in 22 games (all starts) in the NBA G League for the Cleveland Charge, averaging 21.0 points (.522 FG%, .353 3FG%, .730 FT%), 8.5 rebounds, 3.9 assists and 1.14 blocks in 33.0 minutes.



#24 Marcus Morris Sr.

Forward • 6-8 • 235lbs • 09/02/1989 • Kansas/USA

13th Year Pro

CAREER HIGHS

PERSONAL: Born Marcus Morris in Philadelphia, Pennsylvania. Mother is Thomasine "Angel" Morris. Has four brothers; Donte, Blake, David and twin, Markieff, of the Dallas Mavericks...Seven minutes younger than his fraternal twin brother, who was drafted just minutes before him in 2011 NBA Draft...Nickname is "Mook"....Majored in American Studies at KU...Voted "Most Likely to Succeed" in high school...led the Prep Charter High School Eagles to back-to-back State titles in 2006 and 2007...Held a special bond with his late grandmother, Shirley, who passed away due to cancer in 2013...After the Morris' childhood home was destroyed by a fire, the family moved in with Shirley...Shirley came up with Marcus and Markieff's nicknames (Mook and Keef).

	GP	Go	PPG	KPG	APG	376	BPG	MIPG	FG%	3FG%	F170
2023-24	49	7	6.4	2.7	0.7	0.31	0.27	16.7	.439	.403	.818
Career	832	509	12.0	4.4	1.5	0.66	0.29	26.6	.435	.377	.774
	POINTS				REB	AST	BLK	STL			
	10+		20+	30+	10+	10+	3+	3+	DBL-DI	BL TF	L-DBL
2023-24	14							-			
Career	517	7	121	12	33		5	27	28		

W/L	MIN	FG-A	3P-A	FT-A	OR	DR	TR	Α	PF	ST	TO	BS	PTS
L	18:48	3-9	1-4	0-0	1	2	3	0	2	0	1	0	7
W													
W													
L	12:33	1-1	0-0	0-0	0	1	1	0	3	0	0	0	2
L	4:30	1-2	0-0	1-2	1	0	1	1	0	0	1	0	3
	L W	L 18:48 W W L 12:33	L 18:48 3-9 W W L 12:33 1-1	L 18:48 3-9 1-4 W W L 12:33 1-1 0-0	L 18:48 3-9 1-4 0-0 W W L 12:33 1-1 0-0 0-0	L 18:48 3-9 1-4 0-0 1 W W L 12:33 1-1 0-0 0-0 0	L 18:48 3-9 1-4 0-0 1 2 W W L 12:33 1-1 0-0 0-0 0 1	L 18:48 3-9 1-4 0-0 1 2 3 W W L 12:33 1-1 0-0 0-0 0 1 1	L 18:48 3-9 1-4 0-0 1 2 3 0 W W L 12:33 1-1 0-0 0-0 0 1 1 0	L 18:48 3-9 1-4 0-0 1 2 3 0 2 W W L 12:33 1-1 0-0 0-0 0 1 1 0 3	L 18:48 3-9 1-4 0-0 1 2 3 0 2 0 W W L 12:33 1-1 0-0 0-0 0 1 1 0 3 0	L 18:48 3-9 1-4 0-0 1 2 3 0 2 0 1 W W L 12:33 1-1 0-0 0-0 0 1 1 0 3 0 0	L 18:48 3-9 1-4 0-0 1 2 3 0 2 0 1 0 W W L 12:33 1-1 0-0 0-0 0 1 1 0 3 0 0 0

Injury List — Missed 1 game due to N/a; Illness (12/18); Missed 5 games due to Left Foot; Plantar Fasciitis (1/22, 1/25 1/30, 2/1, 2/7)

I - NWT — 8 on the season.; I - T — 1 on the season.

2023-24 HIGHS

NOTES:

2023-24: Appeared in 12 games with Cleveland and 37 games with Philadelphia this season, averaging 6.4 PPG. 🖤

Finished with 14 points on 5-7 (.714) shooting from the field, including 4-5 (.800) shooting from the 3-point line and four rebounds in 20 minutes off the bench in his debut with the Cavs on March 18 at IND. Morris was the first Cavs player to score 14+ PTS off the bench in his debut since Jan. 20, 2021 (Taurean Prince, 17 PTS vs. BKN)

Contributed 11 points and seven rebounds in 26 minutes off the bench on March 22 at MIN.







#8 Pete Nance

Forward - 6-11 - 230lbs - 02/19/2000 - UNC/USA

Rookie

Attended Revere High School in Richfield, OH. His dad Larry Nance played for the Cavaliers from 1988-1994 and has his No. 22 retired by the team. His brother Larry Nance Jr. played for Cleveland from 2018-2021 and is currently on the New Orleans Pelicans.

2023-24	8	0	0.4	0.4	0.0	0.13	3 (0.00	3.4	4	.167	1.0	000	.000	Р
Career	8	0	0.4	0.4	0.0	0.13	3 (0.00	3.4	1	.167	1.0	000	.000] . F
	POIN	ITS			REB	AST	В	LK	STI	L					F
	10	+	20+	30+	10+	10+		3+			DBL-DBL		TPL	-DBL	3
2023-24															11.
Career														-	3
RECENT GAMES	S														F
OPPONENT	W/L	MIN	FG-A	3P-A	FT-A	OR	DR	TR	Α	PF	ST	ТО	BS	PTS	F
4/14 vs. CHA	L	12:00	1-3	1-1	0-0	0	1	1	0	1	0	0	0	3	0
4/12 vs. IND	W														D
4/10 vs. MEM	W	1:50	0-1	0-0	0-0	0	0	0	0	0	1	0	0	0	∏Τ
4/7 at LAC	L		_												A
4/6 at LAL		1:33	0-0	0-0	0-0	0	0	0	0	0	_ n	1	0	0	IJs

I - GLA — 1 on the season.; I - GLTW — 18 on the season.

GS	PPG	RPG	APG	SPG		PG	MPG		FG%		G%	FT%		2023-24 HIGHS	CAREER HIGHS
0	0.4	0.4	0.0	0.13	_	.00	3.4	_	.167	_	000	.000	PTS	3 vs. CHA 4/14/24	3 vs. CHA 4/14/24
0	0.4	0.4	0.0	0.13	0	.00	3.4		.167	1.0	000	.000	FGM	1 vs. CHA 4/14/24	1 vs. CHA 4/14/24
NTS			REB	AST	В	LK	STL						FGA	3 vs. CHA 4/14/24	3 vs. CHA 4/14/24
)+	20+	30+	10+	10+	3	}+	3+		DBL-D	BL	TPI	L-DBL	3FGM	1 vs. CHA 4/14/24	1 vs. CHA 4/14/24
						-									
					١.	-							3FGA	1 vs. CHA 4/14/24	1 vs. CHA 4/14/24
													FTM		
MIN	FG-A	3P-A	FT-A	OR	DR	TR	A	PF	ST	то	BS	PTS	FTA	2 at PHX 4/3/24	2 at PHX 4/3/24
12:00		1-1	0-0	OK 0	UK 1	1 K	0	1	٥١	0	0	3	OREB		
12.00	, 1-3	1-1	1 0-0	0	'	-			U			1 0	DREB	1 3 times	1 3 times
1:50	0-1	0-0	0-0	0	0	0	0	0	1	0	0	0	TREB	1 3 times	1 3 times
	,	'										•	ASTS	-	
1:33	0-0	0-0	0-0	0	0	0	0	0	0	1	0	0	STLS	1 vs. MEM 4/10/24	1 vs. MEM 4/10/24
on.; I - (GLTW —	18 on the	season.										BLKS	-	
													MINS	12 vs. CHA 4/14/24	12 vs. CHA 4/14/24

NOTES:

2023-24: Appeared in 8 games for the Cavaliers this season.

Sign a Two-Way contract with the Cavaliers on February 19, 2024. Appeared in 2 games with the Cavaliers after signing a 10-day contract on January 18th. Posted the first Cleveland Charge triple double in over two years on January 10 at Indiana, finishing with 27 points, a career-high 12 assists and 10 rebounds in 40 minutes. 🔻 Played for the Cavs in the 2023 NBA Summer League in Las Vegas, helping the Cavaliers win their first Summer League Championship



#20 Georges Niang

Forward • 6-7 • 235lbs • 06/17/1993 • Iowa State/USA

8th Year Pro

PERSONAL: Born in Lawrence, Massachusetts and is son to Sidy and Alison Niang...his father Sidy was bored and raised in Senegal...majored in business marketing at lowa State University and was student body president at Tilton Prep during high school...volunteered with the Iowa Children's Hospital during his career at Iowa State.

	GP	GS	PPG	RPG	APG	510			MPG		FG%		%ق	FI%		2023-24 HIGHS	CAREER HIGHS
2023-24	82	10	9.4	3.4	1.2	0.37	_	_	22.3	_	.449	_	76	.850	PTS	33 vs. MIL 1/17/24	33 vs. MIL 1/17/24
Career	465	29	7.0	2.3	0.9	0.32	2 0.1	14	16.8		.441	3	97	.866	FGM	13 vs. MIL 1/17/24	13 vs. MIL 1/17/24
	POIN	ITS			REB	AST	BLI	K	STL						FGA	15 vs. MIA 3/20/24	21 at LAC 4/10/19
	10·		20+	30+	10+	10+	3+		3+		DBL-D	BL	TPL	DBL	3FGM	5 3 times	7 2 times
2023-24	42	!	3	1	1				2								
Career	140	0	10	1	2				5		1				3FGA	11 vs. MIA 3/20/24	13 vs. OKC 4/13/21
DEAENT OANE															FTM	4 2 times	4 11 times
RECENT GAMES			1	1			1	1							FTA	4 4 times	5 vs. POR 11/1/21
OPPONENT	W/L	MIN	FG-A		FT-A	OR	DR	TR	A	PF	ST	TO	BS	PTS	OREB	2 at BKN 10/25/23	3 2 times
4/14 vs. CHA	L	22:34	6-9	4-7	0-0	0	1	1	1	2	0	0	0	16			
4/12 vs. IND	W	26:37	3-10	3-8	0-0	0	5	5	0	2	2	0	0	9	DREB	10 at NYK 11/1/23	10 2 times
4/10 vs. MEM	W	17:57	1-3	1-2	1-2	0	2	2	1	2	0	1	1	4	TREB	10 at NYK 11/1/23	10 2 times
4/7 at LAC	L	14:03	_	0-2	0-0	0	2	2	2	2	1	0	0	2	ASTS	5 vs. DET 1/31/24	6 vs. NOP 1/25/22
4/6 at LAL	L	22:33	5-6	2-3	0-0	0	1	1	1	2	0	2	0	12	STLS	3 2 times	4 at IND 11/13/21
															BLKS	2 vs. MIN 3/8/24	2 5 times
NOTES:															MINS	36 vs. MIN 3/8/24	40 at MIL 2/17/22

2023-24: Appeared in all 82 games (10 starts) for the Cavaliers this season. Averaged a career-high 9.4 PPG and a career-high 3.4 RPG in 22.3 MPG. Scored 10+ PTS in 42 games this season and had one game with 30+ PTS.

- Contributed a game-high 25 points on 10-14 (.714) shooting from the field, including 5-8 (.625) from the three-point line and one block in 31 minutes of play off the bench on March 29 vs.
- 🛡 Recorded 20 PTS on 8-12 (.667) shooting from the field, 3 REB and 2 AST in 25 MIN on March 10 vs. BKN. It was his 2nd game of the season with 20+ PTS.
- 🔻 Finished with a career-high 33 points on 13-14 (.929) shooting from the field, including 5-6 (.833) shooting from the three-point line, five rebounds, three assist and two steals in 27 minutes of play off the bench on Jan. 17 vs. MIL. Niang scored a season-high 20 points in the first half, the most points scored in a half in his NBA career. His 13-14 (.929) shooting from the field tied the single-game record for highest FG% on 13 attempts or more (Brad Daugherty, 13-14 on 2/21/92 vs. SAC and Elmore Smith, 13-14 on 3/13/77 at ATL).
- 🛡 Finished with a season-high 16 PTS, including 4-8 (.500) shooting from the three-point line, 3 AST, 2 REB, 1 STL and 1 BLK in 24 MlN off the bench on Dec. 27 at DAL.
- Chipped in 11 points and three rebounds in 24 minutes off the bench on Oct. 31 vs. NYK. It was Niang's first time scoring in double digits with the Cavaliers.
- Grabbed a career-high tying 10 rebounds on Nov. 1 at NYK.

2022-23:

- 🛡 Appeared in 77 games (one start) with Philadelphia, averaging 8.2 points, 2.4 rebounds and 1.0 assists in 19.4 minutes. He also shot .401 from the three-point line, marking his fifth consecutive season shooting at least .400 from beyond the arc.
- 🔊 Niang is one of 10 NBA players over the last five seasons to shoot a .400 or better three-point percentage and make 500 or more three-pointers.
- Niang made 149 threes off the bench on the year, marking the second-most three-pointers off the bench in the NBA in 2022-23.
- Tied his career-high with 24 points against the Hawks on April 7.





DDC



#35 Isaac Okoro

Guard • 6-6 • 225lbs • 01/26/2001 • Auburn/USA

4th Year Pro

PERSONAL: Named to the Auburn Athletic Director's Honor Roll after maintaining at least a 3.5 GPA in the fall...son of Godwin and Gloria Okoro...father, Godwin, emigrated from Nigeria to the Unites States in the 1980s...played at McEachern High School where he had his No. 35 jersey retired...was a four-time all-state selection...led team to 32-0 record and the state title in 2018-19, the first in the school's history...team was ranked No. 1 in the country according to MaxPreps, BlueStar Media and the Prep Circuit Power 50...averaged 19.7 points, 10.1 rebounds, 3.2 assists and 2.7 steals as a senior...named the 2019 AJC Player of the Year...graduated with honors...has three siblings: Michael, Rachel and Ashley.

	GF	Go	FFG	KFU	AFG	OF G	DFU	IVIFU	FG 70	3FG 76	F I 70
2023-24	69	42	9.4	3.0	1.9	0.83	0.49	27.3	.490	.391	.679
Career	279	216	8.5	2.9	1.7	0.83	0.39	27.6	.467	.347	.732
	POIN	ITS			REB	AST	BLK	STL			
	10-	+	20+	30+	10+	10+	3+	3+	DBL-D	BL T	PL-DBL
2023-24	32	!	1				1	3			
Career	111	1	9	1	1		3	15	1		
DECENT GAME	e										

RECENT GAMES	S													
OPPONENT	W/L	MIN	FG-A	3P-A	FT-A	OR	DR	TR	Α	PF	ST	TO	BS	PTS
4/14 vs. CHA	L	29:03	3-6	3-4	2-2	0	3	3	6	0	0	0	0	11
4/12 vs. IND	W	25:10	2-4	0-1	3-3	1	0	1	0	1	1	0	1	7
4/10 vs. MEM	W	26:34	2-5	1-4	2-6	0	4	4	0	1	1	0	0	7
4/7 at LAC	L	25:17	4-4	0-0	3-4	1	2	3	0	2	0	0	0	11
4/6 at LAL	L					Ina	active -	Injury						

Injury List — Missed 2 games due to Left Knee; Soreness (11/5, 11/8); Missed 7 games due to Left Knee; Injury Management (11/11, 11/13, 11/15, 11/17, 11/19, 11/21, 11/22); Missed 2 games due to Right Great Toe; Soreness (3/31, 4/2); Missed 2 games due to Right Great Toe; Sprain (4/3, 4/6)

	2023-24 HIGHS	CAREER HIGHS
PTS	22 at DAL 12/27/23	32 vs. PHX 5/4/21
FGM	7 5 times	10 vs. PHX 5/4/21
FGA	13 3 times	20 vs. IND 5/10/21
3FGM	4 3 times	4 8 times
3FGA	8 3 times	11 vs. OKC 2/21/21
FTM	6 2 times	11 vs. LAC 3/14/22
FTA	7 2 times	13 vs. LAC 3/14/22
OREB	4 3 times	5 at PHI 2/27/21
DREB	6 2 times	8 2 times
TREB	7 4 times	10 vs. IND 5/10/21
ASTS	7 vs. MIL 1/17/24	7 vs. MIL 1/17/24
STLS	4 3 times	4 5 times
BLKS	3 at BKN 2/8/24	3 3 times
MINS	43 vs. MIN 3/8/24	47 vs. PHX 5/4/21

NOTES:

2023-24: Appeared in 69 games (42 starts) for Cleveland. Averaged 9.4 PPG, 3.0 RPG and 1.9 APG in 27.3 MPG. Okoro also shot a career-best .391 3FG% this season. He scored 10+ PTS in 32 games and 20+ PTS in one game.

- Chipped in 16 points, including 4-8 (.500) shooting from beyond the arc and two assists in 27 minutes on Feb. 14 vs. CHI. His four triples tied his career-high from three-pointers made in a game.
- 🕏 Recorded 17 PTS, 3 AST and 1 STL in 27 MIN on Jan. 29 vs. LAC. Okoro scored all 17 of his points in the 1st half, marking his most points scored in an opening half in his career.
- 💗 Finished with a season-high 22 PTS, including 4-7 (.571) shooting from beyond the arc, 3 REB and 1 BLK in 39 MIN on Dec. 27 at DAL.
- Recorded a season-high tying 18 points on 6-9 (.667) shooting from the field, including 3-4 (.750) from the three-point line, three rebounds, three assists and one steal in 32 minutes of play on Dec. 16 vs. ATL.
- Tallied 18 points on 6-10 (.600) shooting from the field, 6 rebounds, 4 assists, 2 steals and 1 block in 32 minutes on Oct. 25 at BKN.

39 at CHI 12/23/23





#9 Craig Porter Jr.

Guard - 6-2 - 185lbs - 02/26/2000 - Wichita State University/USA

Rookie

PERSONAL: Born Feb. 26, 2000... Son of Craig Porter Sr. and Rachel Higginbotham...has four older brothers...was a sport management major at Wichita State...his favorite NBA player growing up was Rajon Rondo...his favorite movie is Holes and is an avid gamer.

	GP	GS	PPG	RPG	APG	SPG	BPG		PG	FG%	3F	G%	FT%		2023-24 HIGHS	CAREER HIGHS
2023-24	51	6	5.6	2.1	2.3	0.41	0.29	_	2.7	.509	_	53	.732	PTS	21 vs. DEN 11/19/23	21 vs. DEN 11/19/23
Career	51	6	5.6	2.1	2.3	0.41	0.29	12	2.7	.509	3	53	.732	FGM	8 at CHI 12/23/23	8 at CHI 12/23/23
	POIN				REB	AST	BLK	S1						FGA	14 at CHI 12/23/23	14 at CHI 12/23/23
0000 04	10		20+	30+	10+	10+	3+	3	+	DBL-D	BL	TPL	-DBL	3FGM	3 vs. BKN 3/10/24	3 vs. BKN 3/10/24
2023-24 Career	12		1		1	1	1	1						3FGA	5 vs. MIA 11/22/23	5 vs. MIA 11/22/23
		-	'		'									FTM	7 vs. DEN 11/19/23	7 vs. DEN 11/19/23
RECENT GAMES		BAIN	L 50 A	00.4	FT 4	O D	DD TD		l pe	L OT	то.		DTO	FTA	7 vs. DEN 11/19/23	7 vs. DEN 11/19/23
OPPONENT 4/14 vs. CHA	W/L	MIN 9:30	FG-A 1-2	3P-A 0-0	FT-A 0-0	OR	DR TR 3 3	A 2	PF 1	ST 1	TO	BS 1	PTS	OREB	4 at DAL 12/27/23	4 at DAL 12/27/23
4/12 vs. IND	W	3.30	1-2	1 0-0	0-0		3 3		-					DREB	8 at DAL 12/27/23	8 at DAL 12/27/23
4/10 vs. MEM	W	1:50	0-0	0-0	0-0	0	0 0	0	0	0	0	0	0	TREB	12 at DAL 12/27/23	12 at DAL 12/27/23
4/7 at LAC	L													ASTS	11 vs. NOP 12/21/23	11 vs. NOP 12/21/23
4/6 at LAL	L	1:33	0-0	0-0	0-0	0	0 0	0	0	0	1	0	0	STLS	3 at DAL 12/27/23	3 at DAL 12/27/23
Injury List — Mis	sed 4 g	ames d	ue to Illne	ess (3/29,	3/31, 4/2	, 4/3)								BLKS	3 vs. UTA 12/20/23	3 vs. UTA 12/20/23

NOTES:

2023-24: Appeared in 51 games (six starts) for Cleveland during his rookie season. Averaged 5.6 points, 2.3 assists and 2.1 rebounds in 12.7 minutes. Scored 10+ PTS in 12 games and had one game with 20+ PTS.

MINS

39 at CHI 12/23/23

Finished with seven points, a career-high 11 assists and one steal in 29 minutes of play in his second career start on Dec. 21 vs. New Orleans. He became the first undrafted Cavaliers rookie to record 11 or more assists since Matthew Dellavedova (4/9/14 vs DET). He is also the third Cavs undrafted rookie to dish out at least 10 assists in a regular season game in franchise history, joining Dellavedova (3 times) and Donald Sloan (4/8/12).

- 💗 Finished with 12 points, a career-high nine assists, three rebounds and one block in 27 mimutes on Nov. 21 at PHI.
- 🔻 Recorded a career-high 21 points on 7-10 (.700) shooting from the field, including a perfect 7-7 from the free throw line, four rebounds, four assists, a game-high tying two steals and one block in 25 minutes off the bench. Porter's 21 points were the most points scored by an undrafted Cavs rookie since Matthew Dellavedova in 2014 (21 points).
- 💗 Finished with 12 points, a career-high five assists, three rebounds and one steal in 16 minutes off the bench on Nov. 17 vs. DET.
- 🛡 Recorded his first career basket in the second quarter on Oct. 31 vs. NYK, finishing with 10 PTS, 4 REB, 2 AST, 2 STL and 1 BLK in 22 MIN off the bench.
- 🔊 Played for the Cavs in the 2023 NBA Summer League in Las Vegas, helping the Cavaliers win their first Summer League Championship

I - GLTW — 2 on the season.; I - GLA — 3 on the season.





#1 Max Strus

Guard/Forward • 6-6 • 215lbs • 03/28/1996 • DePaul/USA

5th Year Pro

PERSONAL: Full name is Max Tanner Strus... is the son of John and Debbie Strus... has an older brother, Marty, and an older sister, Maggie...his mother played basketball and volleyball at DePaul and was inducted into the Athletics Hall of Fame in 2000...his father was a pitcher at Eastern Illinois University...his brother played basketball at Lewis University and his sister played volleyball at the University of Illinois, Chicago...chose his major because he wanted to work in the business side of sports when he was done playing...in his free time he enjoys being outside playing catch or playing golf...his favorite sport other than basketball is baseball where he's a big Chicago White Sox fam...threw out the first pitch prior to the A's-White Sox game on Aug. 18, 2021 at Guaranteed Rate Field...hosted his first Max Strus Basketball Camp at his high school in the summer of 2022 with all the proceeds going to the Weish4Ever Foundation where he is very close with the family...their foundation provides financial support for families with children and young adults battling cancer...wears size 14 sneakers.

	01		110	1/1 0	, AI 0	01 0	DI 0	IVII C	1 0 /0	31 3 /	, 11/0
2023-24	70	70	12.2	4.8	4.0	0.91	0.41	32.0	.418	.351	.794
Career	259	119	10.6	3.2	2.2	0.56	0.23	25.5	.424	.365	.811
	POIN	TS			REB	AST	BLK	STL			
	10+	-	20+	30+	10+	10+	3+	3+	DBL-D	BL '	TPL-DBL
2023-24	44		10		6	1	-	2	5		1
Career	136	6	31	2	7	2	1	4	7		1
ECENT GAME	· S										
LOLINI OANIL											

RECENT GAMES	S													
OPPONENT	W/L	MIN	FG-A	3P-A	FT-A	OR	DR	TR	Α	PF	ST	TO	BS	PTS
4/14 vs. CHA	L	30:35	5-12	4-6	0-0	3	7	10	11	0	0	3	0	14
4/12 vs. IND	W	27:57	2-10	1-5	2-3	2	3	5	9	1	1	0	0	7
4/10 vs. MEM	W	29:42	3-5	2-3	0-1	1	5	6	1	2	1	0	0	8
4/7 at LAC	L	39:13	5-11	4-9	6-6	0	4	4	9	2	1	4	0	20
4/6 at LAL	L	29:37	2-8	1-5	0-0	2	4	6	4	1	0	2	0	5

Injury List — Missed 12 games due to Right Knee; Strain (3/5, 3/6, 3/8, 3/10, 3/11, 3/13, 3/16, 3/18, 3/20, 3/22, 3/24, 3/25)

	2023-24 HIGHS	CAREER HIGHS
PTS	27 at BKN 10/25/23	32 at ORL 12/17/21
FGM	9 4 times	11 at ORL 12/17/21
FGA	22 at CHI 12/23/23	24 at WAS 11/18/22
3FGM	7 2 times	9 at BOS 1/31/22
3FGA	17 at CHI 12/23/23	17 2 times
FTM	6 at LAC 4/7/24	6 2 times
FTA	6 2 times	8 at DET 12/19/21
OREB	4 at MEM 2/1/24	5 vs. OKC 1/10/23
DREB	12 at BKN 10/25/23	12 at BKN 10/25/23
TREB	12 2 times	12 2 times
ASTS	11 vs. CHA 4/14/24	11 vs. CHA 4/14/24
STLS	4 2 times	4 2 times
BLKS	2 4 times	2 8 times
MINS	44 at PHI 11/21/23	45 at WAS 11/18/22

NOTES:

2023-24: Appeared in 70 games (all starts) in his first season in Cleveland. Averaged career-high in PTS (12.2 PPG), REB (4.8 RPG), AST (4.0 APG), STL (0.91 SPG), BLK (0.41 BPG) and MIN (32.0 MPG). He recorded five double-doubles and one triple double on the season (14 PTS, 11 AST, 10 REB on April 14 vs. CHA). He scored 10+ PTS in 44 games and 20+ PTS in 10 games.

- On Feb. 27 vs. DAL, Strus shot a perfect 5-5 from the three-point line in the final 3:42, including a stretch of four consecutive triples and the game-winning buzzer-beater. According to ESPN Stats and Info, his 59 -foot shot at the buzzer was the second longest game winning buzzer beater in the three-point era (since 1979-80, behind only Devonte' Grahams 61-foot shot at OKC in 2021). Strus' five triples in the fourth quarter also tied a career high in three-pointers in any quarter. He finished the night with 21 points on 7-12 (.583) shooting from the field, including 7-10 (.700) shooting from the three-point line, four assists, four rebounds and two blocks in 26 minutes of play.
- Recorded 26 PTS, 7 AST, 2 STL and 1 BLK in 41 MIN on Dec. 23 at CHI.
- Tallied a team-high tying 27 PTS, including 7-13 (.538) shooting from beyond the arc, a game-high 12 REB, 2 AST, 1 STL and 1 BLK in 39 MIN during his first career game with the Cavaliers on Oct. 25. Strus' 7

 3FGM tied the most triples made in a players debut with a new team in NBA history. It was his third career double-double and he joined Kevin Love as the only players in Cavaliers history to record 27+ PTS, 12+

 REB and 7+ triples in a game. It was the fourth game of his career scoring 27 or more points.
- Finished with 20 points, 11 rebounds, five assists and one block in 37 minutes on Nov. 26 vs. TOR. He scored all 20 of his points in the 3rd quarter on 8-10 (.800) shooting from the field, including shooting 4-4 from beyond the arc. His 20 points in the quarter tied his career-high for points in any quarter (20 PTS in 2nd Q on Dec. 17, 2021 at ORL). 2022-23:
- Appeared in 80 games (33 starts) for the Miami Heat, averaging 11.5 points (.410 FG%, .876 FT%), 3.2 rebounds and 2.1 assists in 28.4 minutes







#13 Tristan Thompson

Forward/Center • 6-10 • 250lbs • 03/13/1991 • Texas/Canada

13th Year Pro

PERSONAL: Full name is Tristan Trevor James Thompson...son of Trevor and Andrea Thompson...a native of Toronto, Canada...McDonald's All-American as a high school senior and member of the World Select Team at the 2010 Nike Hoop Summit...played for Team Canada in the FIBA Americas Tournament in Caracas, Venezuela during the summer of 2013... favorite food is chicken teriyaki...his first job was a paper boy...favorite sport other than basketball is football...favorite TV show is Martin...favorite movie is Coming to America...favorite game is Monopoly...was a member of the Cleveland Cavaliers 2016 NBA Championship team.

	GP	GS	PPG	RPG	APG	SPG	BPG	MPG	FG%	3FG%	6 FT%
2023-24	49	0	3.3	3.6	1.0	0.24	0.29	11.2	.608	.000	.288
Career	779	478	8.7	8.1	1.0	0.48	0.66	25.8	.521	.256	.597
	POIN	TS			REB	AST	BLK	STL			
	10-	÷ .	20+	30+	10+	10+	3+	3+	DBL-D	BL '	TPL-DBL
2023-24	2				1			1	1		
Career	340)	21	1	289		39	16	186		
RECENT GAME	S										
OPPONENT	W/L	MIN	FG-A	3P-A	FT-A	OR	DR TR	A	PF ST	то п	BS PTS

RECEIVE OAME	•													
OPPONENT	W/L	MIN	FG-A	3P-A	FT-A	OR	DR	TR	Α	PF	ST	TO	BS	PTS
4/14 vs. CHA	L	11:53	3-7	0-0	0-2	2	1	3	0	0	0	0	0	6
4/12 vs. IND	W													
4/10 vs. MEM	W													
4/7 at LAC	L													
4/6 at LAL	L	00:46	0-0	0-0	0-0	0	1	1	0	0	0	0	0	0
I - I S _ 10 on the	0 50250	n I.TS	10 on	the sees	on									

I - LS — 10 on the season., **I - TS** — 10 on the season.

5 at DET 1/9/20 5 at DET 1/9/20 0 at DET 1/9/20
0 at DET 1/9/20
ATL 0/40/00
vs. ATL 2/12/20
2 times
3 times
3 at BKN 1/6/17
2 at CHI 10/31/14
4 at NYK 12/7/16
2 vs. NYK 1/20/20
vs. CHI 1/25/20
6 times
vs. CHI 10/30/19
8 vs. PHI 11/9/13
3 2 4 2

NOTES:

- 💗 2023-24: Appeared in 49 games this season with Cleveland. Averaged 3.3 PPG and 3.6 RPG in 11.2 MPG. Scored 10+ PTS in two games and recorded one double-double.
- 🤊 Chipped in 10 points on 5-7 (.714) shooting from the field, five rebounds, four assists and a career-high tying four stelas in 18 minutes off the bench on Dec. 20 vs. Utah.
- 🦁 Recorded his first double-double of the season with 10 PTS on 5-7 (.714) shooting from the field, a game-high 13 REB, 2 AST and 2 BLK in a season-high 29 MIN off the bench on Dec. 11 at ORL. It was his first double-double since Dec. 8, 2021 vs. ORL (14 PTS, 10 REB). The last double-double Thompson recorded as a member of the Cavs was on Feb. 26, 2020 vs. PHI (14 PTS, 14 REB).
- Signed with the Cavs as a free agent on September 12, 2023.
- 2022-23: Appeared in six postseason games with the Los Angeles Lakers, averaging 1.8 points and 1.7 rebounds in 5.3 minutes.
- 💗 FRANCHISE LEADER: In the Cleveland Cavaliers record book, Thompson still ranks among the franchise's all-time leaders in offensive rebounds (second, 2,115), total rebounds (third, 5,393), defensive rebounds (fifth, 3.278), blocks (sixth, 447), games played (seventh, 619) and minutes (eighth, 17.373). His 447 consecutive regular season games played from Feb. 10, 2012 to April 4, 2017 remains the longest streak in Cavaliers history.



CAREER HIGHS





#32 Dean Wade

Forward - 6-10 - 219lbs - 11/20/1996 - Kansas State/USA

5th Year Pro

PERSONAL: Full name is Dean Jackson Wade...graduated in May 2019 with a bachelor's degree in social science...father, Jay, lettered one season on the Kansas State football team...mother, Trish, played volleyball and basketball at Barton Community College and is in the school's Hall of Fame...has an older sister, Teresa, who was an all-state volleyball player at St. John and the 2010 Class 1A State Division I MVP...his first job was a lifeguard...he is an avid Kansas City Chiefs fan.

	GP	GS	PPG	RPG	APG	SPG	BPG	MPG	FG%	3FG%			2023-24 H
2023-24	54	32	5.4	4.0	0.8	0.74	0.46	20.5	.414	.391	.769	PTS	23 vs. BOS 3/5/2
Career	224	92	5.2	3.4	0.9	0.60	0.35	19.0	.433	.371	.714	FGM	8 vs. BOS 3/5/24
	POIN	TS			REB	AST	BLK	STL				FGA	12 at CHI 12/23/
	10+		20+	30+	10+	10+	3+	3+	DBL-DI	BL '	TPL-DBL		
2023-24	7		2		1			5				3FGM	6 2 times
Career	38		4		5		2	14	2			3FGA	10 2 times
							_					FTM	4 vs. BKN 1/11/2
RECENT GAME	S											FTA	4 vs. BKN 1/11/2
OPPONENT	W/L	MIN	FG-A	3P-A	FT-A	OR D	R TR	A PF	ST	TO E	S PTS		
												OPER	12 times

RECENT GAMES	RECENT GAMES													
OPPONENT	W/L	MIN	FG-A	3P-A	FT-A	OR	DR	TR	Α	PF	ST	TO	BS	PTS
4/14 vs. CHA	L		Inactive - Injury											
4/12 vs. IND	W		Inactive - Injury											
4/10 vs. MEM	W		Inactive - Injury											
4/7 at LAC	L		Inactive - Injury											
4/6 at LAL	L		Inactive - Injury											
	1 114 11 10 1 1 1 1 1 1 1 1 1 1 1 1 1 1													

Injury List — Missed 3 games due to Illness (10/25, 2/12, 2/14); Missed 6 games due to Right Ankle; Sprain (11/22, 11/25, 11/26, 11/28, 11/30, 12/2); Missed 2 games due to Right Knee; Soreness (3/16, 3/18); Missed 14 games due to Right Knee; Sprain (3/20, 3/22, 3/24, 3/25, 3/27, 3/29, 3/31, 4/2, 4/3, 4/6, 4/7, 4/10, 4/12, 4/14)

I - P — 2 on the season.; NWT - P — 1 on the season.

	2023-24 110113	CAREER HIGHS
PTS	23 vs. BOS 3/5/24	23 vs. BOS 3/5/24
FGM	8 vs. BOS 3/5/24	8 3 times
FGA	12 at CHI 12/23/23	14 2 times
3FGM	6 2 times	6 4 times
3FGA	10 2 times	11 vs. PHI 4/1/21
FTM	4 vs. BKN 1/11/24	4 3 times
FTA	4 vs. BKN 1/11/24	5 4 times
OREB	4 2 times	5 vs. GSW 11/18/21
DREB	9 2 times	10 3 times
TREB	10 vs. DEN 11/19/23	12 3 times
ASTS	3 4 times	5 vs. GSW 11/18/21
STLS	3 5 times	3 14 times
BLKS	2 7 times	3 2 times
MINS	37 vs. IND 10/28/23	40 vs. GSW 11/18/21

NOTES:

2023-24: Appeared in 54 games (32 starts) for Cleveland. Averaged 5.4 PPG and 4.0 RPG in a career-high 20.5 MPG. Scored 10+ PTS in seven games and 20+ PTS in two games. Finished with a career-high 23 points on 8-11 (.727) shooting from the field, including 6-9 (.667) from the three-point line, eight rebounds and two steals in 21 minutes off the bench on March 5 vs. BOS. Wade scored 20 of his 23 points in the fourth quarter, marking the most points scored in any quarter of his career. He also shot a perfect 7-7 from the field and 5-5 from the three-point line in the final period. His six three-pointers in the win tied his career high. He was the 7th player in NBA history to record 20+ PTS in the final quarter on a perfect 7-7 or better from the field with 5+ triples.

- Chipped in 17 points, including 5-6 (.833) shooting from the three-point line, five rebounds and one steal in 25 minutes on Jan. 20 at ATL.
- Recorded 12 points, including 4-10 (.400) shooting from the three-point line, seven rebounds, three assists and two steals in 26 minutes on Jan. 15 vs. CHI.
- Contributed a season-high 20 points on 7-11 (.636) shooting from the field, including 6-8 (.750) shooting from the three-point line, a game-high nine rebounds and two blocks in 26 minutes of play on Dec. 21 vs New Orleans. His six three-pointers tied his career high in three-pointers made in a single game. He also recorded 20+ points for the third time in his NBA career.
- Contributed a season-high 16 points on 5-8 (.625) shooting from the field, including 4-7 (.571) from the three-point line, five rebounds, three assists and one steal in 22 minutes on Dec. 16 vs. ATL. With his fourth and final three of the night Wade made his 200th career three-pointer.
- Recorded eight points and five rebounds in 14 minutes off the bench on Dec. 6 vs. ORL.
- Chipped in 8 points and a season-high seven rebounds in 17 minutes off the bench on Nov. 11 at GSW.



NO.	PLAYER	POS.	HT.	WT.	BIRTHDATE	PRIOR TO NBA/HOME COUNTRY	NBA EXP.
31	Jarrett Allen	С	6-11	248	04/21/1998	Texas/USA	7th
21	Emoni Bates*	F	6-9	190	01/28/2004	Eastern Michigan University/USA	R
10	Darius Garland	G	6-1	186	01/26/2000	Vanderbilt/USA	5th
2	Ty Jerome	G	6-5	200	07/08/1997	Virginia/USA	5th
30	Damian Jones	С	7-0	245	06/30/1995	Vanderbilt/USA	8th
3	Caris LeVert	G	6-6	205	08/25/1994	Michigan/USA	8th
5	Sam Merrill	G	6-4	205	05/15/1996	Utah State/USA	4th
45	Donovan Mitchell	G	6-3	215	09/07/1996	Louisville/USA	7th
4	Evan Mobley	F/C	7-0	215	06/18/2001	USC/USA	3rd
15	Isaiah Mobley*	F	6-10	240	09/24/1999	USC/USA	2nd
24	Marcus Morris Sr.	F	6-8	235	09/02/1989	Kansas/USA	13th
8	Pete Nance*	F	6-11	230	02/19/2000	UNC/USA	R
20	Georges Niang	F	6-7	235	06/17/1993	Iowa State/USA	8th
35	Isaac Okoro	G	6-6	225	01/26/2001	Auburn/USA	4th
9	Craig Porter Jr.	G	6-2	185	02/26/2000	Wichita State University/USA	R
1	Max Strus	G/F	6-6	215	03/28/1996	DePaul/USA	5th
13	Tristan Thompson	F/C	6-10	250	03/13/1991	Texas/Canada	13th
32	Dean Wade	F	6-10	219	11/20/1996	Kansas State/USA	5th

^{*}Player under two-way contract

STAFF

HEAD COACH

J.B. Bickerstaff (Minnesota)

ASSOCIATE HEAD COACH

Greg Buckner (Clemson)

ASSISTANT COACHES

Luke Walton (Arizona) J.J. Outlaw (Villanova) Sidney Lowe (North Carolina State) Dan Geriot (Richmond) Nate Reinking (Kent State)

SR. DIRECTOR, PLAYER HEALTH/HEAD ATHLETIC TRAINER

Stephen Spiro (Temple)

HEAD STRENGTH AND CONDITIONING COORDINATOR

Derek Millender (South Alabama)

PRONUNCIATION GUIDE

Emoni Bates (e-MON-e); Georges Niang (George KNEE-yang); Isaac Okoro (oh-CORE-oh); Max Strus (str-OOS)



THE LAST TIME		2023-24 SEASON IN REVIEW
Y CAVALIERS	AN INDIVIDUAL	BY OPPONENT
PTS, Donovan Mitchell: (CLE W, 129-120) vs. Indiana, 04/12/24	AN INDIVIDUAL Scored 30+ points	32 PTS, Jake LaRavia: (CLE W, 110-98) vs. Memphis, 04/10/24
PTS, Donovan Mitchell: (CLE W, 114-106) @ Washington, 02/07/24	Scored 40+ points	40 PTS, Devin Booker. (CLE L, 101-122) @ Phoenix, 04/03/24
PTS, Donovan Mitchell: (CLE W, 145-134 (OT)) vs. Chicago, 01/02/23	Scored 50+ points	50 PTS, Damian Lillard: (CLE W, 119-113) @ Portland, 01/12/23
REB, Jarrett Allen: (CLE L, 104-107) vs. Miami, 03/20/24	Had 15+ Rebounds	18 REB, Nikola Jokic: (CLE L, 101-130) @ Denver, 03/31/24
REB, Jarrett Allen: (CLE L, 104-107) vs. Miami, 03/20/24	Had 20+ Rebounds	26 REB, Andre Drummond: (CLE L, 123-132 (20T)) @ Chicago, 02/28/24
REB, Anderson Varejão: (CLE W, 87-81 (OT)) vs. Orlando, 01/02/14	Had 25+ Rebounds	26 REB, Andre Drummond: (CLE L, 123-132 (2OT)) @ Chicago, 02/28/24
AST, Caris LeVert: (CLE L, 123-132 (2OT)) @ Chicago, 02/28/24	Had 15+ assists	16 AST, Nikola Jokic: (CLE L, 101-130) @ Denver, 03/31/24
AST, Andre Miller: (CLE L, 91-94) vs. Philadelphia, 12/15/01	Had 20+ assists	20 AST, Russell Westbrook: (CLE L, 124-148) vs. Oklahoma City, 01/20/18
BLK, Evan Mobley: (CLE W, 114-105) @ Washington, 02/25/24	Had 5+ Blocks	6 BLK, Anthony Davis: (CLE L, 97-116) @ LA Lakers, 04/06/24
BLK, Larry Nance: (CLE W, 104-96) vs. New York, 01/07/89	Had 10+ Blocks	10 BLK, Calvin Booth: (CLE W, 104-96) @ Oklahoma City, 01/13/04
STL, Darius Garland: (CLE L, 118-120) @ LA Clippers, 04/07/24	Had 5+ Steals	5 STL, Bam Adebayo: (CLE L, 84-121) @ Miami, 03/24/24
FGM/12 FGM, Jarrett Allen/Donovan Mitchell: (CLE W, 129-120) vs. diana, 04/12/24	Made 10+ Field Goals	10 FGM, Jake LaRavia: (CLE W, 110-98) vs. Memphis, 04/10/24
FGM, Donovan Mitchell: (CLE W, 111-102) vs. Brooklyn, 01/11/24	Made 15+ Field Goals	17 FGM, Luka Dončić: (CLE W, 121-119) vs. Dallas, 02/27/24
FGM, Donovan Mitchell: (CLE W, 145-134 (OT)) vs. Chicago, 01/02/23	Made 20+ Field Goals	21 FGM, Jamal Murray: (CLE L, 103-120) vs. Denver, 02/19/21
3FGM, Darius Garland: (CLE L, 111-117) vs. Phoenix, 03/11/24	Made 7+ 3-Pointers	8 3FGM, Jake LaRavia: (CLE W, 110-98) vs. Memphis, 04/10/24
3FGM, Donovan Mitchell: (CLE W, 129-120) vs. Indiana, 04/12/24	10+ 3-Pointer Attempts	11 3FGM, Nick Smith Jr.: (CLE L, 110-120) vs. Charlotte, 04/14/24
FTM, Jarrett Allen: (CLE W, 113-104 (OT)) vs. Minnesota, 03/08/24	Made 15+ Free Throws	16 FTM, Paul George: (CLE L, 118-120) @ LA Clippers, 04/07/24
FTM, Donovan Mitchell: (CLE W, 145-134 (OT)) vs. Chicago, 01/02/23	Made 20+ Free Throws	23 FTM, Dwyane Wade: (CLE L, 89-92) @ Miami, 02/01/07
B, Isaac Okoro: (CLE W, 128-121) vs. Detroit, 01/31/24	Made 5+ Fast Breaks	6 FB, Jaylen Brown: (CLE L, 103-141) @ Boston, 01/24/2
lever Has Happened *	10+ Fast Break Attempts	* Never Has Happened
TO, Emoni Bates: (CLE L, 110-120) vs. Charlotte, 04/14/24	5+ Turnovers	5 TO, Tyrese Haliburton: (CLE W, 129-120) vs. Indiana, 04/12/24
FD, Jarrett Allen: (CLE W, 113-104 (OT)) vs. Minnesota, 03/08/24	10+ Fouls Drawn	10 FD, Cam Thomas: (CLE W, 111-102) vs. Brooklyn, 01/11/24
9.1 OR, Dean Wade: (CLE L, 106-112) vs. Boston, 03/04/20	200+ Offensive Rating	218.0 OR, Tony Bradley: (CLE L, 113-126) vs. Utah, 03/02/20
lever Has Happened *	200+ Defensive Rating	* Never Has Happened
FGM/12 FGM, Jarrett Allen/Donovan Mitchell: (CLE W, 129-120) vs. diana, 04/12/24	Two Players with 10+ Field Goals Made	11 FGM/10 FGM, D'Angelo Russell/LeBron James: (CLE L, 97-116) @ LA Lakers, 04/06/24
BFGM/5 3FGM, Sam Merrill/Max Strus: (CLE L, 111-118) @ Charlotte, /27/24	Two Players with 5+ 3-Pointers Made	5 3FGM/5 3FGM, Devin Booker/Royce O'Neale: (CLE L, 101-122) @ Phoenix, 04/03/24
PTS, 10 REB, 11 AST, Max Strus: (CLE L, 110-120) vs. Charlotte, /14/24	Had a triple-double	26 PTS, 18 REB, 16 AST, Nikola Jokic: (CLE L, 101-130) @ Denver, 03/31/24
PTS, 20 REB, Jarrett Allen: (CLE L, 104-107) vs. Miami, 03/20/24	Had a 20/20 game	21 PTS, 20 REB, Domantas Sabonis: (CLE L, 102-111) vs. Indiana 05/10/21
t period, Donovan Mitchell: (CLE W, 129-120) vs. Indiana, 04/12/24	Had a four-point play A TEAM	1st period, Tobias Harris: (CLE W, 117-114) vs. Philadelphia, 03/29/24
9 PTS, (CLE W, 129-120) vs. Indiana, 04/12/24	Scored 120+ points	120 PTS, (CLE L, 110-120) vs. Charlotte, 04/14/24
6 PTS, (CLE W, 136-110) vs. Sacramento, 02/05/24	Scored 130+ points	130 PTS, (CLE L, 101-130) @ Denver, 03/31/24
0 PTS, (CLE W, 140-101) vs. Washington, 01/03/24	Scored 140+ points	141 PTS, (CLE L, 105-141) vs. Portland, 05/05/2
4 PTS, (CLE W, 154-153 (4OT)) vs. LA Lakers, 01/29/80	Scored 150+ points	153 PTS, (CLE W, 154-153 (4OT)) vs. LA Lakers, 01/29/80
14 (43-70), (CLE W, 122-99) vs. Utah, 12/19/22	Shot .600+ from the field	.616 (53-86), (CLE L, 115-135) vs. Toronto, 04/10/2
PTS, (CLE W, 115-92) vs. Charlotte, 03/25/24	Won by 20+ points	21 PTS, (CLE L, 101-122) @ Phoenix, 04/03/24
PTS, (CLE W, 135-95) vs. Milwaukee, 01/17/24	Won by 30+ points	37 PTS, (CLE L, 84-121) @ Miami, 03/24/24
PTS, (CLE W, 110-67) vs. Philadelphia, 01/15/94	Won by 40+ points	41 PTS, (CLE L, 92-133) vs. LA Clippers, 02/09/20
PTS, (CLE W, 148-80) vs. Miami, 12/17/91	Won by 50+ points	55 PTS, (CLE L, 57-112) @ LA Lakers, 01/11/1
REB, (CLE W, 110-100) @ Detroit, 03/01/24	Had 60+ rebounds	61 REB, (CLE W, 113-104 (OT)) vs. Minnesota, 03/08/24
AST, (CLE W, 129-113) @ Utah, 04/02/24	Had 35+ assists	36 AST, (CLE L, 110-120) vs. Charlotte, 04/14/24



THE LAST TIME		2023-24 SEASON IN REVIEW
50 FGM, (CLE W, 129-120) vs. Indiana, 04/12/24	Made 50+ field goals	50 FGM, (CLE L, 101-130) @ Denver, 03/31/24
20 3FGM, (CLE W, 116-95) @ New Orleans, 03/13/24	Made 20+ 3-pointers	21 3FGM, (CLE L, 101-130) @ Denver, 03/31/24
35 FTM, (CLE W, 105-94) vs. LA Clippers, 02/05/15	Made 35+ free throws	35 FTM, (CLE L, 108-112) vs. Philadelphia, 04/03/22
1st OT, (CLE W, 113-104 (OT)) vs. Minnesota, 03/08/24	Overtime Win	2nd OT, (CLE L, 123-132 (2OT)) @ Chicago, 02/28/24
2nd OT, (CLE W, 132-122 (2OT)) vs. Charlotte, 11/18/22	Double-Overtime Win	2nd OT, (CLE L, 123-132 (2OT)) @ Chicago, 02/28/24
* Never Has Happened *	Triple-Overtime Win	3rd OT, (CLE L, 139-148 (3OT)) vs. Brooklyn, 02/13/19
4th OT, (CLE W, 154-153 (4OT)) vs. LA Lakers, 01/29/80	Quadruple-Overtime Win	4th OT, (CLE L, 129-131 (4OT)) vs. Portland, 10/18/74
	THE CAVALIERS (SINGLE-SEASON)	
1/26/2024 — 2/10/2024 (9)	Won 5 straight	-
11/11/2017 — 12/6/2017 (13)	Won 10 straight	-
1/3/2024 — 2/5/2024 (9)	Won 5 straight at home	-
11/7/2017 — 1/2/2018 (13)	Won 10 straight at home	-
1/19/2015 — 4/5/2015 (18)	Won 15 straight at home	-
1/26/2024 — 2/10/2024 (6)	Won 5 straight on road	-
* Never Has Happened *	Won 10 straight on road	_
* Never Has Happened *	Won 15 straight on road	-
11/7/2022 — 11/16/2022 (5)	Lost 5 straight	-
4/23/2021 — 5/10/2021 (11)	Lost 10 straight	-
4/28/2021 — 5/10/2021 (7)	Lost 5 straight at home	-
11/7/2022 — 11/25/2022 (5)	Lost 5 straight on road	-





CAVALIERS RECORD WHEN	OVERALL	HOME	ROAD
Outrebounding opponent	34-10	18-6	16-4
Outrebounded by opponent	14-23	8-9	6-14
Tied in Rebounding	0-1	0-0	0-1
Shooting better than opponent	42-7	22-2	20-5
Shooting worse than opponent	6-27	4-13	2-14
Shooting same than opponent	0-0	0-0	0-0
More FTM than opponent	25-14	13-8	12-6
Less FTM than opponent	22-18	12-7	10-11
Same FTM than opponent	1-2	1-0	0-2
More 3FGM than opponent	33-11	18-5	15-6
Less 3FGM than opponent	10-22	4-9	6-13
Same 3FGM than opponent	5-1	4-1	1-0
More assists than opponent	35-14	20-7	15-7
Less assists than opponent	11-18	4-8	7-10
Same assists than opponent	2-2	2-0	0-2
More turnovers than opponent	21-18	11-7	10-11
Less turnovers than opponent	22-13	11-6	11-7
Same turnovers than opponent	5-3	4-2	1-1
Bench outscores opponent bench	27-15	16-5	11-10
Opponent bench outscores CLE	21-18	10-9	11-9
Bench scoring equal	0-1	0-1	0-0
Scoring less than 80 points	0-0	0-0	0-0
Scoring between 80-89 points	0-1	0-0	0-1
Scoring between 90-99 points	1-8	0-4	1-4
Scoring between 100-109	9-10	5-5	4-5
Scoring 110 or more points	38-15	21-6	17-9
Opponent scores less than 80	0-0	0-0	0-0
Opponent scores between 80-89	1-0	0-0	1-0
Opponent scores between 90-99	13-0	5-0	8-0
Opponent scores between 100-109	19-8	11-5	8-3
Opponent scores 110 or more	15-26	10-10	5-16

NUMBER OF TIMES RECORDING	POINTS			REB	AST	BLK	STL		
	10+	20+	30+	10+	10+	3+	3+	DD	TD
Jarrett Allen	70	22	2	45		7	3	42	
Emoni Bates									
Sharife Cooper									
Darius Garland	50	19	4		6		6	6	
Ty Jerome									
Damian Jones	1					1			
Caris LeVert	50	15	2	1	5		8	6	
Sam Merrill	23	3							
Donovan Mitchell	55	44	21	3	3	1	15	6	
Evan Mobley	44	14	1	25		8	3	22	
Isaiah Mobley	1								
Marcus Morris Sr.	2								
Pete Nance									
Georges Niang	42	3	1	1			2		
Isaac Okoro	32	1				1	3		
Craig Porter Jr.	12	1		1	1	1	1		
Ricky Rubio									
Zhaire Smith									
Max Strus	44	10		6	1		2	5	1
Tristan Thompson	2			1			1	1	
Dean Wade	7	2		1			5		

	PTS	REB	AST	BLK	STL	MIN
Jarrett Allen	11	49	2	35	10	10
Emoni Bates				2	1	
Sharife Cooper						
Darius Garland	14		30	3	13	17
Ty Jerome				1		
Damian Jones				4	1	
Caris LeVert	7	3	20	15	19	5
Sam Merrill	4	1	1	2	1	2
Donovan Mitchell	36	2	25	12	27	29
Evan Mobley	5	24	7	27	12	
saiah Mobley				1	1	
Marcus Morris Sr.				1	1	
Pete Nance				1		
Georges Niang	5	2		9	6	1
saac Okoro		1	2	13	12	4
Craig Porter Jr.	1	1	6	10	4	1
Ricky Rubio						
Zhaire Smith						
Max Strus	5	7	6	12	11	13
Tristan Thompson	-	1		9	1	
Dean Wade	2	2		7	8	

AST USED	GAME	FORWARD	FORWARD	CENTER	GUARD	GUARD	RECORD
1/25	at Nets	Max Strus	Isaac Okoro	Evan Mobley	Donovan Mitchell	Darius Garland	1-0
1/28	vs. Pacers	Isaac Okoro	Dean Wade	Evan Mobley	Max Strus	Caris LeVert	0-1
/31	vs. Knicks	Isaac Okoro	Dean Wade	Evan Mobley	Max Strus	Donovan Mitchell	0-2
/1	at Knicks	Georges Niang	Isaac Okoro	Evan Mobley	Donovan Mitchell	Max Strus	1-0
/15	at Trail Blazers	Dean Wade	Evan Mobley	Jarrett Allen	Max Strus	Donovan Mitchell	1-0
/21	at 76ers	Dean Wade	Evan Mobley	Jarrett Allen	Max Strus	Darius Garland	3-0
/22	vs. Heat	Max Strus	Evan Mobley	Jarrett Allen	Craig Porter Jr.	Darius Garland	0-1
/27	at Mavericks	Isaac Okoro	Dean Wade	Jarrett Allen	Max Strus	Craig Porter Jr.	3-1
6	at Bucks	Isaac Okoro	Dean Wade	Jarrett Allen	Max Strus	Donovan Mitchell	11-3
19	vs. Clippers	Isaac Okoro	Evan Mobley	Jarrett Allen	Donovan Mitchell	Donovan Mitchell	1-0
	at Grizzlies	Max Strus	Dean Wade	Jarrett Allen	Donovan Mitchell	Darius Garland	2-3
	at Pistons	Max Strus	Evan Mobley	Jarrett Allen	Isaac Okoro	Darius Garland	1-0
i	vs. Celtics	Isaac Okoro	Evan Mobley	Jarrett Allen	Sam Merrill	Darius Garland	1-0
	vs. Timberwolves	Georges Niang	Dean Wade	Jarrett Allen	Isaac Okoro	Darius Garland	1-1
6	at Rockets	Isaac Okoro	Georges Niang	Jarrett Allen	Donovan Mitchell	Darius Garland	1-1
2	at Timberwolves	Isaac Okoro	Georges Niang	Jarrett Allen	Caris LeVert	Darius Garland	1-4
15	vs. Hornets	Isaac Okoro	Evan Mobley	Jarrett Allen	Caris LeVert	Darius Garland	1-1
7	at Hornets	Isaac Okoro	Evan Mobley	Jarrett Allen	Max Strus	Darius Garland	0-4
,	at Clippers	Max Strus	Evan Mobley	Jarrett Allen	Caris LeVert	Darius Garland	1-1
2	vs. Pacers	Max Strus	Evan Mobley	Jarrett Allen	Donovan Mitchell	Darius Garland	18-10
14	vs. Hornets	Isaac Okoro	Evan Mobley	Jarrett Allen	Max Strus	Craig Porter Jr.	0-1



7	
C.	

IAME arrett Allen Sharife Cooper Barius Garland	INJURY/ILLNESS Left Ankle; Bone Bruise Inactive - G League On Assignme	DATES OUT 10/25 through 11/1/23	GAMES MISSED
Sharife Cooper		10/25 through 11/1/23	
	Inactive - G League On Accionmo		5
Parius Garland			1
	Left Hamstring; Strain	10/27 through 11/1/23	4
	Neck; Strain	11/15; 11/26	2
	Jaw; Fracture	12/16/23 through 1/29/24	19
	Low Back; Contusion	4/14	1
y Jerome	Right Ankle; Sprain	10/28 through 12/29/23; 1/3 through 1/26/24	40
	Right Ankle; Surgery	1/29 through 2/8/24; 2/12 through 2/22/24; 2/25 through 3/11/24; 3/18 through 3/20/24; 3/24 through 4/14/24	34
	RT Ankle Surgery	2/23	1
aris LeVert	Left Hamstring; Soreness	10/31	1
	Left Knee; Soreness	11/19 through 11/21/23; 4/14	3
	Left Knee; Injury Management	12/2 through 12/11/23	4
	Left Knee; Tendonitis	12/23 through 12/27/23	2
	Right Wrist; Sprain	1/20 through 1/24/24	3
	Right Elbow; Sprain	3/1 through 3/3/24	2
	Right Wrist; Soreness	3/29	1
am Merrill	Illness	11/8 through 11/11/23; 2/14	3
ani ivieniii			1
	Right Wrist; Soreness	12/21	2
	Right Wrist; Sprain	12/23 through 12/27/23	-
	Neck; Strain	4/10 through 4/14/24	3
onovan Mitchell	Right Hamstring; Soreness	10/28	
	Right Hamstring; Strain	11/17 through 11/22/23	4
	Illness	12/20 through 12/27/23; 2/22 through 2/23/24	6
	Left Knee; Soreness	3/1 through 3/3/24	2
	Left Knee; Bone Bruise	3/5 through 3/11/24	5
	Nasal; Fracture	3/18 through 3/27/24	6
	Left Knee; Injury Management	4/2; 4/7; 4/14	3
van Mobley	Left Knee; Soreness	12/8 through 12/11/23	2
	Left Knee; Injury Management	12/12; 12/16 through 12/18/23; 2/1	4
	Left Knee; Management	12/14	1
	Left Knee; Surgery	12/20/23 through 1/26/24	16
	Left Ankle; Sprain	3/6 through 3/22/24	9
ete Nance	Inactive - G League On Assignme		1
aac Okoro	Left Knee; Soreness	11/5 through 11/8/23	2
	Left Knee; Injury Management	11/11 through 11/22/23	7
	Right Great Toe; Soreness	3/31 through 4/2/24	2
	Right Great Toe; Sprain	4/3 through 4/6/24	2
raig Porter Jr.	Inactive - G League On Assignme		3
alg Foller St.	Illness	3/29 through 4/3/24	4
ialos Dukia			· ·
icky Rubio	Inactive - Not With Team	10/25/23 through 1/5/24	35
ax Strus	Right Knee; Strain	3/5 through 3/25/24	12
istan Thompson	Inactive - League Suspension	2/3; 2/7 through 2/10/24; 2/23 through 2/25/24; 2/28 through 3/1/24; 3/6	9
	Inactive - Team Suspension	2/5; 2/12 through 2/22/24; 2/27; 3/3 through 3/5/24; 3/8 through 3/11/24	10
	League Suspension	3/13	1
ean Wade	Illness	10/25; 2/12 through 2/14/24	3
	Right Ankle; Sprain	11/22 through 12/2/23	6
	Inactive - Personal	3/10 through 3/11/24	2
	Personal Reasons	3/13	1
	Right Knee; Soreness	3/16 through 3/18/24	2
	Right Knee; Sprain	3/20 through 4/14/24	14





Michael Mich					
Assumption			CLEVELAND CAVALIERS		OPPONENTS
ts in a Quarter 12	Points	45	Donovan Mitchell vs. DET 01/31/2024	45	Luka Dončić vs. DAL 02/27/2024
15 m a Half 29		45	Donovan Mitchell vs. BKN 01/11/2024		
Decision 15	oints in a Quarter	22	Caris LeVert (1st) vs. IND 10/28/2023	23	Paul George (4th) at LAC 04/07/2024
15	oints in a Half	29	Donovan Mitchell (2nd) vs. HOU 12/18/2023	29	DeMar DeRozan (2nd) at CHI 02/28/2024
15 Donovan Mitchell vs. OKC 10/27/2023 29 Luka Dončić vs. DAL 02/27/2024 29 Luka Dončić vs. DAL 02/27/2023 20 Luka Dončić vs. DAL 02/27/2024 20 Luka Dončić vs. Dali Dončić vs. DAL 02/27/2024 20 Luka Dončić vs. Dali Dončić	eld Goals	15	Donovan Mitchell vs. BKN 01/11/2024	17	Luka Dončić vs. DAL 02/27/2024
A Goal Attempts 30 Donovam Mitchell vs. BKN 01/H1/2024 29 Luka Dončić vs. DAL 02/27/2024 29 Luka Dončić at DAL 12/27/2023 29 Luka Dončić vs. DAL 02/27/2024 20 Doncić vs. DAL 02/27/2024 20 Doncić vs. DAL 02/27/2024 20 Doncić vs. DAL 02/27/2023 20 Doncić vs. DAL 02/27/2024 20 Doncić vs. DAL 02/27/2023 20		15	Jarrett Allen vs. MIL 12/29/2023		
Company Comp		15	Donovan Mitchell vs. OKC 10/27/2023		
Coal Percentage	eld Goal Attempts	30	Donovan Mitchell vs. BKN 01/11/2024	29	Luka Dončić vs. DAL 02/27/2024
Field Goal 8 Darius Garland at DET 03/01/2024 8 Jake LaRavia vs. MEM 04/10/2024 8 Sam Merrill at ORL 01/22/2024 8 Sam Merrill at ORL 01/22/2024 8 Sam Merrill vs. UTA 12/20/2023 9 FG Attempts 17 Max Strus at CHI 12/23/2023 14 Donte DiVincenzo vs. NYK 03/03/2024 9 TFG Percentage 1,000 Evan Mobley (3.3) at SAS 02/03/2024 1,000 Reggie Jackson (5.5) at DEN 03/31/2024 9 Throws 15 Jarrett Allen vs. MIN 03/08/2024 17 DeMar DeRozan at CHI 02/28/2024 9 Throw Percentage 1,000 Donovan Mitchell (9-9) vs. ATL 11/28/2023 1,000 Paul George (16-16) at LAC 04/07/2024 9 Throw Percentage 1,000 Donovan Mitchell (9-9) vs. ATL 11/28/2023 9 Andre Drummond at CHI 02/28/2024 9 Throw Percentage 1,000 Donovan Mitchell vs. MIN 03/08/2024 19 DeMar DeRozan at CHI 02/28/2024 9 Throw Percentage 1,000 Donovan Mitchell vs. MIN 03/08/2024 19 DeMar DeRozan at CHI 02/28/2024 9 Throw Percentage 1,000 Donovan Mitchell vs. MIN 03/08/2024 19 DeMar DeRozan at CHI 02/28/2024 9 Throw Percentage 1,000 Donovan Mitchell vs. MIN 03/08/2024 19 DeMar DeRozan at CHI 02/28/2024 9 Throw Percentage 1,000 Donovan Mitchell vs. MIN 03/08/2024 18 Josh Hart vs. NYK 03/03/2024 18 Jarrett Allen vs. MIN 03/08/2024 18 Josh Hart vs. NYK 03/03/2024 18 Jarrett Allen vs. MIN 03/08/2024 18 Josh Hart vs. NYK 03/03/2024 19 Terd VanVieet vs. HOU 12/18/2023 26 Andre Drummond at CHI 02/28/2024 20 Darius Garland at LAC 04/07/2024 5 Barn Adebayo at MIN 03/24/2024 21 Darius Garland at CHI 02/28/2024 5 Denois Smith Jr. at BKN 02/08/2024 22 Darius Garland at CHI 02/28/2023 7 Chet Holmgren vs. OKC 10/27/2023 23 Darius Garland at CHI 02/28/2024 5 Denois Smith Jr. at BKN 02/08/2024 24 Darius Garland at CHI 02/28/2023 7 Chet Holmgren vs. OKC 10/27/2023 25 Denois Smith Min Jr. at BKN 02/08/2024 5 Denois Smith Min Jr. at BKN 02/08/2024 25 Darius Garland at CHI 02/28/2023 7 Che	•			29	Luka Dončić at DAL 12/27/2023
Sam Merrill at ORL 01/22/2024 Sam Merrill at ORL 01/22/2024 Sam Merrill vs. UTA 12/20203 14 Donte DiVincenzo vs. NYK 03/03/2024 14 Stephen Curry at GSW 11/11/2023 14 Stephen Curry at GSW 11/11/2023 14 Stephen Curry at GSW 11/11/2023 15 Stephen Curry at GSW 11/11/2024 17 DeMar DeRozan at CHI 02/28/2024 17 DeMar DeRozan at CHI 02/28/2024 17 DeMar DeRozan at CHI 02/28/2024 18 Stephen Curry at CHI 02/28/20	eld Goal Percentage	1.000	Jarrett Allen (7-7) vs. CHA 04/14/2024	1.000	Jalen Duren (8-8) at DET 12/02/2023
FG Attempts	PT Field Goal	8	Darius Garland at DET 03/01/2024	8	Jake LaRavia vs. MEM 04/10/2024
F G Attempts		8	Sam Merrill at ORL 01/22/2024		
TFG Percentage		8	Sam Merrill vs. UTA 12/20/2023		
TFG Percentage	PT FG Attempts	17	Max Strus at CHI 12/23/2023	14	Donte DiVincenzo vs. NYK 03/03/2024
1.000 Dean Wade (3-3) at ORL 01/22/2024 17 DeMar DeRozan at CHI 02/28/2024 2 Throw Attempts 21 Jarrett Allen vs. MIN 03/08/2024 19 DeMar DeRozan at CHI 02/28/2024 2 Throw Attempts 1.000 Donovan Mitchell (9-9) vs. ATL 11/28/2023 1.000 Paul George (16-16) at LAC 04/07/2024 2 Parent Allen vs. MIN 03/08/2024 19 DeMar DeRozan at CHI 02/28/2024 2 Parent Allen vs. MIN 03/08/2024 19 DeMar DeRozan at CHI 02/28/2024 2 Parent Allen vs. MIN 03/08/2023 2 Parent Allen vs. MIN 03/08/2023 2 Parent Allen vs. MIN 03/20/2024 2 Parent Allen vs. MIN 03/20/20/24 2 Parent Allen vs. MIN 03/20/24 2 Parent Allen vs. MIN 03/08/2024 2 Parent P				14	Stephen Curry at GSW 11/11/2023
Throws	PT FG Percentage	1.000	Evan Mobley (3-3) at SAS 02/03/2024	1.000	Reggie Jackson (5-5) at DEN 03/31/2024
Throw Attempts 21		1.000	Dean Wade (3-3) at ORL 01/22/2024		
1.000 Donovan Mitchell (9-9) vs. ATL 11/28/2023 1.000 Paul George (16-16) at LAC 04/07/2024 ensive Rebounds 9 Jarrett Allen at DAL 12/27/2023 9 Andre Drummond at CHI 02/28/2024 18 Josh Hart vs. NYK 03/03/2024 19 Fred VanVleet vs. HOU 12/18/2023 18 Josh Hart vs. NYK 03/03/2024 17 Fred VanVleet vs. HOU 12/18/2023 18 Josh Hart vs. NYK 03/03/2024 17 Fred VanVleet vs. HOU 12/18/2023 18 Josh Hart vs. NYK 03/03/2024 18 Josh Hart vs. NYK 03/03/2024 19 Josh Hart vs. NYK 03/03/2024 1	ree Throws	15	Jarrett Allen vs. MIN 03/08/2024	17	DeMar DeRozan at CHI 02/28/2024
Parisive Rebounds 9	ee Throw Attempts	21	Jarrett Allen vs. MIN 03/08/2024	19	DeMar DeRozan at CHI 02/28/2024
And the composed 18	ree Throw Percentage	1.000	Donovan Mitchell (9-9) vs. ATL 11/28/2023	1.000	Paul George (16-16) at LAC 04/07/2024
Andre Drummond at CHI 02/28/2024 17 Fred Van/Vieet vs. HOU 12/18/2023 15ts 15 Caris LeVert at CHI 02/28/2024 17 Fred Van/Vieet vs. HOU 12/18/2023 18ts 15 Darius Garland at LAC 04/07/2024 15 Bam Adebayo at MIA 03/24/2024 15 Bam Adebayo at MIA 03/24/2024 15 Bam Adebayo at MIA 03/24/2024 15 Darius Garland at LAC 04/07/2024 15 Darius Garland at LAC 04/07/2024 15 Darius Garland at GSW 11/11/2023 15 Dennis Smith Jr. at BKN 02/08/2024 15 Delon Wright vs. WAS 01/05/2024 15 Delon Wright vs. WAS 01/05/2024 15 Shai Gilgeous-Alexander vs. OKC 10/27/2023 15 Shai Gilgeous-Alexander vs. OKC 10/27/2023 16 Chet Holmgren vs. OKC 10/27/2023 17 Chet Holmgren vs. OKC 10/27/2023 18 Darius Fait Allen vs. MIN 03/08/2024 18 Darius Antelokounmpo at MIL 01/24/2024 19 Darius Antelokounmpo at MIL 01/24/2024 19 Darius Antelokounmpo at MIL 01/28/2024 19 Darius Antelokoun	ffensive Rebounds	9	Jarrett Allen at DAL 12/27/2023	9	Andre Drummond at CHI 02/28/2024
sists 15 Caris LeVert at CHI 02/28/2024 17 Fred VanVleet vs. HOU 12/18/2023 siss 5 Darius Garland at LAC 04/07/2024 5 Bam Adebayo at MIA 03/24/2024 5 Darius Garland at LAL 04/06/2024 5 Ausar Thompson at DET 03/01/2024 5 Darius Garland at GSW 11/11/2023 5 Dennis Smith Jr. at BKN 02/08/2024 6 Dennis Smith Jr. at BKN 02/08/2024 5 Dennis Smith Jr. at BKN 02/08/2024 5 Dennis Smith Jr. at BKN 02/08/2024 5 Dennis Smith Jr. at BKN 02/08/2024 6 Dennis Smith Jr. at BKN 02/08/2024 5 Dennis Smith Jr. at BKN 02/08/2024 5 Dennis Smith Jr. at BKN 02/08/2024 5 Dennis Smith Jr. at BKN 02/08/2024 6 Dennis Smith Jr. at BKN 02/08/2024 5 Dennis Smith Jr. at BKN 02/08/2024 6 Dennis Smith Jr. at BKN 02/08/2024 5 Dennis Smith Jr. at BKN 02/08/2024 6 Dennis Smith Jr. at BKN 02/08/2024 5 Dennis Smith Jr. at BKN 02/08/2024 6 Dennis Smith Jr. at BKN 02/08/2024 5 Dennis Smith Jr. at BKN 02/08/2024 8 Jarrett Allen vs. MIN 03/08/2024	efensive Rebounds	18	Jarrett Allen vs. MIA 03/20/2024	18	Josh Hart vs. NYK 03/03/2024
Sam Adebayo at MIA 03/24/2024 5 Bam Adebayo at MIA 03/24/2024 5 Bam Adebayo at MIA 03/24/2024 5 Darius Garland at LAL 04/06/2024 5 Ausar Thompson at DET 03/01/2024 5 Denis Smith Jr. at BKN 02/08/2024 5 Denis Smith Jr. at BKN 02/08/2024 5 Denis Smith Jr. at BKN 02/08/2024 5 Shai Gilgeous-Alexander vs. OKC 10/27/2023 7 Chet Holmgren vs. OKC 10/27/2023 2 Oby White at CHI 02/28/2024 2 Oby White	otal Rebounds	23	Jarrett Allen at DAL 12/27/2023	26	Andre Drummond at CHI 02/28/2024
Solution Solution	ssists	15	Caris LeVert at CHI 02/28/2024	17	Fred VanVleet vs. HOU 12/18/2023
5 Darius Garland at GSW 11/11/2023 5 Dennis Smith Jr. at BKN 02/08/2024 5 Delon Wright vs. WAS 01/05/2024 5 Delon Wright vs. WAS 01/05/2024 5 Shai Gilgeous-Alexander vs. OKC 10/27/2023 5 Shai Gilgeous-Alexander vs. OKC 10/27/2023 5 Chet Holmgren vs. OKC 10/27/2023 2 Chet Holmgren vs. OKC 10/27/202	eals	5	Darius Garland at LAC 04/07/2024	5	Bam Adebayo at MIA 03/24/2024
Delon Wright vs. WAS 01/05/2024 5		5	Darius Garland at LAL 04/06/2024	5	Ausar Thompson at DET 03/01/2024
cks 7 Evan Mobley vs. ATL 11/28/2023 7 Chet Holmgren vs. OKC 10/27/2023 cks 46:28 Jarrett Allen vs. MIN 03/08/2024 50:03 Coby White at CHI 02/28/2024 ots in Paint 24 Jarrett Allen vs. MIL 12/29/2023 30 Giannis Antetokounmpo at MIL 01/24/2024 ond Chance Points 10 Donovan Mitchell vs. CHI 01/15/2024 11 Andre Drummond at CHI 02/28/2024 t Break Points 18 Donovan Mitchell vs. MIL 01/17/2024 11 Taurean Prince at LAL 04/06/2024		5	Darius Garland at GSW 11/11/2023	5	Dennis Smith Jr. at BKN 02/08/2024
cks 7 Evan Mobley vs. ATL 11/28/2023 7 Chet Holmgren vs. OKC 10/27/2023 utes 46:28 Jarrett Allen vs. MIN 03/08/2024 50:03 Coby White at CHI 02/28/2024 uts in Paint 24 Jarrett Allen vs. MIL 12/29/2023 30 Giannis Antetokounmpo at MIL 01/24/2024 ond Chance Points 10 Donovan Mitchell vs. CHI 01/15/2024 11 Andre Drummond at CHI 02/28/2024 t Break Points 18 Donovan Mitchell vs. MIL 01/17/2024 11 Taurean Prince at LAL 04/06/2024				5	Delon Wright vs. WAS 01/05/2024
utes 46:28 Jarrett Allen vs. MIN 03/08/2024 50:03 Coby White at CHI 02/28/2024 tts in Paint 24 Jarrett Allen vs. MIL 12/29/2023 30 Giannis Antetokounmpo at MIL 01/24/2024 ond Chance Points 10 Donovan Mitchell vs. CHI 01/15/2024 11 Andre Drummond at CHI 02/28/2024 t Break Points 18 Donovan Mitchell vs. MIL 01/17/2024 11 Taurean Prince at LAL 04/06/2024				5	Shai Gilgeous-Alexander vs. OKC 10/27/2023
Ints in Paint 24 Jarrett Allen vs. MIL 12/29/2023 30 Giannis Antetokounmpo at MIL 01/24/2024 ond Chance Points 10 Donovan Mitchell vs. CHI 01/15/2024 11 Andre Drummond at CHI 02/28/2024 10 Jarrett Allen vs. WAS 01/03/2024 1 Taurean Prince at LAL 04/06/2024 t Break Points 18 Donovan Mitchell vs. MIL 01/17/2024 11 Taurean Prince at LAL 04/06/2024	locks	7	Evan Mobley vs. ATL 11/28/2023	7	Chet Holmgren vs. OKC 10/27/2023
ond Chance Points 10 Donovan Mitchell vs. CHI 01/15/2024 11 Andre Drummond at CHI 02/28/2024 10 Jarrett Allen vs. WAS 01/03/2024 1 Taurean Prince at LAL 04/06/2024 t Break Points 18 Donovan Mitchell vs. MIL 01/17/2024 11 Taurean Prince at LAL 04/06/2024	linutes	46:28		50:03	
10 Jarrett Allen vs. WAS 01/03/2024 t Break Points 18 Donovan Mitchell vs. MIL 01/17/2024 11 Taurean Prince at LAL 04/06/2024	oints in Paint	24	Jarrett Allen vs. MIL 12/29/2023	30	Giannis Antetokounmpo at MIL 01/24/2024
t Break Points 18 Donovan Mitchell vs. MIL 01/17/2024 11 Taurean Prince at LAL 04/06/2024	econd Chance Points	10	Donovan Mitchell vs. CHI 01/15/2024	11	Andre Drummond at CHI 02/28/2024
· · · · · · · · · · · · · · · · · ·		10	Jarrett Allen vs. WAS 01/03/2024		
. 11 Jordan Poole at WAS 02/25/2024	ast Break Points	18	Donovan Mitchell vs. MIL 01/17/2024	11	Taurean Prince at LAL 04/06/2024
\cdot				11	Jordan Poole at WAS 02/25/2024
			-		

10 at LAC DAI/07/2024 12 vs. IND 10/29/2023 Points/1st Half 72 at PHX 04/03/2024 34 vs. INA 01/11/2024 39 at MIA 03/24/2024 Points/1st Half 72 at PHX 04/03/2024 34 vs. INA 01/11/2024 39 at MIA 03/24/2024 Points/1st Half 72 at PHX 04/03/2024 12 at ATL 03/06/2024 Points/1st Half 72 at PHX 04/03/2024 14 vs. CH 10/11/2023 Points/1st Half 72 at PHX 04/03/2024 14 vs. CH 10/11/2023 Points/1st Half 72 at PHX 04/03/2024 14 vs. CH 10/11/2023 Points/1st Half 72 at PHX 04/03/2024 14 vs. CH 10/11/2023 Points/1st Half 72 at PHX 04/03/2024 14 vs. CH 10/11/2024 13 at NYK 11/01/2023 Points/1st Half 72 at PHX 04/03/2024 14 vs. CH 10/11/2024 13 at NYK 11/01/2023 Points/1st Half 72 at PHX 04/03/2024 14 vs. CH 10/11/2024 23 at NYK 11/01/2023 Points/1st Half 72 at PHX 04/03/2024 14 vs. CH 10/11/2024 30 at LAC 04/07/2024 Points/1st Half 72 at PHX 04/03/2024 32 at NYK 11/01/2023 33 at CR 04/03/2024 70 vs. CRL 02/22/2024 Pield Goal Attempts 110 at CH 10/22/8/2024 74 at ORL 01/22/2024 75 vs. CRL 01/22/2023 3-PT Field Goal Percentage 50 at DEN 03/31/2024 2 vs. ORL 12/06/2023 32 vs. SAC 02/05/2024 21 vs. DET 11/17/2023 3-PT Field Goal 21 at DEN 03/31/2024 22 at NOP 03/13/2024 23 at NOP 03/13/2024 24 to NOP 03/13/2024 27 vs. DET 11/17/2023 3-PT Field From 10/23/2024 23 at NOP 03/13/2024 23 at NOP 03/13/2024 24 to NOP 03/13/20	CAVALIERS HIGHS	CAVALIERS LOWS	CATEGORY	OPPONENTS HIGHS	OPPONENTS LOWS
13 at CHA 03027/2024	140 vs. WAS 01/03/2024	84 at MIA 03/24/2024	Points	132 (2) at CHI 02/28/2024	89 at NYK 11/01/2023
10 at LAC 04/07/2024 12 vs. IND 10/28/2023 Points/1st Half 72 at PHX 04/03/2024 34 vs. INA 01/11/2024 39 at MIA 03/24/2024 Points/1st Half 72 at PHX 04/03/2024 34 at NYK 11/01/2023 Points/1st Half 72 at PHX 04/03/2024 13 at NYK 11/01/2023 Points/1st Qtr. 44 vs. EKN 03/10/2024 13 at NYK 11/01/2023 Points/1st Qtr. 44 vs. EKN 03/10/2024 14 vs. CH 01/15/2024 13 at NYK 11/01/2023 Points/1st Qtr. 42 vs. EKN 03/10/2024 14 vs. CH 01/15/2024 13 at NYK 11/01/2023 Points/1st Qtr. 42 vs. EKN 03/10/2024 14 vs. CH 01/15/2024 13 at NYK 11/01/2023 Points/1st Qtr. 42 vs. EKN 03/10/2024 14 vs. CH 01/15/2024 Points/1st Qtr. 42 vs. EKN 03/10/2024 13 at NYK 11/01/2023 23 vs. WAS 01/03/2024 70 vs. CRL 02/22/2024 Points/1st Qtr. 10 at CH 02/28/2024 74 at ORL 01/22/2024 Points/1st Qtr. 10 at CH 02/28/2024 74 at ORL 01/22/2024 Points/1st Qtr. 10 at CH 02/28/2024 74 at ORL 01/22/2024 Points/1st Qtr. 10 at CH 02/28/2024 74 at ORL 01/22/2024 Points/1st Qtr. 10 at CH 02/28/2024 74 at ORL 01/22/2024 Points/1st Qtr. 10 at CH 02/28/2024 74 at ORL 01/22/2024 Points/1st Qtr. 10 at CH 02/28/2024 74 at ORL 01/22/2024 Points/1st Qtr. 10 at CH 02/28/2024 74 at ORL 01/22/2024 Points/1st Qtr. 10 at CH 02/28/2024 74 at ORL 01/22/2024 Points/1st Qtr. 10 at CH 02/28/2024 24 vs. ORL 12/06/2023 23 PT Field Goal 21 at DEN 03/31/2024 22 at NOP 03/13/2024 21 vs. DET 11/17/2023 3-PT Field Goal 21 at DEN 03/31/2024 22 at NOP 03/13/2024 22 at NOP 03/13/2024 24 t	I3 at CHA 03/27/2024		Points/1st Qtr.		
03 et IAIC 04/07/2024 39 et IMIA 03/24/2024 Points/3rt Half 72 et PHX 04/03/2024 34 vs. BKN 01/11/2024 22 (2) vs. MIL 01/17/2024 15 et ORL 12/11/2023 Points/3rt Qtr. 44 vs. BKN 03/10/2024 15 et NYK 11/01/2023 29 vs. WAS 01/03/2024 39 et IAIC 03/06/2024 Points/4th Qtr. 42 vs. BKN 03/10/2024 39 (2) at NYK 11/01/2023 39 et IAIC 03/06/2024 Points/4th Qtr. 42 vs. BKN 03/11/2024 39 (2) at NYK 11/01/2023 39 et IAIC 03/06/2024 Points/4th Qtr. 42 vs. BKN 03/11/2024 39 (2) at NYK 11/01/2023 39 et IAIC 03/06/2024 Points/4th Qtr. 42 vs. BKN 03/11/2024 39 (2) at NYK 11/01/2023 39 et IAIC 03/06/2024 74 et ORL 01/22/2024 Field Goal Attempts 110 at CHI 02/28/2024 74 at ORL 01/22/2024 Field Goal Attempts 110 at CHI 02/28/2024 74 at ORL 01/22/2024 Field Goal Percentage .590 at SAC 11/13/2023 .347 vs. ATL 11/28/2023 347 vs. ATL 11/28/2024 347 vs. ATL 11/28/2023 347 vs. ATL 11/28/2024 347 vs. ATL 11/28/2024 347 vs. ATL 11/28/2024 347 vs. ATL 11/28/2024 347 vs. ATL 11/28/2023 347 vs. A	10 at LAC 04/07/2024	12 vs. IND 10/28/2023	Points/2nd Qtr.	38 (2) at PHX 04/03/2024	
19 vs. WAS 01/03/2024	30 at LAC 04/07/2024	39 at MIA 03/24/2024	Points/1st Half		
19 vs. WAS 01/03/2024	42 (2) vs. MIL 01/17/2024	15 at ORL 12/11/2023	Points/3rd Qtr.	44 vs. BKN 03/10/2024	13 at NYK 11/01/2023
Stys. MIL 01/17/2024 30 (2) at MIA 03/24/2024 Field Goals 50 at DEN 03/31/2024 32 at NYK 11/01/2023 04 at CHI 02/28/2024 70 vs. ORL 02/22/2024 Field Goal Attempts 110 at CHI 02/28/2024 77 at ORL 01/22/2024 Field Goal Attempts 110 at CHI 02/28/2024 77 at ORL 01/22/2024 77 at ORL 01/22/2023 3.47 Field Goal Percentage 5.99 at SAC 11/13/2023 3.47 vs. ATL 11/28/2023 3.47 Field Goal 21 at DEN 03/31/2024 22 st NOP 03/13/2024 22 at NOP 03/13/2024 22 at NOP 03/13/2024 22 at NOP 03/13/2024 3.47 vs. CHI 01/15/2024 3.47 vs. CHI 01/15/2023 3.47 Field Goal 44 vs. BKN 01/11/2024 24 t NOP 03/13/2024 44 vs. BKN 01/11/2024 24 t NOP 03/13/2024 45 vs. WAS 01/03/2024 54 vs. SAC 02/05/2024 37 vs. ORL 12/06/2023 44 vs. BKN 01/11/2024 3 at NOP 03/13/2024 47 vs. MYR 03/03/2024 47 vs. NYR 03/03/2024 48 t DEN 03/31/2024 49 t DEN 03/31/2024 49 t DEN 03/31/2024 49 t DEN 03/31/2024 40 t DEN 03/3	39 vs. WAS 01/03/2024	12 at ATL 03/06/2024	Points/4th Qtr.	42 vs. BKN 01/11/2024	14 vs. CHI 01/15/2024
104 at CHI 02/28/2024 70 vs. ORL 02/22/2024 Field Goal Attempts 110 at CHI 02/28/2024 74 at ORL 01/22/2024 591 vs. MIL 01/17/2024 3.35 at ORL 12/11/2023 Field Goal Percentage 5.90 at SAC 11/13/2023 3.347 vs. ATL 11/28/2023 3.4PT Field Goal Percentage 5.90 at SAC 01/13/2024 2 vs. ORL 12/06/2023 75 vs. CHI 01/15/2024 21 vs. DET 11/17/2023 3.4PT Field Goal 21 at DEN 03/31/2024 2 vs. ORL 12/06/2023 75 vs. CHI 01/15/2024 21 vs. DET 11/17/2023 3.4PT Field Goal 21 at DEN 03/31/2024 2 vs. ORL 12/06/2023 3.4PT Field Goal 21 at DEN 03/31/2024 2 vs. ORL 12/06/2023 3.4PT Field Goal 21 at DEN 03/31/2024 2 vs. ORL 12/06/2023 3.4PT Field Goal 21 at DEN 03/31/2024 2 vs. ORL 12/06/2023 3.4PT Field Goal 21 at DEN 03/31/2024 2 vs. ORL 12/06/2023 3.4PT Field Goal 21 vs. SAC 02/05/2024 2 vs. ORL 12/06/2023 3.4PT Field Goal 21 vs. ORL 12/06/2024 3 at NOP 03/13/2024 3.75 vs. NYK 03/03/2024 3 at NOP 03/13/2024 3 at NOP 03/13/2024 3 at ATL 01/20/2024 3 at DEN 03/31/2024 3 at DEN 03/31/202	73 vs. WAS 01/03/2024	38 at LAC 04/07/2024	Points/2nd Half	68 (2) vs. BKN 03/10/2024	39 (2) at NYK 11/01/2023
04 at CHI 02/28/2024 70 vs. ORL 02/22/2024 Field Goal Attempts 110 at CHI 02/28/2024 74 at ORL 01/22/2024 591 vs. MIL 01/17/2024 .353 at ORL 12/11/2023 Field Goal Percentage .590 at SAC 11/13/2023 .347 vs. ATL 11/28/2023 .347 vs. ATL 11/28/2023 .347 vs. ATL 11/28/2023 .347 vs. CHI 01/15/2024 .2 vs. ORL 12/06/2023 .347 vs. CHI 01/15/2024 .21 vs. DET 11/17/2023 .347 FG Attempts .44 (3) vs. SAC 02/05/2024 .22 at NOP 03/13/2024 .561 vs. SAC 02/05/2024 .140 vs. MIL 12/29/2023 .347 FG Percentage .636 at DEN 03/31/2024 .067 vs. ORL 12/06/2023 .347 FG Percentage .636 at DEN 03/31/2024 .067 vs. ORL 12/06/2023 .347 FG Percentage .636 at DEN 03/31/2024 .067 vs. ORL 12/06/2023 .344 vs. BKN 01/11/2024 .2 at NOP 03/13/2024 .5 vs. WAS 01/03/2024 .3 at NOP 03/13/2024 .5 vs. WAS 01/03/2024 .000 (3) at BKN 02/08/2024 .3 at NOP 03/13/2024 .5 vs. WAS 01/03/2024 .000 (3) at BKN 02/08/2024 .375 vs. NYK 03/03/2024 .5 vs. WAS 01/03/2024 .000 (3) at BKN 02/08/2024 .4 (2) at MIA 03/24/2024 .5 vs. WAS 01/03/2024 .4 (2) at MIA 03/24/2024 .2 vs. ORL 12/06/2023 .2 vs. WAS 01/03/2024 .2 vs. POR 11/30/2023 .2 Defensive Rebounds .2 to HI 02/28/2024 .2 (2) at BKN 02/08/2024 .2 vs. WAS 01/03/2024 .2 at DEN 03/31/2024 .5 at DEN 03/31/2024 .2 vs. WAS 01/03/2024 .2 at DEN 03/31/2024 .2 at DEN 03/31/2	5 vs MII 01/17/2024	30 (2) at MIA 03/24/2024	Field Goals	50 at DEN 03/31/2024	32 at NYK 11/01/2023
Field Goal Percentage					
3-PT FG Attempts 44 (3) vs. SAC 02/05/2024 22 at NOP 03/13/2024 505 vs. SAC 02/05/2024 1.40 vs. MIL 12/29/2023 3-PT FG Percentage 6.36 at DEN 03/31/2024 0.087 vs. ORL 12/06/2023 3-PT FG Percentage 6.36 at DEN 03/31/2024 0.087 vs. ORL 12/06/2023 3-PT FG Percentage 6.36 at DEN 03/31/2024 0.087 vs. ORL 12/06/2023 3-PT FG Percentage 6.36 at DEN 03/31/2024 5.5 vs. WAS 01/03/2024 5.5 vs. DAL 02/27/2024 5.5 vs. DAL 02/27/2024 5.5 vs. DAL 02/27/2024 5.5 vs. DAL 03/27/2024 5.5 vs. DAL 0	591 vs. MIL 01/17/2024				
3-PT FG Attempts 44 (3) vs. SAC 02/05/2024 22 at NOP 03/13/2024 505 vs. SAC 02/05/2024 1.40 vs. MIL 12/29/2023 3-PT FG Percentage 6.36 at DEN 03/31/2024 0.087 vs. ORL 12/06/2023 3-PT FG Percentage 6.36 at DEN 03/31/2024 0.087 vs. ORL 12/06/2023 3-PT FG Percentage 6.36 at DEN 03/31/2024 0.087 vs. ORL 12/06/2023 3-PT FG Percentage 6.36 at DEN 03/31/2024 5.5 vs. WAS 01/03/2024 5.5 vs. DAL 02/27/2024 5.5 vs. DAL 02/27/2024 5.5 vs. DAL 02/27/2024 5.5 vs. DAL 03/27/2024 5.5 vs. DAL 0	23 (2) vs. SAC 02/05/2024	6 vs. MII 12/29/2023	3-PT Field Goal	21 at DEN 03/31/2024	2 vs. ORI 12/06/2023
3-PT FG Percentage 6.36 at DEN 03/31/2024 .087 vs. ORL 12/06/2023 .3-PT FG Percentage 6.36 at DEN 03/31/2024 .087 vs. ORL 12/06/2023 .44 vs. BKN 01/11/2024 .2 at NOP 03/13/2024 .Free Throws 31 at CHI 02/28/2024 .5 vs. WAS 01/03/2024 .000 (3) at BKN 02/01/2024 .375 vs. NYK 03/03/2024 .Free Throw Attempts 40 at TOR 01/01/2024 .455 vs. WAS 01/03/2024 .375 vs. NYK 03/03/2024 .Free Throw Percentage 1.000 (3) at LAC 04/07/2024 .455 vs. WAS 01/03/2024 .5 vs. WAS 01/03/2024 .5 at CHI 02/28/2024 .4 at WAS 02/25/2024 .5 at CHI 02/28/2024 .2 (2) at BKN 02/08/2024 .5 at CHI 02/28/2024 .2 (2) at BKN 02/08/2024 .5 vs. WAS 01/03/2024 .5 at CHI 02/28/2024 .2 (2) at BKN 02/08/2024 .5 vs. WAS 01/03/2024 .5 at CHI 02/28/2024 .2 (2) at BKN 02/08/2024 .5 vs. WAS 01/03/2024 .5 at CHI 02/28/2024 .2 (2) at BKN 02/08/2024 .5 vs. WAS 01/03/2024 .5 at CHI 02/28/2024 .2 (2) at BKN 02/08/2024 .5 vs. WAS 01/03/2024 .5 at CHI 02/28/2024 .5 at CHI 02/					
3 (2) vs. BKN 01/11/2024 3 at NOP 03/13/2024 Free Throw Attempts 40 at TOR 01/01/2024 9 at WAS 02/07/2024 4.55 vs. WAS 01/03/2024 Free Throw Percentage 1.000 (3) at LAC 04/07/2024 4.55 vs. WAS 01/03/2024 4.55 vs. WAS 01/03					
3 (2) vs. BKN 01/11/2024 3 at NOP 03/13/2024 Free Throw Attempts 40 at TOR 01/01/2024 9 at WAS 02/07/2024 4.55 vs. WAS 01/03/2024 Free Throw Percentage 1.000 (3) at LAC 04/07/2024 4.55 vs. WAS 01/03/2024 4.55 vs. WAS 01/03	M vo. PKN 01/11/2024	2 of NOR 03/13/2024	Free Throws	31 at CUI 03/38/3034	F.v.c. WAS 01/02/2024
1.000 (3) at BRN 02/08/2024 1.375 vs. NYK 03/03/2024 Free Throw Percentage 1.000 (3) at LAC 04/07/2024 4.55 vs. WAS 01/03/2024 4 (2) at MIA 03/24/2024 Defensive Rebounds 2.5 at CHI 02/28/2024 4 at WAS 02/25/2024 5.5 at ATL 01/20/2024 21 vs. POR 11/30/2023 Defensive Rebounds 49 at CHI 02/28/2024 22 (2) at BKN 02/08/2024 22 vs. WAS 01/03/2024 28 at DEN 03/31/2024 Total Rebounds 74 at CHI 02/28/2024 30 at POR 11/15/2023 17 vs. CHA 03/25/2024 15 at ORL 12/11/2023 Assists 37 vs. IND 04/12/2024 17 vs. TOR 11/26/2023 3 (4) vs. DET 01/31/2024 2 (3) vs. DAL 02/27/2024 Steals 13 at MIA 03/24/2024 3 (2) at SAC 11/13/2023 3 at TOR 01/01/2024 8 (2) vs. CHA 04/14/2024 Team Fouls 30 vs. HOU 12/18/2023 10 (3) at NOP 03/13/2024 9 at TOR 01/01/2024 8 vs. CHA 04/14/2024 Personal Fouls 32 vs. HOU 12/18/2023 11 (2) vs. CHA 04/14/2024 3 at BKN 02/08/2024 0 vs. PHX 03/11/2024 Blocks 12 at MEM 02/01/2024 0 (2) at MIA 03/24/2024 3 at BKN 02/08/2024 28 at DET 03/01/2024 Points in Paint 70 vs. LAL 11/25/2023 24 vs. GSW 11/05/2023 3 vs. MIL 01/17/2024 2 (2) at MIA 03/24/2024 Personal Fouls 32 at CHI 02/28/2024 2 vs. MIL 01/17/2024 3 vs. WAS 01/03/2024 3 at NOP 03/13/2024 Points in Paint 70 vs. LAL 11/25/2023 24 vs. GSW 11/05/2023 3 vs. MIL 01/17/2024 2 (2) at MIA 03/24/2024 Personal Fevel Points 32 at CHI 02/28/2024 2 vs. MIL 01/17/2024 3 vs. MIL 01/17/2024 Past Break Points 32 at CHI 02/28/2024 2 vs. MIL 01/17/2024 3 vs. MIL 01/17/2024 Biggest Lead 45 at MIA 03/24/2024 6 (vs. MIA 03/24/2024 5 vs. WIEM 04/10/2024 5 vs. WIEM 04/10/2024 5 vs. WIEM 04/10/2024 5 vs. WIEM 04/10/2023 5 vs. WIEM 04/10/2024 5 vs. WIEM 04/10/2023 5 vs. WIEM 04/10/2024 5 vs. WIEM 04/10/2024 5 vs. WIEM 04/10/2023 5 vs. WIEM 04/10/2023 5 vs. WIEM 04/10/2024 6 vs. MIL					
State Stat					
5 at ATL 01/20/2024 21 vs. POR 11/30/2023 Defensive Rebounds 49 at CHI 02/28/2024 22 (2) at BKN 02/08/2024 22 vs. WAS 01/03/2024 28 at DEN 03/31/2024 Total Rebounds 74 at CHI 02/28/2024 30 at POR 11/15/2023 14 vs. CHA 03/25/2024 15 at ORL 12/11/2023 Assists 37 vs. IND 04/12/2024 17 vs. TOR 11/26/2023 3 (4) vs. DET 01/31/2024 2 (3) vs. DAL 02/27/2024 Steals 13 at MIA 03/24/2024 3 (2) at SAC 11//3/2023 18 at TOR 01/01/2024 8 (2) vs. CHA 04/14/2024 Team Fouls 30 vs. HOU 12/18/2023 10 (3) at NOP 03/13/2024 9 at TOR 01/01/2024 8 vs. CHA 04/14/2024 Personal Fouls 32 vs. HOU 12/18/2023 11 (2) vs. CHA 04/14/2024 33 vs. WAS 01/05/2024 6 vs. IND 10/28/2023 Turnovers 22 vs. POR 11/30/2023 5 vs. DAL 02/27/2024 Blocks 12 at MEM 02/01/2024 0 (2) at MIA 03/24/2024 4 vs. MIL 01/17/2024 28 at DET 03/01/2024 Points in Paint 70 vs. LAL 11/25/2023 24 vs. GSW 11/05/2023 5 vs. WAS 01/03/2024 3 at NOP 03/13/2024 Fast Break Points 32 at CHI 02/28/2024 2 vs. MIA 03/24/2024 7 vs. MIL 01/17/2024 2 (2) at MIA 03/24/2024 Biggest Lead 45 at MIA 03/24/2024 0 (9) at UTA 04/02/2024 5 vs. UTA 12/20/2023 11 vs. IND 10/28/2023 11 vs. IND 10/28/2023 11 vs. IND 10/28/2023 12 vs. MEM 04/10/2024 6 vs. UTA 12/20/2023 6 (2) vs. MEM 04/10/2024 6 vs. UTA 12/20/2023 6 (2) vs. MEM 04/10/2024	.000 (3) at BINN 02/00/2024	.575 VS. NTR 05/05/2024		1.000 (3) at LAC 04/01/2024	.433 VS. WAS 01/03/2024
Defensive Rebounds 49 at CHI 02/28/2024 22 (2) at BKN 02/08/2024 22 (2) at BKN 02/08/2024 22 vs. WAS 01/03/2024 28 at DEN 03/31/2024 Total Rebounds 74 at CHI 02/28/2024 30 at POR 11/15/2023 Assists 37 vs. IND 04/12/2024 17 vs. TOR 11/26/2023 3 (2) at SC 01/13/12/2024 17 vs. TOR 11/26/2023 3 (2) at SC 01/13/12/2024 2 (3) vs. DAL 02/27/2024 Steals 13 at MIA 03/24/2024 3 (2) at SC 01/13/12/2024 3 (2) at SC 01/13/13/2024 3 (2) at SC 01/13/13/2024 3 (2) at SC	8 (5) vs. WAS 01/03/2024	4 (2) at MIA 03/24/2024	Offensive Rebounds	25 at CHI 02/28/2024	4 at WAS 02/25/2024
22 vs. WAS 01/03/2024 28 at DEN 03/31/2024 Total Rebounds 74 at CHI 02/28/2024 30 at POR 11/15/2023 Assists 37 vs. IND 04/12/2024 17 vs. TOR 11/26/2023 3 (4) vs. DET 01/31/2024 2 (3) vs. DAL 02/27/2024 Steals 13 at MIA 03/24/2024 3 (2) at SAC 11//3/2023 88 at TOR 01/01/2024 8 (2) vs. CHA 04/14/2024 Team Fouls 30 vs. HOU 12/18/2023 10 (3) at NOP 03/13/2024 99 at TOR 01/01/2024 8 vs. CHA 04/14/2024 Personal Fouls 32 vs. HOU 12/18/2023 11 (2) vs. CHA 04/14/2024 33 vs. WAS 01/05/2024 6 vs. IND 10/28/2023 Turnovers 22 vs. POR 11/30/2023 5 vs. DAL 02/27/2024 33 at BKN 02/08/2024 0 vs. PHX 03/11/2024 Blocks 12 at MEM 02/01/2024 0 (2) at MIA 03/24/2024 4 vs. MIL 01/17/2024 28 at DET 03/01/2024 Points in Paint 70 vs. LAL 11/25/2023 24 vs. GSW 11/05/2023 5 vs. WAS 01/03/2024 3 at NOP 03/13/2024 Second Chance Points 32 at CHI 02/28/2024 2 vs. MIA 01/17/2024 33 vs. MIL 01/17/2024 2 (2) at MIA 03/24/2024 Fast Break Points 32 at LAL 04/06/2024 6 vs. MIA 03/20/2024 7 vs. MIL 01/17/2024 5 at LBC 03/3 at MIL 01/24/2024 Biggest Lead 45 at MIA 03/24/2024 6 vs. MEM 04/10/2024 5 vs. UTA 12/20/2023 11 vs. IND 10/28/2023 6 (2) vs. MEM 04/10/2024			Defensive Rebounds		
3 (4) vs. DET 01/31/2024 2 (3) vs. DAL 02/27/2024 Steals 13 at MIA 03/24/2024 3 (2) at SAC 11/13/2023 8 at TOR 01/01/2024 8 (2) vs. CHA 04/14/2024 Team Fouls 30 vs. HOU 12/18/2023 10 (3) at NOP 03/13/2024 9 at TOR 01/01/2024 8 vs. CHA 04/14/2024 Personal Fouls 32 vs. HOU 12/18/2023 11 (2) vs. CHA 04/14/2024 3 vs. WAS 01/05/2024 6 vs. IND 10/28/2023 Turnovers 22 vs. POR 11/30/2023 5 vs. DAL 02/27/2024 3 at BKN 02/08/2024 0 vs. PHX 03/11/2024 Blocks 12 at MEM 02/01/2024 0 (2) at MIA 03/24/2024 4 vs. MIL 01/17/2024 28 at DET 03/01/2024 Points in Paint 70 vs. LAL 11/25/2023 24 vs. GSW 11/05/2023 5 vs. WAS 01/03/2024 3 at NOP 03/13/2024 Second Chance Points 32 at CHI 02/28/2024 2 vs. MIL 01/17/2024 3 vs. MIL 01/17/2024 5 est Det 03/01/2024 Fast Break Points 32 at LAL 04/06/2024 6 vs. MIA 03/24/2024 7 vs. MIL 01/17/2024 0 (3) at MIL 01/24/2024 Biggest Lead 45 at MIA 03/24/2024 0 (9) at UTA 04/02/2024 5 vs. UTA 12/20/2023 11 vs. IND 10/28/2023 Bench Points 65 at BKN 10/25/2023 6 (2) vs. MEM 04/10/2024	2 vs. WAS 01/03/2024	28 at DEN 03/31/2024	Total Rebounds	74 at CHI 02/28/2024	
3 (4) vs. DET 01/31/2024 2 (3) vs. DAL 02/27/2024 Steals 13 at MIA 03/24/2024 3 (2) at SAC 11/13/2023 8 at TOR 01/01/2024 8 (2) vs. CHA 04/14/2024 Feam Fouls 30 vs. HOU 12/18/2023 10 (3) at NOP 03/13/2024 9 at TOR 01/01/2024 8 vs. CHA 04/14/2024 Personal Fouls 32 vs. HOU 12/18/2023 11 (2) vs. CHA 04/14/2024 3 vs. WAS 01/05/2024 6 vs. IND 10/28/2023 Turnovers 22 vs. POR 11/30/2023 5 vs. DAL 02/27/2024 3 at BKN 02/08/2024 0 vs. PHX 03/11/2024 Blocks 12 at MEM 02/01/2024 0 (2) at MIA 03/24/2024 4 vs. MIL 01/17/2024 28 at DET 03/01/2024 Points in Paint 70 vs. LAL 11/25/2023 24 vs. GSW 11/05/2023 5 vs. WAS 01/03/2024 3 at NOP 03/13/2024 Second Chance Points 32 at CHI 02/28/2024 2 vs. MIL 01/17/2024 3 vs. MIL 01/17/2024 5 est Det 03/04/2024 Fast Break Points 32 at LAL 04/06/2024 6 vs. MIA 03/24/2024 7 vs. MIL 01/17/2024 6 jag at LAL 04/06/2024 6 vs. MIA 03/24/2024 5 vs. UTA 12/20/2023 11 vs. IND 10/28/2023 Bench Points 65 at BKN 10/25/2023 6 (2) vs. MEM 04/10/2024	1 vs. CHA 03/25/2024	15 at ORI 12/11/2023	Assists	37 vs. IND 04/12/2024	17 vs. TOR 11/26/2023
8 at TOR 01/01/2024 8 (2) vs. CHA 04/14/2024 Team Fouls 30 vs. HOU 12/18/2023 10 (3) at NOP 03/13/2024 9 ersonal Fouls 32 vs. HOU 12/18/2023 11 (2) vs. CHA 04/14/2024 32 vs. WAS 01/05/2024 6 vs. IND 10/28/2023 Turnovers 22 vs. POR 11/30/2023 5 vs. DAL 02/27/2024 3 at BKN 02/08/2024 0 vs. PHX 03/11/2024 Blocks 12 at MEM 02/01/2024 0 (2) at MIA 03/24/2024 4 Points in Paint 70 vs. LAL 11/25/2023 24 vs. GSW 11/05/2023 5 vs. WAS 01/03/2024 3 at NOP 03/13/2024 Second Chance Points 32 at CHI 02/28/2024 2 vs. MIA 01/17/2024 5 est Break Points 32 at LAL 04/06/2024 6 vs. MIA 03/24/2024 7 vs. MIL 01/17/2024 5 est Break Points 32 at LAL 04/06/2024 6 vs. MIA 03/20/2024 7 vs. MIL 01/17/2024 8 liggest Lead 45 at MIA 03/24/2024 0 (9) at UTA 04/02/2024 5 vs. UTA 12/20/2023 6 (2) vs. MEM 04/10/2024			Steals		
9 at TOR 01/01/2024 8 vs. CHA 04/14/2024 Personal Fouls 32 vs. HOU 12/18/2023 11 (2) vs. CHA 04/14/2024 33 vs. WAS 01/05/2024 6 vs. IND 10/28/2023 Turnovers 22 vs. POR 11/30/2023 5 vs. DAL 02/27/2024 3 at BKN 02/08/2024 0 vs. PHX 03/11/2024 Blocks 12 at MEM 02/01/2024 0 (2) at MIA 03/24/2024 4 vs. MIL 01/17/2024 28 at DET 03/01/2024 Points in Paint 70 vs. LAL 11/25/2023 24 vs. GSW 11/05/2023 5 vs. WAS 01/03/2024 3 at NOP 03/13/2024 Second Chance Points 32 at CHI 02/28/2024 2 vs. MIL 01/17/2024 3 vs. MIL 01/17/2024 5 second Chance Points 32 at LAL 04/06/2024 6 vs. MIA 03/24/2024 7 vs. MIL 01/17/2024 5 gegest Lead 45 at MIA 03/24/2024 0 (9) at UTA 04/02/2024 5 vs. UTA 12/20/2023 11 vs. IND 10/28/2023 Bench Points 65 at BKN 10/25/2023 6 (2) vs. MEM 04/10/2024			Team Fouls		
3 at BKN 02/08/2024 0 vs. PHX 03/11/2024 Blocks 12 at MEM 02/01/2024 0 (2) at MIA 03/24/2024 4 vs. MIL 01/17/2024 28 at DET 03/01/2024 Points in Paint 70 vs. LAL 11/25/2023 24 vs. GSW 11/05/2023 5 vs. WAS 01/03/2024 3 at NOP 03/13/2024 Second Chance Points 32 at CHI 02/28/2024 2 vs. MIL 01/17/2024 3 vs. MIL 01/17/2024 Fast Break Points 32 at LAL 04/06/2024 6 vs. MIA 03/24/2024 7 vs. MIL 01/17/2024 0 (3) at MIL 01/24/2024 Biggest Lead 45 at MIA 03/24/2024 0 (9) at UTA 04/02/2024 5 vs. UTA 12/20/2023 11 vs. IND 10/28/2023 Bench Points 65 at BKN 10/25/2023 6 (2) vs. MEM 04/10/2024			Personal Fouls		
74 vs. MIL 01/17/2024 28 at DET 03/01/2024 Points in Paint 70 vs. LAL 11/25/2023 24 vs. GSW 11/05/2023 55 vs. WAS 01/03/2024 3 at NOP 03/13/2024 Second Chance Points 32 at CHI 02/28/2024 2 vs. MIL 01/17/2024 53 vs. MIL 01/17/2024 52 (2) at MIA 03/24/2024 Fast Break Points 32 at LAL 04/06/2024 6 vs. MIA 03/20/2024 57 vs. MIL 01/17/2024 58 giggest Lead 45 at MIA 03/24/2024 0 (9) at UTA 04/02/2024 57 vs. UTA 12/20/2023 11 vs. IND 10/28/2023 56 (2) vs. MEM 04/10/2024	23 vs. WAS 01/05/2024	6 vs. IND 10/28/2023	Turnovers	22 vs. POR 11/30/2023	5 vs. DAL 02/27/2024
5 vs. WAS 01/03/2024 3 at NOP 03/13/2024 Second Chance Points 32 at CHI 02/28/2024 2 vs. MIL 01/17/2024 3 vs. MIL 01/17/2024 Fast Break Points 32 at LAL 04/06/2024 6 vs. MIA 03/20/2024 7 vs. MIL 01/17/2024 0 (3) at MIL 01/24/2024 Biggest Lead 45 at MIA 03/24/2024 0 (9) at UTA 04/02/2024 5 vs. UTA 12/20/2023 11 vs. IND 10/28/2023 Bench Points 65 at BKN 10/25/2023 6 (2) vs. MEM 04/10/2024	3 at BKN 02/08/2024	0 vs. PHX 03/11/2024	Blocks	12 at MEM 02/01/2024	0 (2) at MIA 03/24/2024
5 vs. WAS 01/03/2024 3 at NOP 03/13/2024 Second Chance Points 32 at CHI 02/28/2024 2 vs. MIL 01/17/2024 3 vs. MIL 01/17/2024 Fast Break Points 32 at LAL 04/06/2024 6 vs. MIA 03/20/2024 7 vs. MIL 01/17/2024 0 (3) at MIL 01/24/2024 Biggest Lead 45 at MIA 03/24/2024 0 (9) at UTA 04/02/2024 5 vs. UTA 12/20/2023 11 vs. IND 10/28/2023 Bench Points 65 at BKN 10/25/2023 6 (2) vs. MEM 04/10/2024		00 + DET 00/04/0004	Daluta la Dalut	70 141 44/05/0000	04 0014 44/05/0000
13 vs. MIL 01/17/2024 2 (2) at MIA 03/24/2024 Fast Break Points 32 at LAL 04/06/2024 6 vs. MIA 03/20/2024 17 vs. MIL 01/17/2024 0 (3) at MIL 01/24/2024 Biggest Lead 45 at MIA 03/24/2024 0 (9) at UTA 04/02/2024 15 vs. UTA 12/20/2023 11 vs. IND 10/28/2023 Bench Points 65 at BKN 10/25/2023 6 (2) vs. MEM 04/10/2024					
7 vs. MIL 01/17/2024 0 (3) at MIL 01/24/2024 Biggest Lead 45 at MIA 03/24/2024 0 (9) at UTA 04/02/2024 55 vs. UTA 12/20/2023 11 vs. IND 10/28/2023 Bench Points 65 at BKN 10/25/2023 6 (2) vs. MEM 04/10/2024					
75 vs. UTA 12/20/2023 11 vs. IND 10/28/2023 Bench Points 65 at BKN 10/25/2023 6 (2) vs. MEM 04/10/2024					
0 0 0 0 0 0 0 0 0 0 0 0 0 0 0 0 0 0 0					
	5 vs. UTA 12/20/2023 22 at GSW 11/11/2023	11 vs. IND 10/28/2023 7 (2) vs. NOP 12/21/2023	Points Off Turnovers	65 at BKN 10/25/2023 35 at MIA 03/24/2024	6 (2) vs. MEM 04/10/2024 7 (2) vs. CHA 03/25/2024





TEAM RECORD				
	RECORD	HOME	ROAD	ОТ
OVERALL	48-34	26-15	22-19	3-1
ATLANTIC	9-8	4-4	5-4	1-0
CENTRAL	11-5	6-2	5-3	0-1
SOUTHEAST	11-8	6-4	5-4	
EASTERN	31-21	16-10	15-11	1-1
SOUTHWEST	8-2	4-1	4-1	1-0
NORTHWEST	5-5	3-2	2-3	1-0
PACIFIC	4-6	3-2	1-4	
VESTERN	17-13	10-5	7-8	2-0

TEAM WINI	TEAM WINNING & LOSING STREAKS												
LONG:	OVERALL	HOME	ROAD										
Win	1/26/2024 — 2/10/2024 (9)	1/3/2024 — 2/5/2024 (9)	1/26/2024 — 2/10/2024 (6)										
Loss	4/3/2024 — 4/7/2024 (3)	3/10/2024 — 3/20/2024 (3)	3/22/2024 — 3/31/2024 (4)										

*showing most recent streaks

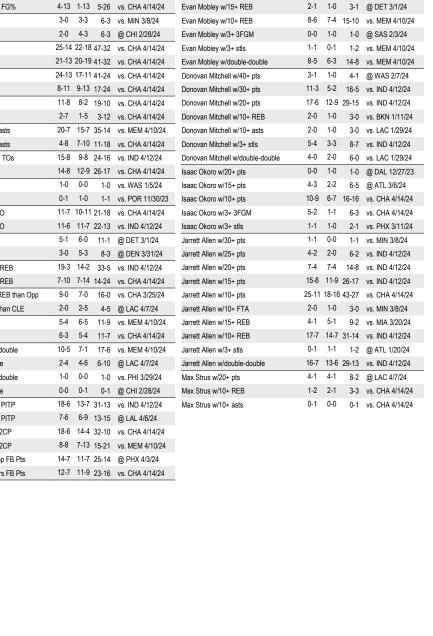
AFTER 82 GAMES: W48	3, L34																								
MARGIN	1	2	3	4	5	6	7	8	9	10	11	12	13	14	15	16	17	18	19	20	21	22	23	24	25
Won By:	2	2	5		2	1	2	5	5	3	1	4		2		2		1			2		3	2	
Lost By:		2	3		1	2	4	3	3	3	1	2	1	1				1	3		1				
MARGIN	26	27	28	29	30	31	32	33	34	35	36	37	38	39	40	41	42	43	44	45	46	47	48	49	50+
Won By:	1	1												1	1										
Lost By:				1				1				1													

AT START OF:	OVERALL	HOME	ROAD	FG%:	OVERALL	HOME	ROAD
2nd-Ahead:	31-11	17-6	14-5	-44%	9-11	4-4	5-7
-Behind:	14-22	8-9	6-13	45-49%	16-17	8-10	8-7
-Tied:	3-1	1-0	2-1	50-54%	16-5	10-0	6-5
3rd-Ahead:	36-12	21-6	15-6	55-59%	6-1	3-1	3-0
-Behind:	9-22	5-9	4-13	+60%	1-0	1-0	0-0
-Tied:	3-0	0-0	3-0				
4th-Ahead:	42-7	21-4	21-3				
-Behind:	6-27	5-11	1-16				
-Tied:	0-0	0-0	0-0				



7	
- 1	

TEAM TREND	HOMEAWAY TTL LAST GAME	TEAM TREND	HOMEAWAY TTL LAST GAME	PLAYER TREND	HOMEAWAY TTL LAST GAME
<4 Cavaliers w/ 10+ pts	0-0 1-3 1-3 @ MIA 3/24/24	Cavaliers shoot 50.0% or better	13-1 8-3 21-4 vs. IND 4/12/24	Caris LeVert w/20+ pts	4-1 4-6 8-7 @ LAL 4/6/24
4+ Cavaliers w/ 10+ pts	26-15 21-16 47-31 vs. CHA 4/14/24	Opp shoots 50.0% or better	4-10 1-11 5-21 vs. CHA 4/14/24	Caris LeVert w/15+ pts	9-4 8-9 17-13 vs. IND 4/12/24
5+ Cavaliers w/ 10+ pts	25-10 16-14 41-24 vs. CHA 4/14/24	Cavaliers shoot 45.0% or better	22-10 16-12 38-22 vs. CHA 4/14/24	Caris LeVert w/3+ 3FGM	6-3 3-3 9-6 @ LAC 4/7/24
6+ Cavaliers w/ 10+ pts	14-3 8-10 22-13 vs. CHA 4/14/24	Cavaliers shoot 44.0% or below	4-4 5-7 9-11 @ LAL 4/6/24	Darius Garland w/35+ pts	0-0 0-1 0-1 @ ORL 12/11/23
7+ Cavaliers w/ 10+ pts	5-0 2-4 7-4 vs. PHI 3/29/24	Cavaliers shoot 40.0% or below	1-1 1-1 2-2 @ DET 3/1/24	Darius Garland w/30+ pts	1-1 1-1 2-2 vs. PHX 3/11/24
8+ Cavaliers w/ 10+ pts	1-0 1-0 2-0 @ TOR 2/10/24	Opp shoots 45.0% or better	13-14 5-17 18-31 vs. CHA 4/14/24	Darius Garland w/25+ pts	4-1 3-4 7-5 @ LAC 4/7/24
Cavaliers no 20+ pt scorer	1-3 2-3 3-6 vs. CHA 4/14/24	Opp shoots 40.0% or below	4-0 6-1 10-1 vs. MEM 4/10/24	Darius Garland w/20+ pts	6-3 4-6 10-9 @ LAC 4/7/24
Opp no 20+ pt scorer	7-1 4-1 11-2 vs. IND 4/12/24	Cavaliers w/10+ 3-pointers made	25-12 20-11 45-23 vs. CHA 4/14/24	Darius Garland w/15+ pts	12-6 8-12 20-18 vs. IND 4/12/24
2+ Cavaliers w/20+ pt scorer	17-6 14-12 31-18 vs. IND 4/12/24	Opp w/10+ 3-pointers made	17-14 15-18 32-32 vs. CHA 4/14/24	Darius Garland w/10+ pts	15-8 12-15 27-23 vs. IND 4/12/24
2+ Opp w/20+ pt scorer	10-11 9-12 19-23 vs. CHA 4/14/24	Cavaliers w/15+ 3-pointers made	13-5 8-4 21-9 vs. CHA 4/14/24	Darius Garland w/10+ FTA	1-0 1-1 2-1 @ ORL 12/11/23
3+ Cavaliers w/20+ pt scorer	2-2 5-3 7-5 @ LAC 4/7/24	Opp w/15+ 3-pointers made	6-6 3-8 9-14 vs. CHA 4/14/24	Darius Garland w/10+ asts	3-1 1-1 4-2 vs. PHI 3/29/24
3+ Opp w/20+ pt scorer	2-3 1-5 3-8 @ LAL 4/6/24	Cavaliers 3FG% 40.0% or better	14-4 6-4 20-8 vs. CHA 4/14/24	Darius Garland w/3+ 3FGM	3-6 4-9 7-15 vs. IND 4/12/24
Cavaliers w/30+ pt scorer	12-5 6-4 18-9 vs. IND 4/12/24	Opp 3FG% 40.0% or better	8-10 3-10 11-20 vs. CHA 4/14/24	Darius Garland w/3+ stls	0-0 4-2 4-2 @ LAC 4/7/24
Opp w/30+ pt scorer	7-5 6-7 13-12 vs. MEM 4/10/24	Cavaliers FT% 80.0 or better	7-6 8-9 15-15 @ LAC 4/7/24	Darius Garland w/double-double	3-1 1-1 4-2 vs. PHI 3/29/24
	8-2 5-6 13-8 @ LAC 4/7/24				
All 5 Starters w/10+ pts		Opp FT% 80.0 or better		Evan Mobley w/30+ pts	• · · · · · · · · · · · · · · · · · · ·
Opp 5 Starters w/10+ pts	0-0 0-0 0-0	Cavaliers FT% below 70.0	8-5 6-5 14-10 vs. CHA 4/14/24	Evan Mobley w/25+ pts	0-1 1-1 1-2 @ CHI 2/28/24
2+ reserves w/10+ pts	19-4 8-10 27-14 vs. CHA 4/14/24	Opp FT% below 70.0	6-2 8-6 14-8 @ LAL 4/6/24	Evan Mobley w/20+ pts	1-2 6-5 7-7 @ LAC 4/7/24
Opp 2+ reserves w/10+ pts	0-0 0-0 0-0	Cavaliers FTM >= Opp FTA	8-4 9-5 17-9 vs. MEM 4/10/24	Evan Mobley w/15+ pts	6-3 9-7 15-10 @ LAC 4/7/24
3+ reserves w/10+ pts	6-0 2-0 8-0 @ TOR 2/10/24	Opp FTM >= Cavaliers FTA	9-5 6-7 15-12 vs. CHA 4/14/24	Evan Mobley w/10+ pts	14-9 12-9 26-18 vs. CHA 4/14/24
Opp 3+ reserves w/10+ pts	0-0 0-0 0-0	Cavaliers FG% >= Opp FG%	19-1 19-2 38-3 vs. MEM 4/10/24	Evan Mobley w/10+ FTA	0-1 1-0 1-1 @ DET 3/1/24
Cavaliers <20 pts. in 1st qtr	2-1 2-1 4-2 vs. MIN 3/8/24	Opp FG% >= Cavaliers FG%	4-13 1-13 5-26 vs. CHA 4/14/24	Evan Mobley w/15+ REB	2-1 1-0 3-1 @ DET 3/1/24
Opp <20 pts. in 1st qtr	3-0 2-1 5-1 vs. MIN 3/8/24	Cavaliers w/30+ FTA	3-0 3-3 6-3 vs. MIN 3/8/24	Evan Mobley w/10+ REB	8-6 7-4 15-10 vs. MEM 4/10/24
Cavaliers w/30+ pts in 1st qtr	13-7 12-6 25-13 vs. CHA 4/14/24	Opp w/30+ FTA	2-0 4-3 6-3 @ CHI 2/28/24	Evan Mobley w/3+ 3FGM	0-0 1-0 1-0 @ SAS 2/3/24
Opp w/30+ pts in 1st qtr	8-9 7-14 15-23 @ LAC 4/7/24	Cavaliers w/20+ asts	25-14 22-18 47-32 vs. CHA 4/14/24	Evan Mobley w/3+ stls	1-1 0-1 1-2 vs. MEM 4/10/24
Cavaliers under 50 pts 1st half	4-3 1-4 5-7 vs. MEM 4/10/24	Opp w/20+ asts	21-13 20-19 41-32 vs. CHA 4/14/24	Evan Mobley w/double-double	8-5 6-3 14-8 vs. MEM 4/10/24
Opp under 50 pts 1st half	8-1 9-1 17-2 @ UTA 4/2/24	Cavaliers w/25+ asts	24-13 17-11 41-24 vs. CHA 4/14/24	Donovan Mitchell w/40+ pts	3-1 1-0 4-1 @ WAS 2/7/24
Cavaliers 50+ pts 1st half	22-12 21-15 43-27 vs. CHA 4/14/24	Opp w/25+ asts	8-11 9-13 17-24 vs. CHA 4/14/24	Donovan Mitchell w/30+ pts	11-3 5-2 16-5 vs. IND 4/12/24
Opp 50+ pts 1st half	18-14 13-18 31-32 vs. CHA 4/14/24	Cavaliers w/30+ asts	11-8 8-2 19-10 vs. CHA 4/14/24	Donovan Mitchell w/20+ pts	17-6 12-9 29-15 vs. IND 4/12/24
Cavaliers 60+ pts in 1st half	15-3 8-5 23-8 vs. IND 4/12/24	Opp w/30+ asts	2-7 1-5 3-12 vs. CHA 4/14/24	Donovan Mitchell w/10+ REB	2-0 1-0 3-0 vs. BKN 1/11/24
Opp 60+ pts in 1st half	2-7 3-14 5-21 @ LAL 4/6/24	Cavaliers asts >= Opp asts	20-7 15-7 35-14 vs. MEM 4/10/24	Donovan Mitchell w/10+ asts	2-0 1-0 3-0 vs. LAC 1/29/24
Cavaliers lead by 10+ pts	21-6 19-4 40-10 vs. CHA 4/14/24	Opp asts >= Cavaliers asts	4-8 7-10 11-18 vs. CHA 4/14/24	Donovan Mitchell w/3+ stls	5-4 3-3 8-7 vs. IND 4/12/24
	6-13 5-16 11-29 vs. CHA 4/14/24		15-8 9-8 24-16 vs. IND 4/12/24	Donovan Mitchell w/double-double	
Opp leads by 10+ pts		Cavaliers w/12 or fewer TOs			
Games decided by 10+ points	12-6 12-10 24-16 vs. CHA 4/14/24	Opp w/12 or fewer TOs	14-8 12-9 26-17 vs. CHA 4/14/24	Isaac Okoro w/20+ pts	
Games decided by 4-9 points	8-6 7-7 15-13 vs. IND 4/12/24	Cavaliers w/20+ TOs	1-0 0-0 1-0 vs. WAS 1/5/24	Isaac Okoro w/15+ pts	4-3 2-2 6-5 @ ATL 3/6/24
Games decided by 3 or less points	6-3 3-2 9-5 @ LAC 4/7/24	Opp w/20+ TOs	0-1 1-0 1-1 vs. POR 11/30/23	Isaac Okoro w/10+ pts	10-9 6-7 16-16 vs. CHA 4/14/24
Both teams score 100+ pts	21-11 13-14 34-25 vs. CHA 4/14/24	Cavaliers TO >= Opp TO	11-7 10-11 21-18 vs. CHA 4/14/24	Isaac Okoro w/3+ 3FGM	5-2 1-1 6-3 vs. CHA 4/14/24
Both teams under 100 pts	0-0 1-0 1-0 @ NYK 11/1/23	Opp TO >= Cavaliers TO	11-6 11-7 22-13 vs. IND 4/12/24	Isaac Okoro w/3+ stls	1-1 1-0 2-1 vs. PHX 3/11/24
Cavaliers score under 100 pts	0-4 1-5 1-9 @ LAL 4/6/24	Cavaliers w/50+ REB	5-1 6-0 11-1 @ DET 3/1/24	Jarrett Allen w/30+ pts	1-1 0-0 1-1 vs. MIN 3/8/24
Opp scores under 100 pts	5-0 9-0 14-0 vs. MEM 4/10/24	Opp w/50+ REB	3-0 5-3 8-3 @ DEN 3/31/24	Jarrett Allen w/25+ pts	4-2 2-0 6-2 vs. IND 4/12/24
Cavaliers score 100+ pts	26-11 21-14 47-25 vs. CHA 4/14/24	Cavaliers REB >= Opp REB	19-3 14-2 33-5 vs. IND 4/12/24	Jarrett Allen w/20+ pts	7-4 7-4 14-8 vs. IND 4/12/24
Opp scores 100+ pts	21-15 13-19 34-34 vs. CHA 4/14/24	Opp REB >= Cavaliers REB	7-10 7-14 14-24 vs. CHA 4/14/24	Jarrett Allen w/15+ pts	15-8 11-9 26-17 vs. IND 4/12/24
Cavaliers score 110+ pts	21-6 17-9 38-15 vs. CHA 4/14/24	Cavaliers w/10+ more REB than Opp	9-0 7-0 16-0 vs. CHA 3/25/24	Jarrett Allen w/10+ pts	25-11 18-16 43-27 vs. CHA 4/14/24
Opp scores 110+ pts	10-10 5-16 15-26 vs. CHA 4/14/24	Opp w/10+ more REB than CLE	2-0 2-5 4-5 @ LAC 4/7/24	Jarrett Allen w/10+ FTA	2-0 1-0 3-0 vs. MIN 3/8/24
Cavaliers tied or lead after the 3rd qtr	22-4 21-2 43-6 vs. CHA 4/14/24	Cavaliers w/10+ stls	5-4 6-5 11-9 vs. MEM 4/10/24	Jarrett Allen w/15+ REB	4-1 5-1 9-2 vs. MIA 3/20/24
Cavaliers tied or lead at halftime	22-6 18-5 40-11 vs. CHA 4/14/24	Opp w/10+ stls	6-3 5-4 11-7 vs. CHA 4/14/24	Jarrett Allen w/10+ REB	17-7 14-7 31-14 vs. IND 4/12/24
Cavaliers tied or lead after 1st gtr	19-6 16-6 35-12 vs. CHA 4/14/24	2+ Cavaliers w/double-double	10-5 7-1 17-6 vs. MEM 4/10/24	Jarrett Allen w/3+ stls	0-1 1-1 1-2 @ ATL 1/20/24
Cavaliers trailing after the 3rd qtr	4-11 1-17 5-28 @ LAL 4/6/24	2+ Opp w/double-double	2-4 4-6 6-10 @ LAC 4/7/24	Jarrett Allen w/double-double	16-7 13-6 29-13 vs. IND 4/12/24
Cavaliers trailing at halftime	4-9 4-14 8-23 vs. MEM 4/10/24	3+ Cavaliers w/double-double	1-0 0-0 1-0 vs. PHI 3/29/24	Max Strus w/20+ pts	4-1 4-1 8-2 @ LAC 4/7/24
		3+ Opp w/double-double			. 0
Cavaliers trailing after 1st qtr	7-9 6-13 13-22 @ LAL 4/6/24		0-0 0-1 0-1 @ CHI 2/28/24	Max Strus w/10+ REB	
1st game Back-to-Back	4-5 3-3 7-8 @ LAL 4/6/24	Cavaliers PITP >= Opp PITP	18-6 13-7 31-13 vs. IND 4/12/24	Max Strus w/10+ asts	0-1 0-0 0-1 vs. CHA 4/14/24
2nd game Back-to-Back	0-0 0-0 0-0	Opp PITP >= Cavaliers PITP	7-6 6-9 13-15 @ LAL 4/6/24		
1st game after a win	16-11 10-11 26-22 vs. CHA 4/14/24	Cavaliers 2CP >= Opp 2CP	18-6 14-4 32-10 vs. CHA 4/14/24		
1st game after a loss	10-4 11-8 21-12 vs. MEM 4/10/24	Opp 2CP >= Cavaliers 2CP	8-8 7-13 15-21 vs. MEM 4/10/24		
On Monday	5-2 2-3 7-5 vs. CHA 3/25/24	Cavaliers FB Pts >= Opp FB Pts	14-7 11-7 25-14 @ PHX 4/3/24		
On Tuesday	3-1 2-1 5-2 @ UTA 4/2/24	Opp FB Pts >= Cavaliers FB Pts	12-7 11-9 23-16 vs. CHA 4/14/24		
On Wednesday	7-2 6-6 13-8 vs. MEM 4/10/24				
On Thursday	1-3 2-1 3-4 vs. ORL 2/22/24				
On Friday	5-2 3-3 8-5 vs. IND 4/12/24				
On Saturday	1-2 6-2 7-4 @ LAL 4/6/24				
On Sunday	4-3 1-3 5-6 vs. CHA 4/14/24				
January	8-0 3-2 11-2 vs. DET 1/31/24				
February	3-2 6-2 9-4 @ CHI 2/28/24				
March	4-4 3-6 7-10 @ DEN 3/31/24				
	2-1 1-3 3-4 vs. CHA 4/14/24				
April					
October	0-3 1-0 1-3 vs. NYK 10/31/23				
November	5-3 4-3 9-6 vs. POR 11/30/23				
Docombor	4.2 4.3 0 E MIL 40/00/00				





4-2 4-3 8-5 vs. MIL 12/29/23

December



				SCORE	HOME	ROAD	TOTAL	CAVALIERS		CAVALIERS		CAVALIERS		OPPONENT	
DATE	OPPONENT	H-R	W-L	CLE-OPP	RECORD	RECORD	RECORD	HI SCORER	PT	HI REBR	RB	HI ASSISTS	AST	HI SCORER	PT ATTEND
10/25/2023	at Nets	R	W	114-113	0-0	1-0	1-0	D. Mitchell/M. Strus	-		_	D. Mitchell	6	C. Thomas	36 17,931
10/27/2023	Thunder	Н	L	105-108	0-1	1-0	1-1	D. Mitchell	-	,	\rightarrow	D. Mitchell	5	S. Gilgeous-Alexander	34 19,432
10/28/2023	Pacers	Н	L	113-125	0-2	1-0	1-2	E. Mobley	-	•	\rightarrow	C. LeVert	8	A. Nesmith	26 19,432
10/31/2023	Knicks	H R	W	91-109	0-3	1-0	1-3	D. Mitchell	-	·		E. Mobley	5	J. Randle/J. Brunson	19 19,432 24 19.812
11/01/2023	at Knicks at Pacers	R	ı	95-89 116-121	0-3	2-0	2-3	D. Mitchell D. Mitchell			-	C. LeVert/E. Mobley D. Mitchell	0	J. Brunson M. Turner	27 16,744
11/05/2023	Warriors	Н	W	115-104	1-3	2-1	3-4	D. Mitchell	\rightarrow	,	_	D. Garland/D. Mitchell	7	S. Curry	28 19,432
11/03/2023	at Thunder	R	ı	120-128	1-3	2-1	3-5	C. LeVert	-	M. Strus		D. Garland	9	S. Gilgeous-Alexander	43 16,314
11/11/2023	at Warriors	R	W	118-110	1-3	3-2	4-5	C. LeVert	\vdash			D. Mitchell	5	S. Curry	30 18,064
11/13/2023	at Kings	R	L	120-132	1-3	3-3	4-6	D. Mitchell	\rightarrow			D. Garland	6	D. Fox	28 17,829
11/15/2023	at Trail Blazers	R	W	109-95	1-3	4-3	5-6	D. Mitchell	_	·		M. Strus	7	J. Grant	17 18,137
11/17/2023	Pistons	Н	W	108-100	2-3	4-3	6-6	D. Garland	28	E. Mobley	10	E. Mobley/C. Porter Jr.	5	C. Cunningham	20 19,432
11/19/2023	Nuggets	Н	W	121-109	3-3	4-3	7-6	D. Garland	26	D. Wade/E. Mobley	10	D. Garland	6	M. Porter Jr.	21 19,432
11/21/2023	at 76ers	R	W	122-119	3-3	5-3	8-6	D. Garland	32	J. Allen	13	C. Porter Jr.	9	J. Embiid	32 20,565
11/22/2023	Heat	Н	L	96-129	3-4	5-3	8-7	C. Porter Jr.	16	E. Mobley	10	C. Porter Jr.	5	K. Lowry	28 19,432
11/25/2023	Lakers	Н	L	115-121	3-5	5-3	8-8	D. Mitchell	22	J. Allen	14	C. LeVert	8	A. Davis	32 19,432
11/26/2023	Raptors	Н	W	105-102	4-5	5-3	9-8	D. Garland	24	E. Mobley	14	D. Garland	8	P. Siakam/J. Poeltl	18 19,432
11/28/2023	Hawks	Н	W	128-105	5-5	5-3	10-8	D. Mitchell	40	E. Mobley	19	D. Garland	8	D. Hunter/B. Bogdanovic	18 19,432
11/30/2023	Trail Blazers	Н	L	95-103	5-6	5-3	10-9	D. Mitchell	-		\rightarrow	D. Garland	7	S. Sharpe	29 19,432
12/02/2023	at Pistons	R	W	110-101	5-6	6-3	11-9	D. Garland/M. Strus	-	*	_	D. Garland/M. Strus	5	C. Cunningham	23 18,924
12/06/2023	Magic	Н	W	121-111	6-6	6-3	12-9	D. Mitchell	\rightarrow			D. Garland	9	P. Banchero	42 19,432
12/08/2023	at Heat	R	W	111-99	6-6	7-3	13-9	D. Mitchell	\vdash			D. Mitchell/D. Garland	6	J. Richardson/K. Lowry	17 19,600
12/11/2023	at Magic	R	L	94-104	6-6	7-4	13-10	D. Garland	-	'		D. Garland	5	P. Banchero	20 19,032
12/12/2023	at Celtics	R	L	113-120	6-6	7-5	13-11	D. Mitchell	\rightarrow	M. Strus	\rightarrow	D. Garland	7	J. Brown/J. Tatum	25 19,156
12/14/2023	at Celtics	R	L	107-116	6-6	7-6	13-12	D. Mitchell	-			D. Mitchell	6	J. Tatum	27 19,156
12/16/2023	Hawks	H	W	127-119	7-6	7-6	14-12	J. Allen			14	D. Mitchell	13	T. Young	35 19,432
12/18/2023	Rockets	Н	W	135-130	8-6	7-6	15-12	D. Mitchell S. Morrill	-	I. Okoro/C. LeVert	/ 8	I. Okoro/D. Mitchell	7	F. VanVleet	27 19,432
12/20/2023	Jazz	Н	W	124-116	9-6	7-6	16-12	S. Merrill	\rightarrow	J. Allen		C. LeVert	11	L. Markkanen	26 19,432
12/21/2023	Pelicans at Bulls	H R	L M	104-123	9-7	7-6	16-13	D. Wade	20	D. Wade		C. Porter Jr.	11	T. Murphy III	28 19,432
12/23/2023	at Bulls at Mavericks	R	W	109-95 113-110	9-7	8-6 9-6	17-13 18-13	M. Strus C. LeVert	-			C. Porter Jr./C. LeVert	7	D. DeRozan L. Dončić	21 19,583 39 20,377
12/27/2023	Bucks	Н	ı	111-119	9-8	9-6	18-14	D. Mitchell	-		\rightarrow	D. Mitchell	9	G. Antetokounmpo	34 19,432
01/01/2024	at Raptors	R	L	121-124	9-8	9-7	18-15	C. LeVert	\vdash			D. Mitchell	7	P. Siakam	36 19,800
01/03/2024	Wizards	Н	W	140-101	10-8	9-7	19-15	M. Strus	-			J. Allen	7	K. Kuzma	16 19,432
01/05/2024	Wizards	н	w	114-90	11-8	9-7	20-15	D. Mitchell	\rightarrow		_	C. LeVert	11	T. Jones	16 19,432
01/07/2024	Spurs	н	w	117-115	12-8	9-7	21-15	J. Allen	29			D. Mitchell	9	V. Wembanyama	24 19,432
01/11/2024	Nets	н	W	111-102	13-8	9-7	22-15	D. Mitchell	-			D. Mitchell	6	M. Bridges/C. Thomas	26 15,887
01/15/2024	Bulls	Н	W	109-91	14-8	9-7	23-15	D. Mitchell	34	J. Allen	14	D. Mitchell/C. LeVert	7	C. White	18 19,432
01/17/2024	Bucks	Н	W	135-95	15-8	9-7	24-15	G. Niang	\rightarrow			D. Mitchell/I. Okoro	7	D. Lillard	17 19,432
01/20/2024	at Hawks	R	W	116-95	15-8	10-7	25-15	D. Mitchell/S. Merrill	-			D. Mitchell	8	D. Murray	24 17,047
01/22/2024	at Magic	R	W	126-99	15-8	11-7	26-15	S. Merrill	26	J. Allen	11	D. Mitchell	13	P. Banchero	18 19,301
01/24/2024	at Bucks	R	L	116-126	15-8	11-8	26-16	D. Mitchell	23	J. Allen	12	D. Mitchell	8	G. Antetokounmpo	35 17,510
01/26/2024	at Bucks	R	W	112-100	15-8	12-8	27-16	D. Mitchell	32	J. Allen	14	D. Mitchell	6	G. Antetokounmpo/D. Lillard	22 17,855
01/29/2024	Clippers	Н	W	118-108	16-8	12-8	28-16	D. Mitchell	28	J. Allen	17	D. Mitchell	12	K. Leonard	30 19,432
01/31/2024	Pistons	Н	W	128-121	17-8	12-8	29-16	D. Mitchell	45	J. Allen	11	D. Mitchell	8	D. Gallinari	20 19,432
02/01/2024	at Grizzlies	R	W	108-101	17-8	13-8	30-16	D. Mitchell	25	M. Strus	10	D. Mitchell/D. Garland	7	J. Jackson Jr.	25 15,505
02/03/2024	at Spurs	R	W	117-101	17-8	14-8	31-16	D. Mitchell	-	J. Allen	16	D. Mitchell	7	D. Vassell	22 18,354
02/05/2024	Kings	Н	W	136-110	18-8	14-8	32-16	D. Mitchell	-	E. Mobley		C. LeVert/E. Mobley	7	H. Barnes	22 19,432
02/07/2024	at Wizards	R	W	114-106	18-8	15-8	33-16	D. Mitchell	\rightarrow	J. Allen	-	D. Mitchell/C. LeVert	5	K. Kuzma	28 15,860
02/08/2024	at Nets	R	W	118-95	18-8	16-8	34-16	D. Mitchell	\vdash	· · · · · · · · · · · · · · · · · · ·	-	D. Garland	7	M. Bridges	26 17,304
02/10/2024	at Raptors	_	W	119-95	18-8	17-8	35-16	J. Allen	-		-	D. Garland	8	S. Barnes	24 19,800
02/12/2024	76ers	Н	L	121-123	18-9	17-8	35-17	D. Mitchell		**	-	D. Garland	9	B. Hield/K. Oubre Jr.	24 19,432
02/14/2024	Bulls	Н	W	108-105	19-9	17-8	36-17	D. Mitchell				C. LeVert	9	C. White	32 19,432
02/22/2024	Magic	-	L	109-116	19-10	17-8	36-18	D. Garland/M. Strus/J. Allen	-		_	D. Garland	10	M. Wagner	22 19,432
02/23/2024	at 76ers at Wizards	R R	W	97-104 114-105	19-10 19-10	17-9 18-9	36-19 37-19	J. Allen	-	*		D. Garland C. LeVert	9	T. Maxey J. Poole	24 19,938 31 17,895
02/25/2024	at wizards Mavericks	Н	W	121-119	20-10	18-9	38-19	D. Mitchell	\vdash			E. Mobley/D. Garland	7	J. Poole L. Dončić	45 19,432
02/28/2024	at Bulls	R	1	123-132	20-10	18-10	38-20	E. Mobley	-	*	\rightarrow	C. LeVert	15	D. DeRozan	35 21,700
03/01/2024	at Pistons	R	W	110-100	20-10	19-10	39-20	D. Garland	-		-	E. Mobley	7	C. Cunningham	21 19,299
03/03/2024	Knicks	Н	L	98-107	20-11	19-10	39-21	S. Merrill	_	•		J. Allen/E. Mobley	6	D. DiVincenzo	28 19,432
03/05/2024	Celtics	Н	W	105-104	21-11	19-10	40-21	D. Wade	\rightarrow	,	_	D. Garland	11	J. Tatum	26 19,432
03/06/2024	at Hawks	R	L	101-112	21-11	19-11	40-22	J. Allen	-		_	C. LeVert/D. Garland	7	S. Bey/B. Bogdanovic	23 15,841
03/08/2024	Timberwolves	Н	W	113-104	22-11	19-11	41-22	D. Garland	\rightarrow			D. Garland/C. LeVert	8	N. Reid	34 19,432
03/10/2024	Nets	Н	L	101-120	22-12	19-11	41-23	G. Niang	\rightarrow		9	C. LeVert	7	C. Thomas	29 19,432
03/11/2024	Suns	Н	L	111-117	22-13	19-11	41-24	D. Garland	30	J. Allen	10	C. LeVert	11	K. Durant	37 19,432
03/13/2024	at Pelicans	R	W	116-95	22-13	20-11	42-24	D. Garland	27	J. Allen	10	D. Garland	11	Z. Williamson	33 17,727
03/16/2024	at Rockets	R	L	103-117	22-13	20-12	42-25	C. LeVert	21	S. Merrill	8	C. LeVert	7	J. Green	26 18,055
03/18/2024	at Pacers	R	W	108-103	22-13	21-12	43-25	J. Allen/C. LeVert	\rightarrow	*******	\rightarrow	C. LeVert	11	P. Siakam	19 17,274
03/20/2024	Heat	Н	L	104-107	22-14	21-12	43-26	J. Allen	\rightarrow		_	C. LeVert	12	J. Butler	30 19,432
03/22/2024	at Timberwolves	R	L	91-104	22-14	21-13	43-27	D. Garland	-		_	C. LeVert	6	M. Conley	21 18,024
03/24/2024	at Heat	R	L	84-121	22-14	21-14	43-28	E. Mobley	-	C. Porter Jr./G. Niang/J. Allen/E. Mobley		S. Merrill	6	H. Highsmith	18 19,645
03/25/2024	Homets	Н	W	115-92	23-14	21-14	44-28	J. Allen/E. Mobley/G. Niang	\rightarrow			D. Garland	10	B. Miller	24 19,432
03/27/2024	at Hornets	R	L	111-118	23-14	21-15	44-29	J. Allen	-	J. Allen	-	D. Garland	12	B. Miller	31 15,303
03/29/2024	76ers	-	W	117-114	24-14	21-15	45-29	G. Niang	\rightarrow	-		D. Garland	12	K. Lowry	23 19,432
03/31/2024	at Nuggets	R	L	101-130	24-14	21-16	45-30	E. Mobley	\rightarrow			D. Garland	7	N. Jokic	26 19,621
04/02/2024	at Jazz	_	W	129-113	24-14	22-16	46-30	C. LeVert	-		_	D. Garland	8	B. Sensabaugh	22 18,206
04/03/2024	at Suns	R	L	101-122	24-14	22-17	46-31	D. Mitchell	-		\rightarrow	M. Strus/D. Garland	8	D. Booker	40 17,071
04/06/2024	at Lakers	R	L	97-116	24-14	22-18	46-32	D. Garland	\rightarrow		\rightarrow	D. Mitchell	0	D. Russell	28 18,997
04/07/2024	at Clippers	R H	W	118-120	24-14 25-14	22-19 22-19	46-33	D. Garland D. Mitchell	-		_	M. Strus D. Garland	9	P. George	39 19,370 32 19,432
04/10/2024	Grizzlies Pacers	Н	W	110-98 129-120	26-14	22-19	47-33 48-33	D. Mitchell	-		-	M. Strus	9	J. LaRavia P. Siakam/T. Haliburton	19 19,432
04/12/2024	Homets	Н	1	110-120	26-14	22-19	48-34	G. Niang	\rightarrow		\rightarrow	M. Strus		N. Smith Jr.	24 19,432
JT1 17/2U24	· iomoto	100	-	1110-120	20110	122,19	10-04	o many	10	0000	·	Ou uo	11	I.v. Omiai di.	13,432





DATE GAME WIL FG FGA PCT 3FG 3FGA PCT FT FTA PCT OR DR REB AST PCT 10/25 Cavaliers W 44 94 0.468 17 43 0.395 9 10 0.900 9 29 38 25 22 17,931 at Nets 42 84 0.500 9 27 0.333 20 26 0.769 13 37 50 30 16 19/432 VS. Thunder L 40 87 0.460 13 26 0.500 15 19 0.789 6 41 47 22 17 17 17 17 18 18 18 19 19 19 19 19	ST 10 6 10 8 2 3 6 9 7 10 10 7 8 10 9 10 10 13 5 5 9 9 8 6 9 9 10 10 10 10 10 10 10 10 10 10 10 10 10	10 10 18 14 18 7 8 15 14 18 14 13 19 18 13 20 14 11 20 11 11 10 10 10 11 10 11 10 11 10 11 10 11 10 11 10 11 10 11 10 11 10 11 10 10	88 6 8 10 6 4 6 1 5 3 9 5 2 4 5 8 3 3 1 4	PTS 114 113 105 108 113 125 91 109 95 89 116 121 115 104 120 128
17,931 al Nets	6 10 8 2 2 3 6 9 7 10 110 7 8 8 110 9 110 113 5 5 3 3 3 5 5 9 9 8 8 6 6 7 9 9	18 14 18 7 8 15 14 18 14 13 19 18 13 20 14 11 10 11 10 18 14	6 8 10 6 4 6 1 5 3 9 5 2 4 5 8 3 3 3 1 4 4	113 105 108 113 125 91 109 95 89 116 121 115 104 120 128 118
10 27 Cavaliers	10 8 2 3 6 9 7 10 10 7 8 10 9 10 13 5 3 3 5 9 9	14 18 7 8 15 14 18 19 18 19 18 13 20 14 11 10 18 14	8 10 6 4 6 1 5 3 9 5 2 4 5 8 3 3 1 4	105 108 113 125 91 109 95 89 116 121 115 104 120 128 118
10/28 Cavallers	2 3 6 9 7 10 10 7 8 10 9 10 13 5 3 3 3 5 9 9	7 8 15 14 18 14 13 19 18 13 20 14 11 20 11 10 18	6 4 6 1 5 3 9 5 2 4 5 8 8 3 3 1 4 4	113 125 91 109 95 89 116 121 115 104 120 128 118
19,432 vs. Pacers	3 6 9 7 10 10 7 8 10 9 10 13 5 3 3 3 5 9 9 8 6 7	8 115 14 18 14 13 19 18 13 20 14 11 20 11 10 10 18 14 11 20	4 6 1 5 3 9 5 2 4 5 8 3 3 1 4	125 91 109 95 89 116 121 115 104 120 128 118 110
10/31 Cavaliers	6 9 7 10 10 10 7 8 8 10 9 10 13 5 5 3 3 3 5 5 9 9 8 8 6 7 7 9	15 14 18 14 13 19 18 13 20 14 11 20 11 10 18 14	6 1 5 3 9 5 2 4 5 8 3 3 1 4	91 109 95 89 116 121 115 104 120 128 118
19,432 vs. Knicks 38	9 7 10 10 7 8 10 9 10 13 5 3 3 3 5 9 9	14 18 14 13 19 18 13 20 14 11 20 11 10 18 14	1 5 3 9 5 2 4 5 8 3 3 1 4	109 95 89 116 121 115 104 120 128 118 110
19,812 at Knicks 32 92 0.348 5 30 0.167 20 30 0.667 16 34 50 18 16 11/3 Cavaliers L 444 84 0.524 8 28 0.286 20 25 0.800 5 30 35 27 20 20 21 22 23 24 24 24 26 26 27 26 27 27 27 28 28 28 28 28	10 10 7 8 10 9 10 13 5 3 3 3 5 9 9	14 13 19 18 13 20 14 11 20 11 10 18 14 11 12	3 9 5 2 4 5 8 3 3	89 116 121 115 104 120 128 118 110
11/3	10 7 8 10 9 10 13 5 3 3 5 9 9 9 8 6 7	13 19 18 13 20 14 11 20 11 10 18 14	9 5 2 4 5 8 3 3 1 4	116 121 115 104 120 128 118 110
16,744 at Pacers 45 86 0.523 15 31 0.484 16 24 0.667 7 33 40 28 18	7 8 10 9 10 13 5 3 3 5 9 9 8 6 7	19 18 13 20 14 11 20 11 10 18 14	5 2 4 5 8 3 3 1 4	121 115 104 120 128 118 110
11/5	10 9 10 13 5 3 3 5 9 9 8 6 7	13 20 14 11 20 11 10 18 14 12	4 5 8 3 3 1 4	104 120 128 118 110
11/16 Cavaliers	9 10 13 5 3 3 5 9 9 8 6 7	20 14 11 20 11 10 18 14	5 8 3 3 1 4	120 128 118 110
16,314 at Thunder	10 13 5 3 3 5 9 9 8 6 7	14 11 20 11 10 18 14 12	8 3 3 1 4	128 118 110
11/11	13 5 3 3 5 9 9 8 6 7	11 20 11 10 18 14 12	3 3 1 4	118 110
18,064 at Warriors 37 90 0.411 13 38 0.342 23 30 0.767 15 40 55 26 25	5 3 3 5 9 9 8 6 7	11 10 18 14 12	1 4	
17,829 at Kings 49 83 0.590 20 42 0.476 14 22 0.636 8 29 37 32 15 11/15 Cavaliers W 42 75 0.560 9 30 0.300 16 21 0.762 7 40 47 23 16 18,137 at Trail Blazers 34 91 0.374 13 38 0.342 14 16 0.875 8 22 30 24 21 11/17 Cavaliers W 42 82 0.512 9 21 0.429 15 21 0.714 7 32 39 21 9 19,432 vs. Pistons 39 91 0.429 9 35 0.257 13 15 0.867 18 33 51 20 15 11/19 Cavaliers W 45 82 0.549 11 27 0.407 <	3 5 9 9 8 6 7	10 18 14 12	4	400
11/15 Cavaliers W 42 75 0.560 9 30 0.300 16 21 0.762 7 40 47 23 16 18,137 at Trail Blazers 34 91 0.374 13 38 0.342 14 16 0.875 8 22 30 24 21 11/17 Cavaliers W 42 82 0.512 9 21 0.429 15 21 0.714 7 32 39 21 9 19,432 vs. Pistons 39 91 0.429 9 35 0.257 13 15 0.867 18 33 51 20 15 11/19 Cavaliers W 45 82 0.549 11 27 0.407 20 26 0.769 11 36 47 30 18 19,432 vs. Nuggets 39 82 0.476 14 29 0.483	5 9 9 8 6 7	18 14 12		120
18,137 at Trail Blazers 34 91 0.374 13 38 0.342 14 16 0.875 8 22 30 24 21	9 9 8 6 7 9	14 12	9	132 109
11/17 Cavaliers W 42 82 0.512 9 21 0.429 15 21 0.714 7 32 39 21 9 19,432 vs. Pistons 39 91 0.429 9 35 0.257 13 15 0.867 18 33 51 20 15 11/19 Cavaliers W 45 82 0.549 11 27 0.407 20 26 0.769 11 36 47 30 18 19,432 vs. Nuggets 39 82 0.476 14 29 0.483 17 23 0.739 9 24 33 23 21 11/21 Cavaliers W 46 94 0.489 9 25 0.360 21 25 0.840 14 42 56 33 21 20,565 at 76ers 40 96 0.417 11 35 0.314 28 34 0.824 14 30 44 19 25 11/22 Cavaliers L 36 77 0.468 14 30 0.467 10 14 0.714 7 27 34 25 17 19,432 vs. Heat 46 88 0.523 20 35 0.571 17 21 0.810 10 31 41 30 15 19,432 vs. Lakers L 43 91 0.473 9 28 0.321 20 23 0.870 7 30 37 30 16 19,432 vs. Lakers 47 90 0.522 9 27 0.333 18 21 0.857 9 35 44 34 15 15 17 19,432 vs. Lakers 47 90 0.522 9 27 0.333 18 21 0.857 9 35 44 34 15 15 17 17 10 18 17 17 17 18 17 18 17 18 17 18 18	8 6 7 9	1	3	95
11/19 Cavaliers W 45 82 0.549 11 27 0.407 20 26 0.769 11 36 47 30 18 19,432 vs. Nuggets 39 82 0.476 14 29 0.483 17 23 0.739 9 24 33 23 21 11/21 Cavaliers W 46 94 0.489 9 25 0.360 21 25 0.840 14 42 56 33 21 20,565 at 76ers 40 96 0.417 11 35 0.314 28 34 0.824 14 30 44 19 25 11/22 Cavaliers L 36 77 0.468 14 30 0.467 10 14 0.714 7 27 34 25 17 19,432 vs. Heat 46 88 0.523 20 35 0.571	6 7 9		6	108
19,432 vs. Nuggets 39 82 0.476 14 29 0.483 17 23 0.739 9 24 33 23 21 11/21 Cavaliers W 46 94 0.489 9 25 0.360 21 25 0.840 14 42 56 33 21 20,565 at 76ers 40 96 0.417 11 35 0.314 28 34 0.824 14 30 44 19 25 11/22 Cavaliers L 36 77 0.468 14 30 0.467 10 14 0.714 7 27 34 25 17 19,432 vs. Heat 46 88 0.523 20 35 0.571 17 21 0.810 10 31 41 30 14 11/25 Cavaliers L 43 91 0.473 9 28 0.321 2	7 9	17	6	100
11/21 Cavaliers W 46 94 0.489 9 25 0.360 21 25 0.840 14 42 56 33 21 20,565 at 76ers 40 96 0.417 11 35 0.314 28 34 0.824 14 30 44 19 25 11/22 Cavaliers L 36 77 0.468 14 30 0.467 10 14 0.714 7 27 34 25 17 19,432 vs. Heat 46 88 0.523 20 35 0.571 17 21 0.810 10 31 41 30 15 11/25 Cavaliers L 43 91 0.473 9 28 0.321 20 23 0.870 7 30 37 30 16 19,432 vs. Lakers 47 90 0.522 9 27 0.333 18<	9	14 13	5	121 109
20,565 at 76ers 40 96 0.417 11 35 0.314 28 34 0.824 14 30 44 19 25 11/22 Cavaliers L 36 77 0.468 14 30 0.467 10 14 0.714 7 27 34 25 17 19,432 vs. Heat 46 88 0.523 20 35 0.571 17 21 0.810 10 31 41 30 15 11/25 Cavaliers L 43 91 0.473 9 28 0.321 20 23 0.870 7 30 37 30 16 19,432 vs. Lakers 47 90 0.522 9 27 0.333 18 21 0.857 9 35 44 34 15		16	4	122
19,432 vs. Heat 46 88 0.523 20 35 0.571 17 21 0.810 10 31 41 30 19 11/25 Cavaliers L 43 91 0.473 9 28 0.321 20 23 0.870 7 30 37 30 16 19,432 vs. Lakers 47 90 0.522 9 27 0.333 18 21 0.857 9 35 44 34 15		14	8	119
11/25 Cavaliers L 43 91 0.473 9 28 0.321 20 23 0.870 7 30 37 30 16 19,432 vs. Lakers 47 90 0.522 9 27 0.333 18 21 0.857 9 35 44 34 15	5 11	19 12	6 7	96 129
19,432 vs. Lakers 47 90 0.522 9 27 0.333 18 21 0.857 9 35 44 34 15	13	14	4	115
	9	18	8	121
11/26 Cavaliers W 45 97 0.464 10 31 0.323 5 6 0.833 12 37 49 29 18	2	14	5	105
19,432 vs. Raptors 37 89 0.416 8 32 0.250 20 29 0.690 17 33 50 17 11 11/28 Cavaliers W 50 93 0.538 13 36 0.361 15 17 0.882 12 43 55 27 20	9 8	12	12	102 128
11/28 Cavaliers W 50 93 0.538 13 36 0.361 15 17 0.882 12 43 55 27 20 20 20 20 20 20 20	9	11	3	105
11/30 Cavaliers L 38 89 0.427 7 32 0.219 12 12 1.000 14 21 35 25 15	12	19	2	95
19,432 vs. Trail Blazers 39 77 0.506 14 35 0.400 11 11 1.000 9 31 40 29 17	10	23	4	103
12/2 Cavaliers W 44 89 0.494 10 30 0.333 12 18 0.667 8 35 43 25 18 18,924 at Pistons 39 83 0.470 8 30 0.267 15 23 0.652 10 39 49 24 20	11	11 16	1 3	110 101
10,324 at risulis	5	17	2	121
19,432 vs. Magic 41 84 0.488 2 23 0.087 27 37 0.730 7 29 36 22 21	10	11	6	111
12/8 Cavaliers W 40 87 0.460 14 38 0.368 17 26 0.654 12 39 51 21 17	13	13	2	111
19,600 at Heat 37 86 0.430 15 42 0.357 10 15 0.667 7 30 37 23 23 12/11 Cavaliers L 30 85 0.353 9 40 0.225 25 33 0.758 18 30 48 15 23 23 24 25 25 25 25 25 25 25	5 10	18 14	5	99 94
19,032 at Magic 39 84 0.464 7 26 0.269 19 25 0.760 12 31 43 22 22	7	14	8	104
12/12 Cavaliers L 44 92 0.478 19 45 0.422 6 9 0.667 6 29 35 27 15	6	13	4	113
19,156 at Celtics 38 84 0.452 18 44 0.409 26 26 1.000 12 33 45 23 13 12/14 Cavaliers L 40 83 0.482 11 33 0.333 16 17 0.941 9 30 39 21 18	9 7	15 16	9	120 107
19.156 at Celtics 43 85 0.506 13 36 0.361 17 20 0.850 13 31 44 22 15	7	13	8	116
12/16 Cavaliers W 49 101 0.485 16 42 0.381 13 15 0.867 18 31 49 32 22	8	11	3	127
19,432 vs. Hawks 41 85 0.482 15 36 0.417 22 25 0.880 6 28 34 21 21	5	11	4	119
12/18 Cavaliers W 47 97 0.485 19 48 0.396 22 34 0.647 14 24 38 29 25 19,432 vs. Rockets 47 102 0.461 12 33 0.364 24 27 0.889 15 32 47 34 32	7 9	12 14	8 5	135 130
12/20 Cavaliers W 45 96 0.469 23 51 0.451 11 16 0.688 14 30 44 34 23	8	12	3	124
19,432 vs. Jazz 40 78 0.513 13 30 0.433 23 28 0.821 6 32 38 24 22	5	16	6	116
12/21 Cavaliers L 41 87 0.471 17 44 0.386 5 8 0.625 6 29 35 34 13 19,432 vs. Pelicans 47 86 0.547 15 35 0.429 14 16 0.875 7 33 40 32 15	7	12 9	3 4	104 123
19,432 vs. Pelicans 47 86 0.547 15 35 0.429 14 16 0.875 7 33 40 32 15 12/23 Cavaliers W 39 88 0.443 12 45 0.267 19 26 0.731 15 33 48 28 16	7	13	4	109
19,583 at Bulls 35 80 0.438 8 35 0.229 17 19 0.895 5 32 37 23 22	6	12	5	95
12/27 Cavaliers W 40 92 0.435 17 43 0.395 16 23 0.696 18 39 57 33 21	7	16	4	113
20,377 at Mavericks 39 88 0.443 10 37 0.270 22 26 0.846 7 30 37 21 21 12/29 Cavaliers L 49 103 0.476 6 43 0.140 7 9 0.778 7 30 37 28 20	12 11	10	7	110
19,432 vs. Bucks	5	17	6	119
1/1 Cavaliers L 43 89 0.483 12 36 0.333 23 26 0.885 6 37 43 25 29	9	9	2	121
19,800 at Raptors	5	11	4	124 140
1/3 Cavaliers W 54 101 0.535 20 42 0.476 12 16 0.750 18 44 62 37 13 19,432 vs. Wizards 42 101 0.416 12 35 0.343 5 11 0.455 12 24 36 22 14	8	8	8 5	140
1/5 Cavaliers W 41 77 0.532 16 33 0.485 16 23 0.696 12 40 52 31 19	9	24	1	114
19,432 vs. Wizards 35 84 0.417 9 30 0.300 11 15 0.733 7 24 31 19 15	12	17	8	90
1/7 Cavaliers W 43 88 0.489 16 43 0.372 15 21 0.714 12 32 44 27 16 19.432 vs. Spurs 41 86 0.477 14 37 0.378 19 22 0.864 8 32 40 22 18	6 10	16 11	3 6	117 115
19,432 vs. Spurs	11	11	6	111
15,887 vs. Nets 37 82 0.451 8 27 0.296 20 28 0.714 9 32 41 18 29	5	17	4	102
1/15 Cavaliers W 39 95 0.411 20 57 0.351 11 11 1.000 13 35 48 28 14	9	14	3	109
19,432 vs. Bulls 35 83 0.422 9 32 0.281 12 16 0.750 6 37 43 21 17 1/17 Cavaliers W 55 93 0.591 12 28 0.429 13 19 0.684 11 44 55 36 9	8 5	19	6	91 135
1/17 Cavaliers W 55 93 0.591 12 28 0.429 13 19 0.684 11 44 55 36 9 9 19,432 vs. Bucks 38 95 0.400 12 42 0.286 7 10 0.700 9 27 36 19 18	6	10	6	95
1/20 Cavaliers W 43 85 0.506 16 43 0.372 14 16 0.875 4 45 49 32 16	7	14	6	116
17,047 at Hawks 37 93 0.398 11 38 0.289 10 15 0.667 11 34 45 25 15	5	11	4	95
1/22 Cavaliers W 45 80 0.563 20 38 0.526 16 22 0.727 9 30 39 29 20 19,301 at Magic 34 74 0.459 11 29 0.379 20 30 0.667 8 26 34 25 17	10	12 15	4 0	126 99
1/24 Cavaliers L 46 91 0.505 13 38 0.342 11 15 0.733 6 33 39 26 18	5	13	2	
17,510 at Bucks 45 90 0.500 11 29 0.379 25 28 0.893 10 36 46 24 16				116





DATE	GAME	VA//I	F0	FOA	DOT	250	2504	DOT	ET.	ETA	DOT	OB	DD.	DED	ACT	DE	CT	TO	DC	DTC
1/26	Cavaliers	W/L W	FG 38	FGA 92	PCT 0.413	3FG 14	3FGA 36	PCT 0.389	FT 22	FTA 31	PCT 0.710	OR 15	DR 36	REB 51	AST 20	PF 22	ST 7	TO 13	BS 8	PTS 112
17,855	at Bucks	**	35	87	0.413	13	34	0.382	17	24	0.708	12	39	51	21	24	6	18	4	100
1/29	Cavaliers	W	42	86	0.488	13	40	0.325	21	26	0.808	11	35	46	28	18	6	13	3	118
19,432	vs. Clippers	**	38	80	0.475	11	34	0.324	21	28	0.750	6	31	37	28	21	8	13	3	108
1/31	Cavaliers	W	47	89	0.528	12	35	0.343	22	23	0.957	10	23	33	26	15	13	9	5	128
19,432	vs. Pistons		45	81	0.556	16	31	0.516	15	19	0.789	7	28	35	27	17	8	19	3	121
2/1	Cavaliers	W	41	86	0.477	14	35	0.400	12	18	0.667	10	38	48	26	16	6	14	8	108
15,505	at Grizzlies		37	90	0.411	12	38	0.316	15	17	0.882	7	36	43	25	19	9	13	12	101
2/3	Cavaliers	W	46	97	0.474	13	44	0.295	12	13	0.923	10	41	51	31	19	6	10	4	117
18,354	at Spurs		36	98	0.367	12	40	0.300	17	21	0.810	14	40	54	23	13	6	12	6	101
2/5	Cavaliers	W	51	88	0.580	23	41	0.561	11	17	0.647	5	40	45	36	15	10	9	5	136
19,432	vs. Kings		43	93	0.462	17	44	0.386	7	12	0.583	10	30	40	28	18	5	12	1	110
2/7	Cavaliers	W	43	88	0.489	12	35	0.343	16	22	0.727	7	39	46	25	11	4	14	5	114
15,860	at Wizards		42	94	0.447	16	40	0.400	6	9	0.667	12	35	47	27	23	10	15	5	106
2/8	Cavaliers	W	43	80	0.538	15	37	0.405	17	17	1.000	7	41	48	26	18	8	17	13	118
17,304	at Nets		37	93	0.398	10	25	0.400	11	14	0.786	12	22	34	22	17	9	12	3	95
2/10	Cavaliers	W	48	92	0.522	14	41	0.341	9	13	0.692	14	33	47	36	18	5	11	4	119
19,800	at Raptors		35	87	0.402	9	31	0.290	16	23	0.696	12	28	40	22	14	7	11	3	95
2/12	Cavaliers	L	44	92	0.478	13	37	0.351	20	25	0.800	15	28	43	33	17	6	11	8	121
19,432	vs. 76ers		48	88	0.545	11	26	0.423	16	19	0.842	11	31	42	25	22	5	11	4	123
2/14	Cavaliers	W	40	83	0.482	12	37	0.324	16	21	0.762	6	30	36	31	18	6	8	2	108
19,432	vs. Bulls		38	83	0.458	14	33	0.424	15	17	0.882	9	35	44	18	21	5	15	3	105
2/22	Cavaliers	L	39	70	0.557	10	22	0.455	21	26	0.808	7	26	33	31	18	8	19	5	109
19,432	vs. Magic		43	84	0.512	14	25	0.560	16	18	0.889	10	23	33	26	23	8	13	3	116
2/23	Cavaliers	L	34	80	0.425	8	27	0.296	21	31	0.677	5	38	43	24	15	5	11	8	97
19,938	at 76ers		40	90	0.444	12	29	0.414	12	15	0.800	9	42	51	20	25	6	10	7	104
2/25	Cavaliers	W	42	83	0.506	10	32	0.313	20	27	0.741	6	41	47	35	16	6	11	6	114
17,895	at Wizards	L	40	90	0.444	12	40	0.300	13	18	0.722	4	36	40	29	22	6	9	2	105
2/27	Cavaliers	W	44	83	0.530	20	40	0.500	13	18	0.722	9	38	47	35	12	2	16	4	121
19,432	vs. Mavericks	L .	48	91	0.527	14	33	0.424	9	15	0.600	5	31	36	23	12	11	5	6	119
2/28	Cavaliers	L	45	104	0.433	22	54	0.407	11	19	0.579	5	34	39	37	25	7	12	11	123
21,700	at Bulls	141	44	110	0.400	13	37	0.351	31	38	0.816	25	49	74	29	18	6	19	8	132
3/1	Cavaliers	W	33	83	0.398	18	41	0.439	26	30	0.867	12	41	53	25	20	7	16	6	110
19,299	at Pistons	— .	33	89	0.371	10	36	0.278	24	28	0.857	9	33	42	24	23	10	9	7	100
3/3	Cavaliers	L	39 42	87	0.448	17	44	0.386	3 7	8	0.375	10	29 37	39	31	11	7	11	5	98
19,432	vs. Knicks	W	39	86 90	0.488	16 20	39 42	0.410 0.476	7	10 11	0.700 0.636	10 8	34	47 42	32 28	13 10	8 11	12 9	9	107 105
3/5	Cavaliers	VV	39	93	0.433	15	38	0.476	11	12	0.030	14	39	53	24	13	6	13	9	103
19,432	vs. Celtics		39	89	0.419	10	44	0.393	13	17	0.765	10	32	42	27	16	5	15	4	104
3/6	Cavaliers	L	43	84	0.430	11	30	0.227	15	20	0.750	8	34	42	27	17	7	11	3	112
15,841	at Hawks Cavaliers	W	38	88	0.312	11	34	0.324	26	36	0.730	10	36	46	27	20	7	13	8	113
19,432	vs. Timberwolves	VV	39	94	0.432	8	30	0.324	18	22	0.722	7	38	45	25	25	5	14	5	104
3/10	Cavaliers	L	37	76	0.413	14	32	0.438	13	20	0.650	5	26	31	25	17	8	12	4	101
19,432	vs. Nets	-	42	79	0.532	18	35	0.514	18	20	0.900	8	32	40	33	17	7	15	3	120
3/11	Cavaliers	L	40	84	0.476	15	46	0.326	16	19	0.842	10	27	37	30	18	9	13	0	111
19,432	vs. Suns	_	46	84	0.548	12	32	0.375	13	19	0.684	12	30	42	23	18	8	14	6	117
3/13	Cavaliers	W	47	92	0.511	20	45	0.444	2	3	0.667	8	38	46	38	18	4	12	4	116
17,727	at Pelicans		35	80	0.438	4	22	0.182	21	26	0.808	7	36	43	22	13	7	12	6	95
3/16	Cavaliers	L	37	82	0.451	12	38	0.316	17	20	0.850	7	38	45	22	12	6	16	7	103
18,055	at Rockets		47	98	0.480	15	42	0.357	8	12	0.667	11	37	48	28	19	9	10	7	117
3/18	Cavaliers	W	38	80	0.475	12	32	0.375	20	28	0.714	9	30	39	27	18	8	14	4	108
17,274	at Pacers		42	91	0.462	9	38	0.237	10	16	0.625	14	31	45	28	24	8	11	3	103
3/20	Cavaliers	L	35	75	0.467	15	42	0.357	19	22	0.864	6	31	37	30	19	3	12	2	104
19,432	vs. Heat		38	83	0.458	13	36	0.361	18	19	0.947	7	30	37	19	20	7	8	2	107
3/22	Cavaliers	L	34	81	0.420	7	29	0.241	16	19	0.842	10	31	41	22	14	6	12	5	91
18,024	at Timberwolves		41	85	0.482	14	27	0.519	8	16	0.500	13	33	46	27	12	9	12	5	104
3/24	Cavaliers	L	30	72	0.417	9	29	0.310	15	20	0.750	4	26	30	24	16	3	17	3	84
19,645	at Heat		43	83	0.518	15	38	0.395	20	23	0.870	9	35	44	29	17	13	12	0	121
3/25	Cavaliers	W	46	86	0.535	17	41	0.415	6	10	0.600	9	38	47	41	15	4	14	3	115
19,432	vs. Hornets		34	80	0.425	9	28	0.321	15	18	0.833	6	27	33	22	13	5	12	4	92
3/27	Cavaliers	L	42	85	0.494	19	44	0.432	8	14	0.571	9	23	32	33	21	7	15	1	111
15,303	at Hornets	L	44	76	0.579	13	33	0.394	17	22	0.773	8	30	38	30	14	8	16	2	118
3/29	Cavaliers	W	45	82	0.549	16	37	0.432	11	13	0.846	5	32	37	34	17	4	14	3	117
19,432	vs. 76ers	L.	42	94	0.447	16	40	0.400	14	17	0.824	16	26	42	28	20	6	9	7	114
3/31	Cavaliers	L	38	82	0.463	8	25	0.320	17	21	0.810	6	22	28	26	12	10	15	4	101
19,621	at Nuggets		50	87	0.575	21	33	0.636	9	13	0.692	11	40	51	36	19	7	17	4	130
4/2	Cavaliers	W	46	85	0.541	16	39	0.410	21	24	0.875	9	32	41	38	14	10	15	6	129
18,206	at Jazz		41	85	0.482	16	37	0.432	15	18	0.833	7	26	33	26	22	7	20	3	113
4/3	Cavaliers	L	39	83	0.470	7	26	0.269	16	19	0.842	7	30	37	28	14	9	15	4	101
17,071	at Suns	-	44	87	0.506	18	33	0.545	16	17	0.941	8	35	43	32	17	11	16	2	122
4/6	Cavaliers	L	39	90	0.433	11	35	0.314	8	12	0.667	11	29	40	24	11	11	19	3	97
18,997	at Lakers	-	45	80	0.563	16	37	0.432	10	16	0.625	6	34	40	30	12	11	20	11	116
4/7	Cavaliers	L	42	88	0.477	11	30	0.367	23	27	0.852	7	29	36	27	16	10	11	2	118
19,370	at Clippers	147	41	84	0.488	14	35	0.400	24	24	1.000	11	37	48	26	22	5	16	2	120
4/10	Cavaliers	W	37	82	0.451	15	37	0.405	21	29	0.724	12	35	47	27	15	11	16	10	110
19,432	vs. Grizzlies	10/	33	84	0.393	14	32	0.438	18	19	0.947	10	34	44	21	21	10	16	10	98
4/12	Cavaliers	W	50	95	0.526	13	32	0.406	16	23	0.696	11	30	41	28	14	9	11	2	129
19,432	vs. Pacers		46	89	0.517	9	32	0.281	19	22	0.864	7	32	39	37	17	7	14	2	120
4/14	Cavaliers	L	44 46	93 91	0.473	16 19	33 40	0.485 0.475	6	9	0.667 0.818	12 10	31 37	43 47	30 36	8 11	4 10	14 10	1 9	110 120
19,432	vs. Hornets	82	3,425	7,148	0.505 0.479	1,108	3,016	0.475	1,278	1,671	0.818	807	2,742	3,549	2,299	1,436	605	1,112	380	9,236
	TOTALS	82	3,425		0.479	1,108		0.367			0.765	823	2,742	3,549	2,299		632		411	
	OPPONENTS	62	3,323	7,176	0.403	1,029	2,773	0.371	1,363	1,724	0.797	023	2,0/0	3,499	2,071	1,536	032	1,115	411	9,038



			14
		7	-
4		_	
1			1
1 (
L	_	4	

DATE	OPPONENT	FORWARD	FORWARD	CENTER	GUARD	GUARD	SCORE	W/L
	B @ Brooklyn	#1 Max Strus	#35 Isaac Okoro	#4 Evan Mobley	#10 Darius Garland	#45 Donovan Mitchell	114-113	W
	3 vs. Oklahoma City	#35 Isaac Okoro	#32 Dean Wade	#4 Evan Mobley	#45 Donovan Mitchell	#1 Max Strus	108-105	L
10/28/2023		#35 Isaac Okoro	#32 Dean Wade	#4 Evan Mobley	#3 Caris LeVert	#1 Max Strus	125-113	L
10/31/2023		#35 Isaac Okoro	#32 Dean Wade	#4 Evan Mobley	#45 Donovan Mitchell	#1 Max Strus	109-91	L
11/01/2023		#20 Georges Niang	#35 Isaac Okoro	#4 Evan Mobley	#1 Max Strus	#45 Donovan Mitchell	95-89	W
11/03/2023		#1 Max Strus	#4 Evan Mobley	#31 Jarrett Allen	#10 Darius Garland	#45 Donovan Mitchell	121-116	L
11/05/2023		#1 Max Strus	#4 Evan Mobley	#31 Jarrett Allen	#10 Darius Garland	#45 Donovan Mitchell	115-104	W
11/08/2023		#1 Max Strus	#4 Evan Mobley	#31 Jarrett Allen	#45 Donovan Mitchell	#10 Darius Garland	128-120	L
11/11/2023		#1 Max Strus	#4 Evan Mobley	#31 Jarrett Allen	#45 Donovan Mitchell	#10 Darius Garland	118-110	W
11/13/2023		#1 Max Strus	#4 Evan Mobley	#31 Jarrett Allen	#10 Darius Garland	#45 Donovan Mitchell	132-120	L
	B @ Portland	#32 Dean Wade	#4 Evan Mobley	#31 Jarrett Allen	#45 Donovan Mitchell	#1 Max Strus	109-95	W
11/17/2023		#32 Dean Wade	#4 Evan Mobley	#31 Jarrett Allen	#10 Darius Garland	#1 Max Strus	108-100	W
11/19/2023		#32 Dean Wade	#4 Evan Mobley	#31 Jarrett Allen	#10 Darius Garland	#1 Max Strus	121-109	W
11/21/2023		#32 Dean Wade	#4 Evan Mobley	#31 Jarrett Allen	#10 Darius Garland	#1 Max Strus	122-119	W
11/22/2023		#1 Max Strus	#4 Evan Mobley	#31 Jarrett Allen	#10 Darius Garland	#9 Craig Porter	129-96	L
	3 vs. LA Lakers	#1 Max Strus	#4 Evan Mobley	#31 Jarrett Allen	#10 Darius Garland	#45 Donovan Mitchell	121-115	L
	3 vs. Toronto	#1 Max Strus	#4 Evan Mobley	#31 Jarrett Allen	#10 Darius Garland	#45 Donovan Mitchell	105-102	W
11/28/2023		#1 Max Strus	#4 Evan Mobley	#31 Jarrett Allen	#10 Darius Garland	#45 Donovan Mitchell	128-105	W
11/30/2023		#1 Max Strus	#4 Evan Mobley	#31 Jarrett Allen	#10 Darius Garland	#45 Donovan Mitchell	103-95	L
12/02/2023		#1 Max Strus	#4 Evan Mobley	#31 Jarrett Allen	#45 Donovan Mitchell	#10 Darius Garland	110-101	W
12/06/2023		#1 Max Strus	#4 Evan Mobley	#31 Jarrett Allen	#10 Darius Garland	#45 Donovan Mitchell	121-111	W
12/08/2023		#1 Max Strus	#32 Dean Wade	#31 Jarrett Allen	#10 Darius Garland	#45 Donovan Mitchell	111-99	W
12/11/2023		#1 Max Strus	#32 Dean Wade	#31 Jarrett Allen	#10 Darius Garland	#45 Donovan Mitchell	104-94	<u> </u>
12/12/2023		#1 Max Strus	#32 Dean Wade	#31 Jarrett Allen	#10 Darius Garland	#45 Donovan Mitchell	120-113	L
	B @ Boston	#1 Max Strus	#32 Dean Wade	#31 Jarrett Allen	#10 Darius Garland	#45 Donovan Mitchell	116-107	L
12/16/2023		#35 Isaac Okoro	#32 Dean Wade	#31 Jarrett Allen	#45 Donovan Mitchell	#1 Max Strus	127-119	W
12/18/2023		#35 Isaac Okoro	#32 Dean Wade	#31 Jarrett Allen	#45 Donovan Mitchell	#1 Max Strus	135-130	W
12/20/2023		#35 Isaac Okoro	#32 Dean Wade	#31 Jarrett Allen	#9 Craig Porter Jr.	#1 Max Strus	124-116	W
12/21/2023		#35 Isaac Okoro	#32 Dean Wade	#31 Jarrett Allen	#9 Craig Porter Jr.	#1 Max Strus	123-104	L
12/23/2023		#35 Isaac Okoro	#32 Dean Wade	#31 Jarrett Allen	#9 Craig Porter Jr.	#1 Max Strus	109-95	W
	B @ Dallas	#35 Isaac Okoro	#32 Dean Wade	#31 Jarrett Allen	#9 Craig Porter Jr.	#1 Max Strus	113-110	W
12/29/2023		#35 Isaac Okoro	#32 Dean Wade	#31 Jarrett Allen	#45 Donovan Mitchell	#1 Max Strus	119-111	L
01/01/2024		#35 Isaac Okoro	#32 Dean Wade	#31 Jarrett Allen	#45 Donovan Mitchell	#1 Max Strus	124-121	L
01/03/2024		#35 Isaac Okoro	#32 Dean Wade	#31 Jarrett Allen	#45 Donovan Mitchell	#1 Max Strus	140-101	W
01/05/2024		#35 Isaac Okoro	#32 Dean Wade	#31 Jarrett Allen	#45 Donovan Mitchell	#1 Max Strus	114-90	W
01/07/2024		#35 Isaac Okoro	#32 Dean Wade	#31 Jarrett Allen	#45 Donovan Mitchell	#1 Max Strus	117-115	W
01/11/2024		#35 Isaac Okoro	#32 Dean Wade	#31 Jarrett Allen	#45 Donovan Mitchell	#1 Max Strus	111-102	W
01/15/2024		#35 Isaac Okoro	#32 Dean Wade	#31 Jarrett Allen	#45 Donovan Mitchell	#1 Max Strus	109-91	W
01/17/2024		#35 Isaac Okoro	#32 Dean Wade	#31 Jarrett Allen	#45 Donovan Mitchell	#1 Max Strus	135-95	W
01/20/2024		#35 Isaac Okoro	#32 Dean Wade	#31 Jarrett Allen	#45 Donovan Mitchell	#1 Max Strus	116-95	W
01/22/2024		#35 Isaac Okoro	#32 Dean Wade	#31 Jarrett Allen	#45 Donovan Mitchell	#1 Max Strus	126-99	W
01/24/2024		#35 Isaac Okoro	#32 Dean Wade	#31 Jarrett Allen	#45 Donovan Mitchell	#1 Max Strus	126-116	L
01/26/2024		#35 Isaac Okoro	#32 Dean Wade	#31 Jarrett Allen	#45 Donovan Mitchell	#1 Max Strus	112-100	W
01/29/2024		#35 Isaac Okoro	#4 Evan Mobley	#31 Jarrett Allen	#45 Donovan Mitchell	#1 Max Strus	118-108	W
01/31/2024		#1 Max Strus	#4 Evan Mobley	#31 Jarrett Allen	#10 Darius Garland	#45 Donovan Mitchell	128-121	W
02/01/2024		#1 Max Strus	#32 Dean Wade	#31 Jarrett Allen	#10 Darius Garland	#45 Donovan Mitchell	108-101	W
02/03/2024		#1 Max Strus	#4 Evan Mobley	#31 Jarrett Allen	#10 Darius Garland	#45 Donovan Mitchell	117-101	W
02/05/2024		#1 Max Strus	#4 Evan Mobley	#31 Jarrett Allen	#10 Darius Garland	#45 Donovan Mitchell	136-110	W
02/07/2024		#1 Max Strus	#4 Evan Mobley	#31 Jarrett Allen	#10 Darius Garland	#45 Donovan Mitchell	114-106	W
02/08/2024		#1 Max Strus	#4 Evan Mobley	#31 Jarrett Allen	#10 Darius Garland	#45 Donovan Mitchell	118-95	W
02/10/2024		#1 Max Strus	#4 Evan Mobley	#31 Jarrett Allen	#10 Darius Garland	#45 Donovan Mitchell	119-95	W
02/12/2024	· · · · · · · · · · · · · · · · · · ·	#1 Max Strus	#4 Evan Mobley	#31 Jarrett Allen	#10 Darius Garland	#45 Donovan Mitchell	123-121	L
	vs. Chicago	#1 Max Strus	#4 Evan Mobley	#31 Jarrett Allen	#10 Darius Garland	#45 Donovan Mitchell	108-105	W
	vs. Orlando	#35 Isaac Okoro	#4 Evan Mobley	#31 Jarrett Allen	#10 Darius Garland	#1 Max Strus	116-109	L
	Philadelphia	#35 Isaac Okoro	#4 Evan Mobley	#31 Jarrett Allen	#10 Darius Garland	#1 Max Strus	104-97	L
	@ Washington	#1 Max Strus	#4 Evan Mobley	#31 Jarrett Allen	#10 Darius Garland	#45 Donovan Mitchell	114-105	W
02/27/2024		#1 Max Strus	#4 Evan Mobley	#31 Jarrett Allen	#10 Darius Garland	#45 Donovan Mitchell	121-119	W
02/28/2024		#1 Max Strus	#4 Evan Mobley	#31 Jarrett Allen	#10 Darius Garland	#45 Donovan Mitchell	132-123	L
03/01/2024		#1 Max Strus	#4 Evan Mobley	#31 Jarrett Allen	#10 Darius Garland	#35 Isaac Okoro	110-100	W
	vs. New York	#35 Isaac Okoro	#4 Evan Mobley	#31 Jarrett Allen	#10 Darius Garland	#1 Max Strus	107-98	L
03/05/2024		#35 Isaac Okoro	#4 Evan Mobley	#31 Jarrett Allen	#10 Darius Garland	#5 Sam Merrill	105-104	W
	@ Atlanta	#20 Georges Niang	#32 Dean Wade	#31 Jarrett Allen	#10 Darius Garland	#35 Isaac Okoro	112-101	L
	vs. Minnesota	#20 Georges Niang	#32 Dean Wade	#31 Jarrett Allen	#10 Darius Garland	#35 Isaac Okoro	113-104	W
03/10/2024		#35 Isaac Okoro	#20 Georges Niang	#31 Jarrett Allen	#10 Darius Garland	#3 Caris LeVert	120-101	_L
03/11/2024		#35 Isaac Okoro	#20 Georges Niang	#31 Jarrett Allen	#10 Darius Garland	#3 Caris LeVert	117-111	L
03/13/2024		#35 Isaac Okoro	#20 Georges Niang	#31 Jarrett Allen	#10 Darius Garland	#45 Donovan Mitchell	116-95	W
03/16/2024		#35 Isaac Okoro	#20 Georges Niang	#31 Jarrett Allen	#10 Darius Garland	#45 Donovan Mitchell	117-103	L
	@ Indiana	#35 Isaac Okoro	#20 Georges Niang	#31 Jarrett Allen	#3 Caris LeVert	#10 Darius Garland	108-103	W
	vs. Miami	#35 Isaac Okoro	#20 Georges Niang	#31 Jarrett Allen	#10 Darius Garland	#3 Caris LeVert	107-104	L
03/22/2024		#35 Isaac Okoro	#20 Georges Niang	#31 Jarrett Allen	#10 Darius Garland	#3 Caris LeVert	104-91	L
03/24/2024		#35 Isaac Okoro	#4 Evan Mobley	#31 Jarrett Allen	#10 Darius Garland	#3 Caris LeVert	121-84	L
	vs. Charlotte	#35 Isaac Okoro	#4 Evan Mobley	#31 Jarrett Allen	#10 Darius Garland	#3 Caris LeVert	115-92	W
	@ Charlotte	#35 Isaac Okoro	#4 Evan Mobley	#31 Jarrett Allen	#10 Darius Garland	#1 Max Strus	118-111	L
03/29/2024	vs. Philadelphia	#1 Max Strus	#4 Evan Mobley	#31 Jarrett Allen	#10 Darius Garland	#45 Donovan Mitchell	117-114	W
03/31/2024	@ Denver	#1 Max Strus	#4 Evan Mobley	#31 Jarrett Allen	#10 Darius Garland	#45 Donovan Mitchell	130-101	L
04/02/2024		#1 Max Strus	#4 Evan Mobley	#31 Jarrett Allen	#10 Darius Garland	#3 Caris LeVert	129-113	W
04/03/2024	Phoenix	#1 Max Strus	#4 Evan Mobley	#31 Jarrett Allen	#10 Darius Garland	#45 Donovan Mitchell	122-101	L
04/06/2024	@ LA Lakers	#1 Max Strus	#4 Evan Mobley	#31 Jarrett Allen	#10 Darius Garland	#45 Donovan Mitchell	116-97	L
		#1 Max Strus	#4 Evan Mobley	#31 Jarrett Allen	#10 Darius Garland	#3 Caris LeVert	120-118	L
04/07/2024	@ LA Clippers							
		#1 Max Strus	#4 Evan Mobley	#31 Jarrett Allen	#10 Darius Garland	#45 Donovan Mitchell	110-98	W
04/07/2024 04/10/2024			#4 Evan Mobley #4 Evan Mobley	#31 Jarrett Allen #31 Jarrett Allen	#10 Darius Garland #10 Darius Garland	#45 Donovan Mitchell #45 Donovan Mitchell	110-98 129-120	W





							CAVAL	IERS									OPPONI	ENTS				
			BENCH		INTHE		SECOND		FAST		POINTS		BENCH		INTHE		SECOND		FAST		POINTS	
10/25	OPPONENT at Brooklyn	W/L W	PTS 17	AVG 17.0	PAINT 50	AVG 50.0	CHANCE 13	13.0	BREAK 21	AVG 21.0	OFFTO 26	26.0	PTS 65	65.0	PAINT 56	56.0		AVG 10.0	BREAK 24	AVG 24.0	OFFTO 16	16.0
10/27	Oklahoma City	L	22	19.5	48	49.0	9	11.0	17	19.0	18	22.0	17	41.0	38	47.0	8	9.0	17	20.5	15	15.5
10/28	Indiana	L	11	16.7	58	52.0	20	14.0	9	15.7	7	17.0	61	47.7	62	52.0	15	11.0	15	18.7	11	14.0
10/31	New York	L	42	23.0	40	49.0	7	12.3	19	16.5	18	17.3	42	46.3	40	49.0	20	13.3	17	18.3	28	17.5
11/1	at New York at Indiana	W L	35	25.4 26.2	36 62	46.4 49.0	6	11.0	14 24	16.0 17.3	16 26	17.0 18.5	37 46	44.4	42 52	47.6 48.3	16 20	13.8 14.8	8 17	16.2 16.3	20 15	18.0
11/5	Golden State	W	20	25.3	58	50.3	18	11.3	26	18.6	11	17.4	33	43.0	24	44.9	17	15.1	10	15.4	19	17.7
11/8	at Oklahoma City	L	37	26.8	64	52.0	17	12.0	10	17.5	19	17.6	33	41.8	60	46.8	18	15.5	10	14.8	30	19.3
11/11	at Golden State	W	31	27.2	50	51.8	15	12.3	19	17.7	32	19.2	43	41.9	34	45.3	20	16.0	15	14.8	8	18.0
11/13	at Sacramento at Portland	L W	35 29	28.0	50 60	51.6 52.4	25 9	13.6 13.2	20	16.1 16.5	8 13	18.1 17.6	32 48	40.9	52 36	46.0 45.1	11	15.5 15.3	10 11	14.3	16 16	17.8 17.6
11/17	Detroit	W	31	28.3	56	52.4	5	12.5	14	16.3	22	18.0	45	41.8	44	45.0	19	15.6	18	14.3	16	17.5
11/19	Denver	W	47	29.8	56	52.9	19	13.0	5	15.4	15	17.8	43	41.9	46	45.1	4	14.7	18	14.6	18	17.5
11/21	at Philadelphia	W	26	29.5	68	54.0	16	13.2	8	14.9	14	17.5	16	40.1	52	45.6	15	14.7	26	15.4	23	17.9
11/22	Miami	L	43	30.4	36	52.8	5	12.7	9	14.5	13	17.2	64	41.7	38	45.1	19	15.0	12	15.2	28	18.6
11/25 11/26	LA Lakers Toronto	L W	35 21	30.7	62 58	53.4 53.6	11 20	12.6 13.0	20	14.8 15.3	17 15	17.2 17.1	38 25	41.4	70 50	46.6 46.8	17 22	15.1 15.5	12 12	15.0 14.8	16 10	18.4 17.9
11/28	Atlanta	W	30	30.1	64	54.2	14	13.1	19	15.5	12	16.8	33	40.1	32	46.0	20	15.8	12	14.7	14	17.7
11/30	Portland	L	16	29.4	50	54.0	24	13.6	19	15.7	31	17.5	31	39.6	44	45.9	16	15.8	17	14.8	23	18.0
12/2	at Detroit	W	21	29.0	58	54.2	5	13.2	11	15.5	21	17.7	30	39.1	46	45.9	8	15.4	9	14.5	14	17.8
12/6 12/8	Orlando at Miami	W	19 44	28.5	58 42	54.4 53.8	19 14	13.5 13.5	5 23	15.0 15.3	13 22	17.5 17.7	38 45	39.0 39.3	68 42	47.0 46.7	11	15.2 15.0	10 11	14.3	20 12	17.9 17.6
12/11	at Orlando	L	17	28.7	36	53.0	17	13.7	9	15.0	11	17.4	38	39.3	56	47.1	17	15.0	8	13.9	26	18.0
12/12	at Boston	Ĺ	19	28.3	34	52.3	15	13.7	9	14.8	15	17.3	21	38.5	34	46.6	13	15.0	9	13.7	19	18.0
12/14	at Boston	L	39	28.7	50	52.2	14	13.7	11	14.6	20	17.4	20	37.8	50	46.7	16	15.0	18	13.8	21	18.2
12/16	Atlanta	W	35	28.9	60	52.5	33	14.5	4	14.2	19	17.5	24	37.2	42	46.5	9	14.8	7	13.6	16	18.1
12/18 12/20	Houston Utah	W	48 75	29.6	50 38	52.4 51.9	26 23	14.9 15.2	12 15	14.1	19 26	17.5 17.8	46 32	37.6 37.4	60 46	47.0 47.0	20 9	15.0 14.8	13 8	13.6 13.4	15 17	18.0
12/21	New Orleans	L	34	31.3	44	51.6	12	15.1	15	14.2	7	17.4	40	37.4	52	47.2	9	14.6	24	13.7	19	18.0
12/23	at Chicago	W	22	31.0	44	51.3	30	15.6	6	13.9	12	17.3	14	36.7	42	47.0	4	14.2	16	13.8	19	18.0
12/27	at Dallas	W	47	31.5	46	51.2	15	15.5	14	13.9	12	17.1	28	36.4	52	47.2	12	14.1	26	14.2	15	17.9
12/29	Milwaukee at Toronto	L	27 55	31.4	64 56	51.6 51.7	10 8	15.4 15.2	21 19	14.2	18 10	17.1 16.9	17 21	35.8 35.3	52 52	47.3 47.5	15 14	14.2	12 17	14.1	16 12	17.8 17.7
1/3	Washington	W	66	33.1	68	52.2	35	15.2	25	14.6	16	16.9	49	35.7	52	47.6	17	14.2	14	14.2	15	17.6
1/5	Washington	W	53	33.7	48	52.1	17	15.8	13	14.6	18	16.9	46	36.0	50	47.7	5	14.0	15	14.2	29	17.9
1/7	San Antonio	W	60	34.4	50	52.0	18	15.8	20	14.7	18	16.9	38	36.1	44	47.6	7	13.8	21	14.4	22	18.0
1/11	Brooklyn	W	38	34.5	34	51.5	18	15.9	10	14.6	16	16.9	58	36.7	46	47.5	8	13.6	9	14.3	14	17.9
1/15	Chicago Milwaukee	W	62	34.8	36 74	51.1 51.7	26 11	16.2 16.0	15 33	14.6 15.1	18 17	16.9 16.9	23 57	36.3 36.8	36 42	47.2 47.1	16	13.7 13.4	13 8	14.2	12 7	17.8 17.5
1/20	at Atlanta	W	42	35.6	44	51.5	6	15.8	10	15.0	12	16.8	30	36.7	44	47.0	4	13.4	11	14.0	21	17.6
1/22	at Orlando	W	60	36.2	40	51.2	9	15.6	16	15.0	22	17.0	41	36.8	34	46.7	12	13.1	7	13.8	18	17.6
1/24	at Milwaukee	L	42	36.4	56	51.3	14	15.6	14	15.0	10	16.8	22	36.4	54	46.9	14	13.1	20	14.0	16	17.5
1/26	at Milwaukee	W	33 29	36.3	44 52	51.2 51.2	15 19	15.6 15.6	20 17	15.1 15.1	16 13	16.8 16.7	28 44	36.2 36.4	34 46	46.6 46.5	13 12	13.1	10 15	13.9	20 18	17.6 17.6
1/31	LA Clippers Detroit	W	40	36.2	66	51.5	15	15.6	21	15.1	29	17.0	58	36.9	44	46.5	4	12.9	15	13.9	10	17.4
2/1	at Memphis	W	43	36.3	46	51.4	12	15.5	22	15.4	19	17.0	23	36.6	46	46.5	9	12.8	14	13.9	13	17.3
2/3	at San Antonio	W	22	36.0	58	51.5	20	15.6	23	15.6	19	17.0	43	36.7	46	46.5	9	12.7	16	14.0	9	17.2
2/5 2/7	Sacramento	W	44	36.2	48	51.5	6 17	15.4	28 11	15.8	17 14	17.0 17.0	37 40	36.7	40	46.3	8 15	12.6	12 13	13.9	8 19	17.0 17.0
2/8	at Washington at Brooklyn	W	25 43	36.0 36.1	54 50	51.5 51.5	9	15.5 15.3	26	15.7 15.9	19	17.0	32	36.8 36.7	42 44	46.2	20	12.7 12.8	14	13.9 13.9	20	17.1
2/10	at Toronto	W	44	36.3	60	51.6	19	15.4	17	15.9	16	17.0	35	36.7	46	46.2	10	12.8	15	13.9	13	17.0
2/12	Philadelphia	L	19	35.9	58	51.8	16	15.4	13	15.9	19	17.0	30	36.5	58	46.4	16	12.8	12	13.9	16	17.0
2/14	Chicago	W	32	35.9	52	51.8	7	15.3	17	15.9	22	17.1	18	36.2	28	46.1	8	12.8	7	13.8	9	16.8
2/22	Orlando at Philadelphia	L	24	35.6 35.4	56 50	51.9 51.8	10 5	15.2 15.0	17 17	15.9 15.9	15 11	17.1 17.0	63 34	36.7 36.6	46 50	46.1	12 12	12.7 12.7	8 10	13.7 13.6	28 14	17.0 17.0
2/25	at Washington	W	35	35.4	60	52.0	8	14.9	19	16.0	13	16.9	48	36.8	48	46.2	6	12.6	26	13.8	11	16.9
2/27	Dallas	W	30	35.3	42	51.8	12	14.8	21	16.1	10	16.8	17	36.5	50	46.2	9	12.5	15	13.8	24	17.0
2/28	at Chicago	L	34	35.2	46	51.7	11	14.7	7	15.9	22	16.9	21	36.2	52	46.3		12.9	8	13.7	13	16.9
3/1	at Detroit New York	W L	24 25	35.1 34.9	28 38	51.3 51.1	15 7	14.7	11 7	15.8 15.7	10	16.8 16.7	16 44	35.9 36.0	40 42	46.2 46.2	15 8	12.9 12.8	16 11	13.8	16 14	16.9
3/5	Boston	W	42	35.0	32	50.8	14	14.6	7	15.6	17	16.7	18	35.7	48	46.2	12	12.8	12	13.7	19	16.9
3/6	at Atlanta	L	29	34.9	52	50.8	15	14.6	15	15.5	12	16.6	33	35.7	58	46.4	6	12.7	12	13.7	25	17.0
3/8	Minnesota	W	21	34.7	48	50.7	12	14.6	6	15.4	11	16.5	46	35.8	44	46.3	14	12.7	10	13.6	13	17.0
3/10	Brooklyn Phoenix	L	35 28	34.7	40 44	50.6	7	14.5	15 14	15.4 15.4	18 20	16.5 16.6	22 6	35.6 35.2	38 34	46.2		12.7	9 20	13.5	13	16.9 16.9
3/13	at New Orleans	W	35	34.6	52	50.5	3	14.4	26	15.4	13	16.5	26	35.0	56	46.2	13	12.7 12.7	29	13.6 13.9	16 11	16.8
3/16	at Houston	L	44	34.7	46	50.4	8	14.1	18	15.6	11	16.4	28	34.9	56	46.3	16	12.7	21	14.0	16	16.8
3/18	at Indiana	W	27	34.6	44	50.3	14	14.1	4	15.4	15	16.4	40	35.0	54	46.4	13	12.7	18	14.0	11	16.7
3/20	Miami	L	18	34.4	36	50.1	13	14.1	4	15.2	14	16.4	23	34.8	38	46.3	12	12.7	6	13.9	18	16.7
3/22	at Minnesota at Miami	L	26 46	34.3	48 34	50.1 49.9	7	14.0	9	15.1 15.0	13 11	16.3 16.3	25 59	34.7 35.0	50 50	46.4 46.4	18	12.8 12.7	9 24	13.9 14.0	15 35	16.7 17.0
3/25	Charlotte	W	45	34.4	50	49.9	11	13.8	14	14.9	15	16.2	30	35.0	36	46.3	9	12.7	7	13.9	7	16.8
3/27	at Charlotte	L	37	34.6	42	49.8	11	13.8	7	14.8	15	16.2	31	34.9	58	46.4	14	12.7	16	13.9	27	17.0
3/29	Philadelphia	W	43	34.7	54	49.8	10	13.7	14	14.8	15	16.2	36	34.9	48	46.5	24	12.8	19	14.0	17	17.0
3/31	at Denver	L W	32	34.7	46	49.8	8	13.6	21	14.9	22	16.3	36	34.9	42	46.4	16	12.9	8	13.9	23	17.0
4/2	at Utah at Phoenix	W L	38 13	34.7	54 60	49.8 49.9	18 6	13.7	13 13	14.9	26 19	16.4 16.4	39 24	35.0 34.8	48 44	46.4 46.4	15 14	12.9 12.9	14 9	13.9 13.9	20 25	17.1
4/6	at LA Lakers	L	36	34.5	52	50.0	11	13.6	14	14.8	18	16.5	28	34.8	54	46.5	8	12.8	32	14.1	26	17.3
4/7	at LA Clippers	L	15	34.2	56	50.1	13	13.5	15	14.8	23	16.5	31	34.7	46	46.5	14	12.9	20	14.2	18	17.3
4/10	Memphis	W	29	34.2	38	49.9	4	13.4	11	14.8	24	16.6	6	34.4	32	46.3	7	12.8	21	14.3	18	17.3
4/12 4/14	Indiana Charlotte	W L	32 55	34.1	64 48	50.1	22 19	13.5 13.6	14 14	14.8	19 11	16.7 16.6	40 54	34.4	56 48	46.4 46.4	14 15	12.8 12.8	19 17	14.3	18 19	17.3
+/ 14	2023-24 TOTALS	48-34	2,819	34.4	48	50.0 50.0	1,115	13.6		14.8	1,361	16.6	2,842	34.7	3,808	46.4	1,052	12.8		14.3	1,422	17.3
		-10-04	2,019	UT.4	7,104	00.0	.,	.0.0	1,512	.7.0	1,001	.0.0	2,042	UT.1	0,000	70.4	1,002	12.0	1,170	17.0	.,722	



			_
	~	4	9,
~	- 4		No.
	A		•
ν,			
/ /			
		_	47
•	_	4	

ALL							(A				24, 5	43 AM E	DT)								2023	3 : REGU	LAR SE	EASON
		OVERALL	1			1ST		CA	VALIER 2ND		2ND	BIGGEST				1ST		OPP	ONEN 2ND		2ND	BIGGEST		POINT
DATE	OPPONENT	REC	W/L	1ST	2ND	HALF	3RD	4TH	HALF	OT	OT	LEAD	TOTAL	1ST	2ND	HALF	3RD	4TH	HALF		ОТ	LEAD	TOTAL	DIFF.
10/25 10/27	at Brooklyn Oklahoma Citv	1-0 1-1	W	37 26	26 16	63 42	27 33	24 30	51 63			13 10	114 105	32 31	31 21	63 52	24 27	26 29	50 56			6 15	113	1 -3
10/28	Indiana	1-2	Ĺ	37	12	49	38	26	64			15	113	31	29	60	31	34	65			15	125	-12
10/31	New York	1-3	L	24	28	52	16	23	39			2	91	28	30	58	28	23	51			23	109	-18
11/1	at New York	2-3	W	24	25	49	22	24	46			9	95	22	28	50	13	26	39		-	5	89	6
11/3 11/5	at Indiana Golden State	2-4 3-4	L W	26 29	27 28	53 57	34 29	29 29	63 58			4 14	116 115	36 30	34 15	70 45	18 32	33 27	51 59		-	18 4	121 104	-5 11
11/8	at Oklahoma City	3- 4 3-5	I VV	29	28	57	30	33	63			6	120	36	34	70	29	29	58			17	128	-8
11/11	at Golden State	4-5	W	30	38	68	16	34	50			17	118	31	21	52	31	27	58			3	110	8
11/13	at Sacramento	4-6	L	25	35	60	29	31	60			3	120	33	35	68	42	22	64			21	132	-12
11/15	at Portland	5-6	W	30 35	25 24	55 59	28	26 28	54 49			18	109	25 26	22 19	47	28 28	20 27	48		-	3	95	14
11/17 11/19	Detroit Denver	6-6 7-6	W	29	37	66	21 26	29	55			16 26	108 121	27	31	<u>45</u> 	17	34	<u>55</u> 			2	100	8 12
11/21	at Philadelphia	8-6	W	27	38	65	23	22	45	12		18	122	24	29	53	26	31	57	9		5	119	3
11/22	Miami	8-7	L	26	29	55	24	17	41			0	96	37	32	69	32	28	60			33	129	-33
11/25	LA Lakers	8-8	L	40	31	71	23	21	44			8	115	35	35 24		23	28	51			8	121	-6
11/26 11/28	Toronto Atlanta	9-8 10-8	W	25 29	17 35	42 64	32 38	31 26	63 64			12 25	105 128	28 33	24 28	52 61	20 29	30 15	50 44			12 12	102 105	3 23
11/30	Portland	10-9	L	25	21	46	29	20	49			16	95	22	18	40	34	29	63			12	103	-8
12/2	at Detroit	11-9	W	25	29	54	31	25	56			12	110	30	18	48	34	19	53			8	101	9
12/6	Orlando	12-9	W	37	28	65	34	22	56			23	121	20	32	52	34	25	59		-	0	111	10
12/8 12/11	at Miami at Orlando	13-9 13-10	W	17 29	36 25	53 54	35 15	23 25	58 40			18 7	111 94	25 22	27 29	52 51	23 30	24 23	47 53		-	16 18	99 104	12 -10
12/12	at Boston	13-10	ΙĹ	31	29	60	32	21	53			15	113	21	38	59	35	26	61		_	10	120	-7
12/14	at Boston	13-12	L	24	30	54	33	20	53		-	0	107	33	32	65	25	26	51	-	-	14	116	-9
12/16	Atlanta	14-12	W	41	29	70	22	35	57			23	127	28	24	52	29	38	67			1	119	8
12/18	Houston Utah	15-12 16-12	W	33 36	24 26	57 62	42 30	23 32	65 62	13		12	135	34 27	25 29	59 56	39 37	24 23	63 60	8	-	9 4	130	5 8
12/20 12/21	New Orleans	16-12 16-13	L	28	24	52	24	28	52			14 3	124 104	36	30	66	28	29	60 57			24	116 123	-19
12/23	at Chicago	17-13	W	32	25	57	25	27	52			17	109	30	26	56	16	23	39			3	95	14
12/27	at Dallas	18-13	W	27	27	54	28	31	59			6	113	39	30	69	21	20	41			20	110	3
12/29	Milwaukee	18-14	L	37	22	59	21	31	52			15	111	31	21	52	40	27	67			15	119	-8
1/1 1/3	at Toronto Washington	18-15 19-15	W	32 34	27 33	59 67	32 34	30 39	62 73			3 44	121 140	41 31	26 24	67 55	31 20	26 26	57 46		-	19 5	124 101	-3 39
1/5	Washington	20-15	W	36	16	52	32	30	62			29	114	26	14	40	19	31	50			0	90	24
1/7	San Antonio	21-15	W	28	34	62	26	29	55			16	117	32	24	56	28	31	59			14	115	2
1/11	Brooklyn	22-15	W	26	28	54	24	33	57			26	111	16	18	34	26	42	68			0	102	9
1/15 1/17	Chicago Milwaukee	23-15 24-15	W	40 32	20 34	60 66	20 42	29 27	49 69			21 47	109 135	21 22	25 19	46 41	31 26	14 28	45 54			1	91 95	18 40
1/20	at Atlanta	25-15	W	25	34	59	34	23	57			27	116	20	25	45	25	25	50			0	95	21
1/22	at Orlando	26-15	W	38	34	72	35	19	54	-		36	126	19	28	47	27	25	52		-	0	99	27
1/24	at Milwaukee	26-16	L	28	23	51	28	37	65			0	116	32	29	61	32	33	65		-	21	126	-10
1/26 1/29	at Milwaukee LA Clippers	27-16 28-16	W	30 28	24 28	54 56	26 32	32 30	58 62			17 12	112 118	28 25	29 27	57 52	20 29	23 27	43 56			6 7	100	12 10
1/31	Detroit	29-16	W	30	34	64	32	32	64			9	128	23	34	57	34	30	64			5	121	7
2/1	at Memphis	30-16	W	27	24	51	30	27	57			7	108	27	31	58	22	21	43			12	101	7
2/3	at San Antonio	31-16	W	30	37	67	25	25	50			26	117	25	20	45	26	30	56			1	101	16
<u>2/5</u> 2/7	Sacramento at Washington	32-16 33-16	W	39 27	35 30	74 57	32 23	30 34	62 57			29 11	136 114	34 27	25 30	59 57	33 22	18 27	51 49		-	<u>2</u> 7	110	<u>26</u> 8
2/8	at Brooklyn	34-16	W	32	27	59	31	28	59			31	118	21	30	51	18	26	44			0	95	23
2/10	at Toronto	35-16	W	30	37	67	28	24	52			25	119	24	23	47	26	22	48			3	95	24
2/12	Philadelphia	35-17	L	33	29	62	30	29	59	-		4	121	34	32	66	25	32	57	-		10	123	-2
2/14 2/22	Chicago Orlando	36-17 36-18	W L	25 24	18 26	43 50	28 32	37 27	65 59			3 4	108 109	32 29	17 25	49 54	27 32	29 30	56 62		-	17 14	105 116	3 -7
2/23	at Philadelphia	36-19	Ĺ	25	25	50	20	27	47			5	97	25	28	53	21	30	51		_	11	104	-7 -7
2/25	at Washington	37-19	W	27	28	55	32	27	59			12	114	31	23	54	26	25	51			10	105	9
2/27	Dallas	38-19	W	23	37	60	23	38	61			15	121	24	32	56	26	37	63			10	119	2
2/28 3/1	at Chicago at Detroit	38-20 39-20	L W	32 32	21 31	53 63	28 28	22 19	50 47	12	8	12 26	123 110	23 24	29 24	52 48	26 22	25 30	51 52	12	17	9	132 100	-9 10
3/3	New York	39-20 39-21	L	32 19	34	53	26 25	20	47			5	98	28	23	51	36	20	56		_	15	100	-9
3/5	Boston	40-21	W	25	20	45	26	34	60			4	105	33	22	55	32	17	49			22	104	1
3/6	at Atlanta	40-22	L	28	21	49	40	12	52			4	101	31	33	64	23	25	48			21	112	-11
3/8	Minnesota	41-22	W	25	29	54 51	25 29	18	43 50	16		9	113	23	27	50	30	17	47	7	-	9	104	9
3/10	Brooklyn Phoenix	41-23 41-24	L	28 41	23	70	29	21	41			3 19	101 111	29 32	23 31	52 63	34	24	68 54			<u>26</u> 9	120 117	-19 -6
3/13	at New Orleans	42-24	w	30	23	53	34	29	63			27	116	22	23	45	23	27	50			3	95	21
3/16	at Houston	42-25	L	29	25	54	19	30	49			1	103	34	36	70	28	19	47			27	117	-14
3/18	at Indiana	43-25	W	25	29	54	36	18	54			10	108	34	20	54	29	20	49			15	103	5
3/20 3/22	Miami at Minnesota	43-26 43-27	L	30 20	27 29	57 49	18 17	29 25	47 42			4 7	104 91	31 25	30 21	61 46	22 26	24 32	46 58			11 14	107 104	-3 -13
3/24	at Miami	43-27	L	22	29 17	39	18	27	42			3	84	32	28	60	30	31	61		_	45	121	-13
3/25	Charlotte	44-28	W	20	31	51	27	37	64			25	115	20	17	37	29	26	55			3	92	23
3/27	at Charlotte	44-29	L	43	27	70	26	15	41			14	111	33	36	69	31	18	49			7	118	-7
3/29	Philadelphia	45-29	W	28	29	57	28	32	60			8	117	25	30	55	32	27	59			4	114	3
3/31 4/2	at Denver at Utah	45-30 46-30	L W	26 40	30 27	56 67	21 30	24 32	45 62			6 24	101 129	30 25	35 22	65 47	36 34	29 32	65 66			29 0	130 113	-29 16
4/2	at Otan at Phoenix	46-30	L	20	27	47	30	24	54			<u>24</u> 	101	34	38	72	26	24	50			28	122	-21
4/6	at LA Lakers	46-32	Ĺ	33	23	56	22	19	41			4	97	36	29	65	25	26	51			19	116	-19
4/7	at LA Clippers	46-33	L	40	40	80	18	20	38			26	118	33	26	59	27	34	61			3	120	-2
4/10	Memphis	47-33	W	32	16	48	30	32	62			20	110	29	22	51	16	31 26	47			9	98	12
4/12 4/14	Indiana Charlotte	48-33 48-34	W	35 33	35 25	70 58	27 38	32 14	59 52			14 13	129 110	26 24	33 33	59 57	35 31	32	61 63		-	3 10	120 120	9 -10
						-	-									U 1	U 1		-					10
7/17	2023-24 TOTALS	48-34		2,435	2,264	4,699	2,282	2,194	4,476	53	8	-	9,236	2,328	2,206	4,534	2,282	2,169	4,451	36	17		9,038	198

