

Los Angeles Lakers End-of-Season Notes

Most wins in NBA postseason history: 465-317 (.595) 7th place • Western Conference Regular Season: 47-35 • NBA Playoffs: 1-4 NBA In-Season Tournament Champions

DATE 10/24	OPPONENT TIME/RESULT T at Denver L, 107-119	0-1				LAST GA	ME 'S S	TARTER	S			
10/24 10/26 10/29	Phoenix W, 100-95 at Sacramento L, 127-132 (OT)	1-1	Rui		GP/GS	PPG	RPG	APG	FG%	3FG%	FT%	MPG
10/30	Orlando W, 106-103 LA Clippers W, 130-125 (OT)	1-2 2-2 3-2	Hachin		5/5	7.8	3.8	0.8	.395	.357	.500	30.5
/4	at Orlando L, 101-120	3-3	#28		_ <u> </u>	15 points, 5 r				1		00.0
11/6 11/8	at Miami L, 107-108 at Houston L, 94-128	3-4 3-5	#20 F • 6-8 •		• Re-signed	with the Laker	s on July 6, 2	2023				
11/10 11/12	at Phoenix* W, 122-119 4 Portland W, 116-110	5 (1-0) 5-5				cquired by Lo 3 record as a s				e from Washii	ngton	
11/14 11/15		5 (2-0) 6-6	Gonza	iya				e regular sea	5011			
1/17 1/19		6 (3-0) 8-6	LeBro	on	GP/GS	PPG	RPG	APG	FG%	3FG%	FT%	MPG
1/21	Utah* W, 131-99 9-	6 (4-0)	Jame		5/5	27.8	6.8	8.8	.566	.385	.739	40.8
I/22 I/25	Dallas L, 101-104 at Cleveland W, 121-115	9-7 10-7	#23		LAST GAME	: 30 points, 9	rebounds, 11	assists and 4	1 4 steals in 4	4 minutes at	I Denver	1
1/27 1/29	at Philadelphia L, 94-138 at Detroit W, 133-107	10-8 11-8	F•6-9•	250	• Has tallied	122 postseaso	n games wit	h at least 30) points			100)
1/30 2/2	at Oklahoma City L, 110-133 Houston W, 107-97	11-9 12-9	St. Vincent			all-time in pos e first player ir						483)
2/5 2/7	Phoenix* W, 106-103 13-	9 (5-0) 9 (6-0)				· ·		, , ,		· .		
'9	Indiana* W, 123-109 14-	9 (7-0)	Antho		GP/GS	PPG	RPG	APG	FG%	3FG%	FT%	MPG
2 3	at Dallas L, 125-127 at San Antonio W, 122-119	14-10 15-10	Davi	S	5/5	27.8	15.6	4.0	.634	.000	.808	41.6
	at San Antonio L, 115-129 New York L, 109-114	15-11 15-12	#3		LAST GAME	17 points, 15	rebounds, 4	assists and 2	2 blocks in 4	0 minutes at	Denver	1
820	at Chicago L, 108-124	15-13	C•6-10•	253		d in the NBA ir e 30th player						r game (2.3
/21 /23	at Minnesota L, 111-118 at Oklahoma City W, 129-120	15-14 16-14	Kentuc	ky		27.8 points, 15.						eason
'25 '28	Boston L, 115-126 Charlotte W, 133-112	16-15 17-15				1 1		r	1	1	1	1
30 31	at Minnesota L, 106-108 at New Orleans L, 109-129	17-16 17-17	Austi	in	GP/GS	PPG	RPG	APG	FG%	3FG%	FT%	MPG
	Miami L, 96-110	17-18	Reave	es	5/5	16.8	3.8	3.6	.476	.269	.895	34.8
	Memphis L, 113-127 LA Clippers W, 106-103	17-19 18-19	#15			19 points, 3 r			als and 2 blo	ocks in 34 mi	nutes at Dei	nver
	Toronto W, 132-131 Phoenix L, 109-127	19-19 19-20	G•6-5•	206		with Los Ange red in 206 car			aamoo (07 (starta) all wit	h tha Lakar	0
	at Utah L, 125-132 Oklahoma City W, 112-105	19-21	Oklaho	ma		II 82 games th						
)	Dallas W, 127-110	20-21 21-21				-						
	Brooklyn L, 112-130 Portland W, 134-110	21-22 22-22 22-23	D'Ang	elo	GP/GS	PPG	RPG	APG	FG%	3FG%	FT%	MPG
	at LA Clippers L, 116-127 Chicago W, 141-132	22-23 23-23	Russe	ell	5/5	14.2	2.8	4.2	.384	.318	.500	36.9
	at Golden State W, 145-144 (2OT) at Houston L, 119-135	24-23 24-24	#1		LAST GAME	14 points, 1 r	ebounds an	d 6 assists in	39 minutes	at Denver		- 1
9	at Atlanta L, 122-138	24-25	G•6-4•	200		with Los Ange 10,000 caree			rooklyn			
1 3 5 8 9 13 14 22 23	at Boston W, 114-105 at New York W, 113-105	25-25 26-25	Ohio St	ate		rs franchise ree				ason (made 2	26 3FG this	season)
	at Charlotte W, 124-118 Denver L, 106-114	27-25 27-26			<u> </u>			()				
	New Orleans W, 139-122 Detroit W, 125-111	28-26 29-26	D!	Hachimum		JNCIATIO				ino (chub		
ł	at Utah W, 138-122	30-26 30-27	KUI		a (ROO-ee I urean Prin						-ree-110),	,
∠ 3	at Golden State L, 110-128 San Antonio W, 123-118	31-27		Id			o-in), oci			1 10111)		
/25 /28 /29	at Phoenix L, 113-123 at LA Clippers W, 116-112	31-28 32-28										
/29 /2	Washington W, 134-131 (OT) Denver L, 114-124	33-28 33-29				2023	-24 REC	ORDS				
/4 /6	Oklahoma City W, 116-104 Sacramento L, 120-130	34-29 34-30										
3	Milwaukee W, 123-122	35-30		RECOR	D HOM	AE (STREAK) ROA	D (STREAI	() 0	VERTIME	S	TREAK
0 3	Minnesota W, 120-109 at Sacramento L, 107-120	36-30 36-31	PLAYOFFS	1-4		1-1		0-3		0-0		L1
3	Golden State L, 121-128 Atlanta W, 136-105	36-32 37-32 38-32	OVERALL	47-35		28-14 (L2)	19	9-21 (W5)		4-1		W2
8	Philadelphia Ŵ, 101-94	38-32	PACIFIC	7-10		4-5 (L4)	_	3-5 (L1)		2-1	+	L4
4	Indiana W, 150-145 at Milwaukee W, 128-124 (20T)	39-32 40-32					_					
27 29	at Memphis W, 136-124 at Indiana L, 90-109	41-32	WESTERN	27-25		17-10 (L3)	10	D-15 (W2)		2-1		W2
/27 /29 /31 /2 /3 /6 /7	at Brooklyn W, 116-104 at Toronto W, 128-111	41-33 42-33 43-33	EASTERN	20-10		11-4 (W8)	9	9-6 (W3)		-		W4
3	at Washington W, 125-120 Cleveland W, 116-97	44-33 45-33										
7	Minnesota L, 117-127	45-34		000 04.TE								
9 12	Golden State L, 120-134 at Memphis W, 123-120	45-35 46-35		023-24 TE/	AM LEADE					AT C		
4	at New Orleans W, 124-108	47-35	CATEGORY		Dest					TAKERS,		
6	at New Orleans** W, 110-106		Scoring Rebounds			– 1,876 (24.7) s – 961 (12.6)						
/20	at Denver L, 103-114	0-1	Assists			es – 589 (8.3)			7			
1/22 1/25	at Denver L, 99-101 vs. Denver L, 105-112	0-2 0-3	Steals		D	avis – 91 (1.2)						
1/27	vs. Denver W, 119-108	1-3	Blocks		Dav	/is – 178 (2.3)						
/29 In-Sea	at Denver L, 106-108 ason Tournament	1-4	FG FG%			Davis - 713 Davis556				 K ?/ E		
	In Tournament		1.0%									
**Play-l	in Tournament		3FG			Russell – 226						
-			3FG%			nimura – .422	2			\mathcal{D}		
-					Hack				Ó			

FT%

Presented by Google Pixel



IN-GAME STATS UPDATES ARE AVAILABLE TO CREDENTIALED MEDIA ON X AT @LAKERS_MR

Reaves - .853

	2023-24 LOS ANGELES LAKERS ROSTER									
NO.	NAME	POS	нт	wт	DOB	PRIOR TO NBA / COUNTRY	YRS			
14	Colin Castleton (2W)*	С	6-11	231	5/25/00	Florida / USA	R			
10	Max Christie	G	6-5	190	2/10/03	Michigan State / USA	1			
3	Anthony Davis	F	6-10	253	3/11/93	Kentucky / USA	11			
26	Spencer Dinwiddie	G	6-5	215	4/6/93	Colorado / USA	9			
20	Harry Giles III (2W)*	F/C	6-10	240	4/22/98	Duke / USA	3			
28	Rui Hachimura	F	6-8	230	2/8/98	Gonzaga / Japan	4			
11	Jaxson Hayes	С	7-0	217	5/23/00	Texas / USA	4			
0	Jalen Hood-Schifino	G	6-6	215	6/19/03	Indiana / USA	R			
23	LeBron James	F	6-9	250	12/30/84	St. Vincent-St. Mary (OH) / USA	20			
21	Maxwell Lewis	F	6-7	205	7/27/02	Pepperdine / USA	R			
4	Skylar Mays (2W)*	G	6-4	205	9/5/97	LSU / USA	3			
12	Taurean Prince	F	6-6	216	3/22/94	Baylor / USA	7			
15	Austin Reaves	G	6-5	206	5/29/98	Oklahoma / USA	2			
5	Cam Reddish	F	6-8	218	9/1/99	Duke / USA	4			
1	D'Angelo Russell	G	6-4	200	2/23/96	Ohio State / USA	8			
2	Jarred Vanderbilt	F	6-9	214	4/3/99	Kentucky / USA	5			
7	Gabe Vincent	G	6-3	195	6/14/96	UC Santa Barbara / USA	4			
35	Christian Wood	F/C	6-10	223	9/27/95	UNLV / USA	7			

* Not Eligible For Playoff Roster

HEAD COACH: ASSISTANT COACHES:

ATHLETIC TRAINER:

Darvin Ham (Texas Tech)

 Chris Jent (Ohio State), Phil Handy (Hawaii), Jordan Ott (Penn State), JD DuBois (Utah), Schuyler Rimmer (Florida), Zach Peterson (Michigan State), DeMarre Carroll (Missouri) Roger Sancho (Texas)

	NUMERICA	LROST	ER		HOW THE LAKERS WERE BUILT		
0 1 2 3	Hood-Schifino Russell Vanderbilt Davis	12 14 15 20	Prince Castleton Reaves Giles III	2018-19: 2021-22: 2023-24:	LeBron James (re-signed 8/18/22) Austin Reaves (re-signed 7/6/23) Colin Castleton, Spencer Dinwiddie, Harry Giles III, Jaxson Hayes, Skylar Mays, Taurean Prince, Cam Reddish, Gabe Vincent, Christian Wood		
4 5 7 10 11	Mays Reddish Vincent Christie Hayes	21 23 26 28 35	Lewis James Dinwiddie Hachimura Wood	VIA TRAD 2019-20: 2022-23: 2023-24:	E (Acauired From) Anthony Davis (New Orleans; re-signed 8/6/23) Rui Hachimura (Washington; re-signed 7/6/23), D'Angelo Russell (Minnesota; re-signed 7/7/23), Jarred Vanderbilt (Utah, re-signed 9/18/23) Maxwell Lewis (Denver)		
				VIA DRAF 2022-23: 2023-24:	T (Pick) Max Christie (35th) Jalen Hood-Schifino (17th)		

OPPONENT BREAKDOWN

ALL-TIME RECORD vs. DENVER NUGGETS

	HOME	ROAD	NEUTRAL	OVERALL
Regular Season	65-31	48-48	-	113-79
Playoffs	16-6	10-10	-	26-16



	ALL-TIME REGULAR SEASON SERIES FACTS							
Current Streak	Lost 4	Last Home Loss	March 2, 2024 (114-124)	Most Points Allowed	148 vs. Denver (OT), 3/29/81 146 vs. Denver, 11/6/84			
Current Home Streak	Lost 2	Last Road Loss	Oct 24, 2023 (107-119)	Fewest Points Scored	74 vs. Denver, 2/3/95			
Current Road Streak	Lost 3	Largest Winning Margin	39 vs. Denver, 2/19/98 (131-92)	Fewest Points Allowed	68 @ Denver, 11/21/01			
Last Home Win	December 16, 2022 (126-108)	Largest Losing Margin	37 at Denver, 1/15/22 (96-133)	High Individual Game (LAL)	51, K. Bryant @ Denver, 2/12/03			
Last Road Win	April 10, 2022 (146-141, OT)	Most Points Scored	153 vs. Denver, 4/9/82	High Individual Game (PHX)	51, A. Iverson @ Denver, 12/5/07			

SEASON & SERIES NOTES: CONNECTIONS

All-Time Playoffs Notes: The Lakers and Nuggets have met in the postseason nine times (1979, 1985, 1987, 2008, 2009, 2012, 2020, 2023, 2024) with the Lakers advancing on seven occasions ... In 42 playoff games, the Lakers have won 26 games compared to 16 games by the Nuggets

All-Time Regular Season Series Notes: The two teams have met 192 times in the regular season, with the Lakers leading the all-time series 113-79 ... At Crypto.com Arena, the Lakers are 29-16 against the Nuggets all-time in the regular season ... Kobe Bryant established the series record for points in a game (51) in February 2003, since tied by Allen Iverson

Connections: Lakers F **Jarred Vanderbilt** played for the Denver Nuggets from 2018-20 ... Nuggets G **Kentavious Caldwell-Pope** played for the Lakers from 2017-2021, helping the team to a championship in the 2019-20 season ... Nuggets C **DeAndre Jordan** played for the Lakers in 2021-2022 ... Nuggets C **Jay Huff** played for the Lakers in 2021-22 ... Lakers Assistant Coach **DeMarre Carroll** played for the Denver Nuggets in the 2011-12 season ... Denver Head Coach **Michael Malone** was an assistant coach to Lakers F **LeBron James** from 2005-2010 on the Cleveland Cavaliers ... Lakers F **Taurean Prince** and Nuggets C **Deandre Jordan** played together on the Brooklyn Nets from 2019-21 ... Lakers C **Christian Wood** played with Nuggets G **Justin Holiday** on the Dallas Mavericks in the 2022-23 season ... Wood and Nuggets G **Reggie Jackson** were teammates on the Detroit Pistons for the 2019-20 season ... Nuggets Assistant Coach **Ryan Saunders** was an assistant coach to Vanderbilt in 2020-21 on the Minnesota Timberwolves ... Denver Assistant Coach **Elvis Valcarcel** was an assistant coach to Lakers F **Anthony Davis** from 2015-18 on the New Orleans Pelicans.

2023-24 SCHEDULE (0-3)

GAME	OUTCOME/TIME
10/24/23 at Denver	L, 107-119
2/8/24 vs. Denver	L, 106-114
3/2/24 vs. Denver	L, 114-124

LAST SEASON'S RESULTS (2-2)		
GAME	OUTCOME	
10/26/22 at Denver	L, 99-110	
10/30/22 vs. Denver	W, 121-110	
12/16/22 vs. Denver	W, 126-108	
1/9/23 at Denver	L, 109-122	
., o, 20 at 20	2,	

SEASON TRANSACTIONS

(6/22) Selected Jalen Hood-Schifino with the 17th overall pick in the 2023 NBA Draft ... Acquired Maxwell Lewis from the Denver Nuggets as part of a four-team trade, sending Mojave King and cash considerations to the Indiana Pacers ... (6/27) Extended qualifying offers to Rui Hachimura and Austin Reaves ... (6/29) Waived Mo Bamba and Shaquille Harrison ... (7/3) Signed Colin Castleton and D'Moi Hodge to two-way contracts ... (7/6) Re-signed Rui Hachimura and Austin Reaves ... Signed Jaxson Hayes, Taurean Prince, Cam Reddish and Gabe Vincent ... (7/7) Re-signed D'Angelo Russell ... (7/8) Signed Jalen Hood-Schifino and Maxwell Lewis ... (7/26) Waived Cole Swider ... Signed Alex Fudge to a two-way contract ... (8/6) Signed Anthony Davis to a contract extension ... (9/6) Signed Christian Wood ... (9/7) Signed Damion Baugh, Bryce Hamilton, Scotty Pippen Jr. and Vincent Valerio-Bodon ... (9/18) Signed Jarred Vanderbilt to a contract extension ... Waived Hamilton ... (10/16) Waived Baugh, Pippen Jr. and Valerio-Bodon ... (10/18) Signed Louis King ... (10/19) Waived King ... Signed Quinndary Weatherspoon ... (10/20) Waived Weather-spoon ... (10/31) Assigned Maxwell Lewis to the South Bay Lakers ... (11/1) Recalled Lewis from South Bay ... (11/11) Assigned Lewis to South Bay ... (11/12) Recalled Lewis from South Bay ... Assigned Lewis to South Bay ... (11/14) Recalled Lewis from South Bay ... (11/15) Assigned Lewis to South Bay ... (11/21) Recalled Lewis from South Bay ... (11/15) Assigned Lewis to South Bay ... (11/21) Recalled Lewis from South Bay ... (11/15) Assigned Lewis to South Bay ... (11/21) Recalled Lewis ... (12/4) Assigned Lewis to South Bay ... (11/21) Recalled Lewis ... (12/4) Assigned Lewis to South Bay ... (11/21) Recalled Lewis ... (12/4) Assigned Lewis to South Bay ... (11/21) Recalled Lewis ... (12/4) Assigned Lewis to South Bay ... (11/21) Recalled Lewis ... (12/4) Assigned Lewis to South Bay ... (11/21) Recalled Lewis ... (12/4) Assigned Lewis to South Bay ... (11/21) Recalled Lewis ... (12/4) Assigned Lewis to South Bay ... (11/21) Recalled Lewis ... (12/4) Assigned Lewis to South Bay ... (11/21) Recalled Lewis ... (12/4) Assigned Lewis to South Bay ... (11/21) Recalled Lewis ... (12/4) Assigned Lewis (12/4) Assigned Lewis (11/21) Recalled Lewis ... (12/4) Assigned Lewis (12/4) Assigned Lewis (11/4) Lewis ... (12/5) Assigned Jalen Hood-Schifino and Maxwell Lewis to South Bay ... (12/16) Recalled Hood-Schifino and Lewis ... (12/10) Assigned Maxwell Lewis to South Bay ... (12/16) Recalled Lewis to LAL ... Assigned Lewis to South Bay (12/26) ... (1/5) Recalled Lewis to LAL ... (1/6) Assigned Jalen Hood-Schifino and Maxwell Lewis to South Bay ... Waived Alex Fudge and D'Moi Hodge ... Signed Dylan Windler to a Two-Way contract ... (1/7) Recalled Hood-Schifino and Lewis from South Bay ... Assigned Hood-Schifino and Lewis to South Bay ... (1/8) Signed Skylar Mays to a Two-Way contract ... Recalled Hood-Schifino and Lewis from South Bay ... (1/9) Assigned Hood-Schifino and Lewis to South Bay ... Recalled Hood-Schifino and Lewis ... (1/11) Assigned Hood-Schifino and Lewis to South Bay ... Recalled Hood-Schifino and Lewis ... Assigned Hood-Schifino and Lewis to South Bay ... (1/12) Recalled Hood-Schifino ... (1/14) Assigned Hood-Schifino to South Bay ... (1/19)Recalled Hood-Schifino and Lewis from South Bay ... Assigned Hood-Schifino and Lewis to South Bay ... (1/21) Recalled Hood-Schifino and Lewis to South Bay ... (1/23) Recalled Hood-Schifino and Lewis ... Assigned Hood-Schifino and Lewis to South Bay ... (1/23) Recalled Hood-Schifino and Lewis ... Assigned Hood-Schifino and Lewis to South Bay ... (1/25) Recalled Hood-Schifino and Lewis ... Assigned Hood-Schifino to South Bay ... (1/21) Recalled Hood-Schifino ... (2/8) Assigned Hood-Schifino and Lewis to South Bay ... (1/25) Recalled Hood-Schifino and Lewis ... (2/10) Assigned Hood-Schifino and Lewis to South Bay ... (2/11) Recalled Hood-Schifino and Lewis ... (2/12) Recalled Hood-Schifino and Lewis ... (2/12) Recalled Hood-Schifino and Lewis ... (2/21) Recalled Hood-Schifino and Lewis ... (2/22) Assigned Lewis to South Bay ... (2/23) Recalled Lewis from South Bay ... (2/24) Assigned Hood-Schifino and Lewis to South Bay ... (2/24) Assigned Hood-Schifino and Lewis to South Bay ... (2/24) Assigned Hood-Schifino and Lewis to South Bay ... (2/24) Assigned Hood-Schifino and Lewis to South Bay ... (2/24) Assigned Hood-Schifino and Lewis to South Bay ... (2/24) Assigned Hood-Schifino and Lewis to South Bay ... (2/27) Assigned Hood-Schifino and Lewis to South Bay ... (2/27) Assigned Hood-Schifino and Lewis to South Bay ... (2/27) Assigned Hood-Schifino and Lewis to South Bay ... (2/27) Assigned Hood-Schifino and Lewis to South Bay ... (2/27) Assigned Hood-Schifino and Lewis to South Bay ... (2/27) Assigned Hood-Schifino and Lewis to South Bay ... (2/27) Assigned Hood-Schifino and Lewis to South Bay ... (2/27) Assigned Hood-Schifino and Lewis to South Bay ... (2/27) Assigned Hood-Schifino and Lewis to South Bay ... (2/27) Assigned Hood-Schifino and Lewis to South Bay ... (2/27) Assigned Hood-Schifino and Lewis to South Bay ... (2/27) Assigned Hood-Schifino and Lewis to South Bay ... (2/27) Assigned Hood-Schifino and Lewis to South Bay ... (2/27) Assigned Hood-Schifino and Lewis Assigned Hood-Schifino and Lewis (2/27) Assigned Hood-Schifino and Lewis Assigned Hood-Schifino and Lewis (2/27) ... Assigned Hood-Schifino and Lewis to South Bay ... (3/6) Recalled Hood-Schifino and Lewis ... Assigned Hood-Schifino and Lewis ... (3/7) Recalled Hood-Schifino and Lewis ... (3/8) Assigned Hood-Schifino and Lewis ... (3/9) Recalled Hood-Schifino and Lewis ... (3/10) Assigned Lewis to South Bay ... (3/11) Recalled Lewis ... (3/14) Assigned Lewis to South Bay ... (3/15) Recalled Lewis ... (3/19) Assigned Lewis to South Bay ... (3/24) Recalled Lewis

NBA IN-SEASON TOURNAMENT CHAMPIONS

	IN-SEASON
	IOURNAMENI
NBA	

IN-SEASON TOURNAMENT RECORDS						
	RECORD	HOME	ROAD	NEUTRAL	STREAK	
OVERALL	7-0	3-0	2-0	2-0	W7	
GROUP PLAY	4-0	2-0	2-0	0-0	W4	

THE PATH TO VICTORY: The Lakers took home the inaugural NBA Cup in 2023, blazing through their competition with a perfect 7-0 record in tournament play. Los Angeles competed in Western Group A as part of the NBA's first-ever In-Season Tournament, a group that consists of the Memphis Grizzlies, Phoenix Suns, Utah Jazz and Portland Trail Blazers. Each team played four designated Group Play games – one game against each opponent in its group, with two games at home and two on the road.

Game 1: The Lakers squared off against the Phoenix Suns on Friday, Nov. 10, at Footprint Center for Los Angeles' first game of the In-Season Tournament Group Play, and the purple and gold came out victorious, 122-119. LeBron James led the way with a team-high 32 points (11-17 FG, 3-4 3FG, 7-11 FT) to go with 11 rebounds, six assists, one steal and one block in 36 minutes, while Anthony Davis also recorded a double-double, his sixth of the season, with 18 points (5-14 FG, 8-8 FT), 11 rebounds, four assists and one block in 36 minutes. Cam Reddish, starting in place of Austin Reaves, hit five triples and dropped 17 points to give LA the spark they needed and snap their three-game losing streak.

Game 2: The Lakers improved to 2-0 in the In-Season Tournament Group Play stage following a 134-107 victory over the Memphis Grizzlies at Crypto.com Arena on Tuesday, Nov. 14. Los Angeles had their highest-scoring game of the season as seven players scored in double figures. D'Angelo Russell led the way for the Lakers, scoring 24 points (8-12 FG, 6-8 3FG, 2-3 FT) in 27 minutes. Rui Hachimura added 23 points (8-10 FG, 3-3 3FG, 4-4 FT), playing 24 minutes after coming off the bench. Austin Reaves recorded a double-double scoring 16 points (5-9 FG, 4-4 3FG, 2-3 FT) to go along with 12 rebounds. Anthony Davis also recorded a double-double, his eighth of the season, as he dropped 19 points (7-11 FG, 5-6 FT) and grabbed 11 boards. LeBron James made his return after missing a game due to a left calf contusion and scored 16 points (6-11 FG, 3-6 3FG), grabbed nine rebounds and dished out six assists in 23 minutes. Santi Aldama paced the Grizzlies with 24 points (9-15 FG, 3-8 3FG), but it was not enough to keep up with the sharp-shooting Lakers, whose 22 3-pointers tied the franchise record (Feb. 7, 2019 at Boston).

Game 3: In the Lakers' third game of In-Season Tournament Group Play, Los Angeles took down the Trail Blazers, 107-95, in Portland to improve to a perfect 3-0 record. The purple and gold took the lead from the jump and never trailed in the game in large part due to LeBron James' monstrous performance, recording 35 points (13-22 FG, 5-9 3FG, 4-6 FT), five rebounds, nine assists and two steals in 35 minutes. Anthony Davis (16 points, 14 rebounds) and Christian Wood (10 points, 10 rebounds) complimented James' performance with double-doubles, and the Lakers remained undefeated in Group Play. Jerami Grant paced the Blazers with 24 points (8-20 FG, 4-9 3FG, 4-4 FT), four rebounds, three assists and one steal in 40 minutes of play.

Game 4: The Lakers had their biggest win of the season and clinched a spot in the In-Season Tournament Quarterfinals with a perfect 4-0 record thanks to a 131-99 victory over the Utah Jazz. Anthony Davis led the way for L.A., recording his 11th double-double of the season with 26 points (11-14 FG, 4-4 FT) and 16 rebounds. Davis tallied his double-double in the first half (17 PTS, 10 REB), marking the 21st time in his career he has accomplished the feat in the first half. Six other Lakers scored in double figures including D'Angelo Russell (20 PTS), LeBron James (17 PTS), and Austin Reaves (19 PTS). Omer Yurtseven led the way for Utah as he had 18 points (8-11 FG) off the bench. The purple and gold improved to 9-6 on the season and will host the Dallas Mavericks tomorrow night on the second night of a back-to-back.

Game 5 (Quarterfinals): The Lakers took down the Phoenix Suns, 106-103, to advance to the In-Season Tournament Semifinals in Las Vegas. L.A. led by as many 15 points in the first half, but Phoenix came storming back; there were 14 lead changes in game with it all coming down to the final seconds, but the purple and gold squeaked out the victory to remain undefeated in the IST with a perfect 5-0 record. LeBron James recorded a double-double, his sixth of the season, with 31 points (12-25 FG, 2-4 3FG, 5-6 FT) to go along with 11 assists. Anthony Davis tallied his 18th double-double with 27 points (10-26 FG, 7-8 FT) and 15 boards. Austin Reaves added 20 points (7-16 FG, 3-8 3FG), including a clutch 3-pointer with 15.3 seconds remaining to put the Lakers up by four. Kevin Durant led the Suns with 31 points (12-17 FG, 4-7 3FG), but it was not enough for Phoenix as they were knocked out of the IST.

Game 6 (Semifinals): In a highly anticipated semifinals matchup of the NBA's first-ever In-Season Tournament in Las Vegas, the Lakers took down the New Orleans Pelicans, 133-89. The 44-point differential is the largest win of the season for the purple and gold and led by none other than LeBron James, who posted 30 points (9-12 FG, 4-4 3FG, 8-8 FT) to go with five rebounds and eight assists in 23 minutes. Anthony Davis recorded his 19th double-double of the season with 16 points and 15 rebounds and was one of six Lakers players who scored in double figures, including Taurean Prince who recorded 15 points with five 3-pointers made on eight attempts. L.A. outscored New Orleans 43-17 in the third quarter, the most scored and least allowed in the third frame all season by the Lakers, and the Lakers advanced to the In-Season Tournament Championship game.



Game 7 (Finals): The Lakers became the first-ever NBA In-Season Tournament Champions as they took down the Indiana Pacers, 123-109, on Saturday, Dec. 9, at T-Mobile Arena in Las Vegas. Anthony Davis led the way for the purple and gold with a dominant double-double performance of 41 points (16-24 FG, 9-13 FT) and 20 rebounds in 41 minutes. LeBron James, voted after the game as the In-Season Tournament's Most Valuable Player, put up 24 points (10-21 FG, 4-5 FT), grabbed 11 boards and added four assists and two steals in 35 minutes as he and Davis were both named to the NBA's All-Tournament Team after the game. Austin Reaves led the bench unit with a season-high 28 points (9-15 FG, 10-12 FT), and the Lakers took home the In-Season Tournament trophy with a perfect 7-0 record in tournament play. Stats recorded in this game did not count towards regular season or postseason stats.

LAKERS LATEST

NO PLAY-IN AROUND: After locking up the 8th seed in the Western Conference on the last day of the regular season with a win over the Pelicans, the Lakers stayed in New Orleans for a rematch in the Play-In Tournament against the 7-seed Pelicans. Despite a strong second-half comeback and 40 points from Zion Williamson, LA was able to hold strong for a 110-106 victory. Anthony Davis, LeBron James and D'Angelo Russell all posted 20+ points to help the purple and gold secure their spot in the 2024 NBA Playoffs and a seven-game series matchup against the defending champions, Denver Nuggets.

RIDING GREATNESS: The Lakers went into the Play-In Tournament riding the greatness of LeBron James. James ended his 21st regular season campaign with a dominant triple-double, tallying 28 points, 11 rebounds, a season-high 17 assists, five steals and one block in 38 minutes to help the purple and gold take down New Orleans, 124-108. James became the fifth player in NBA history to post 25+ points, 10+ rebounds, 15+ assists and 5+ steals in a game. With his eighth assist of the night, James reached the 11,000 career assist mark; he is now the first player in NBA history to have career totals of at least 40,000 points, 11,000 rebounds and 11,000 assists.

DEFENSIVE ANCHOR: Anthony Davis has made a strong case for himself this season for Defensive Player of the Year. As of April 4, Davis tallied 695 total defensive rebounds and averaged 9.7 defensive rebounds per game, placing him 2nd in the NBA in both categories. He had swatted 170 blocks for an average of 2.4 rejections per game as of April 4, ranking fourth in both categories in the NBA. The defensive anchor has used his length to disrupt shots all season long, contesting 805 total shots as of April 4 as well (ranked 3rd in the NBA). Davis still averages over a steal a game as well at 1.2 as opposing teams continue to gameplan their offenses around Davis' size and athleticism. Davis would be no stranger to a defensive honor as he has been named to the All-Defensive First Team twice (2018, 2020), All-Defensive Second Team twice (2015, 2017) and has led the league in blocks for a season three times (2014, 2015, 2018).



ROAD WARRIORS: On the Lakers six-game road trip to close out March and start April, the purple and gold grabbed five wins out of six contests before heading back to Los Angeles. The Lakers started the trip in Milwaukee where they grabbed a 128-124 2OT victory. Three Lakers achieved new career highs in minutes as Anthony Davis totaled 52, D'Angelo Russell tallied 50 and Austin Reaves recorded 48. Davis dropped 34 points (12-31 FG, 3-8 3FG, 7-7 FT) to go along with 23 rebounds, four blocks, two assists and two steals. The next night, L.A. traveled to Memphis as they took down the Grizzlies, 136-124. Rui Hachimura totaled 32 points (11-14 FG, 7-8 3FG, 3-4 FT), 10 rebounds, two blocks and one assist in 38 minutes to lead the charge. The next win of the trip came on Easter Sunday in Brooklyn as they took down the Nets, 116-104. LeBron James led the Lakers with 40 points (13-17 FG, 9-10 3FG, 5-6 FT), seven rebounds and five assists in 37 minutes. James' nine 3-pointers tied the most in his career and his .900 3FG percentage set a new

franchise high with a minimum of 10 attempts, overtaking Jordan Farmar, Jordan Clarkson and Glen Rice who held the record at .800. The purple and gold took the show north of the border on April 2, defeating the Toronto Raptors, 128-111. Russell led the Lakers with 25 points (9-17 FG, 7-14 3FG), seven assists and two rebounds in 33 minutes. To finish the trip, the Lakers traveled to the nation's capital where they beat the Washington Wizards, 125-120. All five starters recorded 15+ points, highlighted by Davis with 35 (10-17 FG, 15-15 FT), 18 rebounds, three blocks, two steals and one assist in 38 minutes. L.A.'s 5-1 record set a new best among road trips of four or more games for the season.

DLOADING...: D'Angelo Russell scored his 10,000th career point on March 31 in the Lakers' 116-104 win over the Brooklyn Nets. Russell became the 397th player in NBA history to achieve the mark. This season, Russell has set a new franchise high in 3FG, overtaking Nick Van Exel's record of 183 3FG that was set in 1994-95. He is currently on pace to become the third player in NBA history to make 200+ 3-pointers, dish 400+ assists and shoot 40 percent or better from beyond the arc, joining Stephen Curry and Damian Lillard. As of March 3, Russell has 212 3PM, 448 assists and is shooting 42.1 percent from three.

ABUCK FIFTY: On Sunday, March 24, the Lakers scored 150 points for the first time since Jan. 2, 1987, in a 150-145 victory over the Indiana Pacers. Four Lakers scored 25+ points, a feat that had not been accomplished in the NBA since Feb. 12, 2021, by four members of the Utah Jazz (Jordan Clarkson, Rudy Gobert, Joe Ingles and Donovan Mitchell). Anthony Davis led the purple and gold with 36 points (15-21 FG, 1-2 3FG, 5-5FT) followed by LeBron James, who dropped 26 points (8-19 FG, 2-4 3FG, 8-8 FT). Spencer Dinwiddie tallied a Lakers season-high 26 points (8-11 FG, 2-3 3FG, 8-9 FT) and Austin Reaves capped off the quartet with 25 points (6-13 FG, 2-5 3FG, 11-12 FT). Those four became the first Lakers quartet to each score 25+ points since Wilt Chamberlain, Keith Erickson, Happy Hairston and Jerry West did so on Jan. 24, 1971. The Lakers' starting five totaled 122 points, the most by any Lakers starting unit this season.

3'LO: D'Angelo Russell became the Lakers' all-time franchise leader for most 3-point field goals in a season on March 22 at Crypto.com Arena. Russell passed Nick Van Exel, whose record of 183 3-pointers had stood strong since the 1994-95 season. Russell tied Van Exel's record with his sixth 3-pointer of the night on March 18 against the Hawks, leading to 27 points (8-14 FG, 6-10 3FG) as the purple and gold secured a 136-105 victory. Russell then sank his 184th 3-pointer of the season the very next game at home against the 76ers, firmly putting his name atop Lakers history. Russell also holds the record for the most made 3-pointers in a season in Brooklyn Nets history when he made 234 3-pointers in the 2018-19 season.

BIRTHDAY EVE PRESENT: On the eve of his 31st birthday, Anthony Davis had a career night to lead the Lakers to a 120-109 victory over the Minnesota Timberwolves on March 10, 2024. Davis recorded 27 points (9-17 FG, 9-13 FT), 25 rebounds, five assists, seven steals and three blocks in 39 minutes. Davis became the first player in NBA history to record 25+ points, 25+ rebounds, 5+ assists, 5+ steals and 3+ blocks in a game. His 25 boards were good for a season high, and his seven steals marked a new career high. Davis had a big night on the offensive glass as well as his 10 offensive rebounds tied a career high and marked a new season high. The 31-year-old grabbed the most boards by a Laker since Dwight Howard recorded 26 rebounds on Jan. 6, 2013, vs. Denver. Lou Williams was the last Laker to record seven steals on Dec. 2, 2015, until Davis did so against the Timberwolves. This was the first game that Davis has scored 25+ points and grabbed 25+ rebounds in his career.



CROSS-HALL RIVALRY FINALE: The Lakers took on the Clippers for the last time in the regular season as co-tenants of Crypto.com Arena on Feb. 28, 2024, giving one of the most memorable matchups in the series' history. The Lakers erased a 21-point fourth quarter deficit that saw LeBron James outscore the Clippers in the final frame, 19-16. James finished with 34 points (13-21 FG, 7-12 3FG, 1-1 FT), eight assists, six rebounds and two blocks in 37 minutes. The Lakers and Clippers have shared an arena in DTLA since 1999, when it was previously known at Staples Center. The Clippers hold an all-time 50-47 record against the Lakers at Crypto.com Arena. These 97 contests were filled with some stellar performances by Laker greats. On Mar. 6, 2000, Shaquille O'Neal celebrated his 28th birthday with a monster performance, dropping 61 points (24-35 FG), grabbing 23 rebounds and dishing out three assists in 45 minutes to lead the Lakers to a 123-103 victory. Kobe Bryant's best game against the Clippers came on Jan. 7, 2006, as he totaled 50 points (17-41 FG, 7-15 3FG, 9-10 FT), eight rebounds, eight assists and one steal in 45 minutes. Bryant's left-handed runner in the paint with 11.4 seconds remaining in the fourth quarter propelled the Lakers to a 112-109 victory. In the 24 seasons that the two teams have played in the same arena, the Lakers have hung six championship banners.

LAKERS LATEST

CLICKING ON ALL CYLINDERS: In the 16-game stretch from Jan. 14 through Feb. 14, the Lakers shot up the NBA ranks in several categories with a strong 11-5 record to show for it. The purple and gold led all teams in assists per game with 30.4 and fast break points per game with 20.6. The Lakers ranked second in points per game (123.3), field goal percentage (.509 FG%), steals per game (8.3) and points in the paint per game (58.0). L.A. also ranked fifth in the league in offensive rating at 119.1, sixth in 3-point percentage at .395 3FG% and sixth in blocks per game with 6.0.



SUPER (ALL) STARS: LeBron James and Anthony Davis were both selected to the 2024 NBA All-Star Game in Indianapolis after stellar starts to the season. James set a new NBA record for most All-Star Game appearances with 20 as he was voted captain for the Western Conference and received the most votes out of any player in the West. Through his first 49 games this season, James averaged 24.8 points, 7.8 assists, 7.2 rebounds and 1.3 steals in 34.9 minutes. Davis earned his ninth All-Star honors as he averaged 24.9 points, 12.2 rebounds, 3.8 assists, 2.5 blocks and 1.1 steals in 35.7 minutes in his first 52 games this season. On Sunday, Feb. 18, James totaled eight points (4-10 FG), four rebounds and three assists in 14 All-Star Game minutes and Davis tallied six points (3-5 FG), eight rebounds, eight assists and one block in 22 minutes.

A NEW FACE COMING HOME: The Lakers signed free agent guard and California native Spencer Dinwiddie on Saturday, Feb. 10 to serve as a key playmaker in the second unit. In 514 career NBA games (311 starts) prior to LA across nine-plus seasons with Brooklyn (2022-24, 2016-21), Dallas (2022-23), Washington (2021-22) and Detroit (2014-16), the 30-year-old owned career averages of 13.6 points, 3.1 rebounds and 5.3 assists in 28.0 minutes. An attendee of Los Angeles' William Howard Taft High School, Dinwiddie was named the John R. Wooden California High School Player of the Year in 2011.

HISTORIC NIGHT: The Lakers took down the New Orleans Pelicans, 139-122, on Friday, Feb. 9, and made history along the way. All five Lakers starters scored at least 20 points for the third time in franchise history, with the last time occurring on Nov. 11, 1984, vs. Portland. The Lakers also became the first team to have all five starters score at least 20 points since 1993, per StatMuse. Los Angeles came out running with one of the best performances in a half in franchise history as they dropped 87 points, the second-most points in any half by the Lakers all-time (franchise record is 91). The purple and gold reached the mark thanks to 51 points in the second quarter, which tied the most points in any quarter in franchise history (also occurred on Mar. 25, 2014, against the New York Knicks). The Lakers shot 67.4 percent (29-43 FG) from the field in the first half and 55 percent (11-20 3FG) from beyond the arc to fuel the historic performance.

AND THE GRAMMY GOES TO.... The Lakers went 4-2 on their annual "Grammy Trip" to close out January and start the month of February. The purple and gold began the stretch with a double-OT thriller against the Golden State Warriors that saw L.A. come out victorious, 145-144. LeBron James set a career high in rebounds as he grabbed 20 boards (previous high was 19 against the Charlotte Bobcats on Jan. 11, 2008) to go along with 36 points. The Lakers' next victory came on Feb. 1 against the Boston Celtics, 114-105. Missing James and Anthony Davis, Austin Reaves put up a season-high 32 points (10-18 FG, 7-10 3FG, 5-7 FT) and five other Lakers scored in double figures to take down their rival on the road. James and Davis both returned to the lineup on Feb. 3 against the New York Knicks, helping L.A. snap the Knicks' nine-game win streak. James dropped 24 points (10-19 FG, 2-5 3FG, 2-2 FT) while Davis grabbed 18 rebounds and swatted four blocks to propel the Lakers to a 113-105 victory in Madison Square Garden. To finish the trip, the Lakers took down the Charlotte Hornets, 124-118, thanks to a historic night from Davis; he recorded 26 points (12-16 FG, 2-2 FT), 15 rebounds, 11 assists and three blocks in 37 minutes, marking his second triple-double of the season and third of his career. Davis became the first Laker ever to record 25+ points, 15+ rebounds, 10+ assists and shoot 75 percent or better from the field in a game.



KOBE STATUE: The Lakers added another statue to Star Plaza on Feb. 8 as Kobe Bryant was immortalized amongst some of the best in franchise history. The Hall-of-Famer spent his entire 20-year career in Los Angeles with the purple and gold, winning five NBA titles (2000, 2001, 2002, 2009, 2010). Bryant was the 2008 NBA Most Valuable Player as he averaged 26.8 points, 5.2 rebounds, 4.9 assists and 1.5 steals in 82 games. He was awarded NBA Finals MVP in 2009 where he averaged 32.4 points, 7.4 rebounds, 5.6 rebounds, 1.4 steals and 1.4 blocks in the series that saw the Lakers take down the Orlando Magic in five games. Bryant was awarded NBA Finals MVP in back-to-back years as he posted averages of 28.6 points, 8.0 rebounds, 3.9 assists and 2.1 steals in 41.3 minutes in the seven-game duel against the Boston Celtics in 2010 that resulted in the Lakers' 16th championship banner. The franchise icon was an 18-time NBA All-Star that racked up 15-time All-NBA Team selections, including 11 First-Team selections, 12-time All-Defensive Team selections, including nine First Team nods, four NBA All-Star Game MVPs, two scoring titles, NBA All-Rookie Team selection and the 1997 NBA Slam Dunk Contest champion. Bryant was the first player in NBA history to have two numbers retired by the same team as his No. 8 and No. 24 were lifted to the rafters of Staples Center on Dec. 18, 2017.

SHOOTERS SHOOT: The Lakers set multiple season highs in their home victory over the Bulls on Thursday, Jan. 25. Los Angeles shot a season-high 60.9 percent from the field (53-87 FG) and a season-high 64.5 percent from 3-point range (20-31 3FG) to fuel the team to a then-season-high 141 points. The purple and gold made 53 field goals on the night, which was the most made by the team in any game this season, and the performance marked the third time in Lakers franchise history that the team reached 20 3-pointers. Los Angeles' best quarter was the second frame, where the team shot a season-high for any quarter - 83.3 percent from the field (15-18 FG). The victory came together with D'Angelo Russell's season-high eight 3-pointers with 29 points (10-18 FG, 8-13 3FG), four assists, one steal and one block. LeBron James followed suit with 25 points (10-19 FG, 3-4 3FG 2-2 FT), four rebounds, 12 assists and two steals, while Anthony Davis secured his 36th double-double of the season with 22 points (10-18 FG, 2-5 FT), 11 rebounds, six assists and one block. Jarred Vanderbilt carried the bench unit and set his Lakers career-high of 17 points (8-11 FG, 1-1 3FG) to go with five rebounds and three steals.

SHARING IS CARING: The Lakers won four of six games stretching from Jan. 7–17 with victories over Dallas, Oklahoma City, Toronto and LA Clippers in large part due to an uptick in assists. In those six games, the purple and gold averaged 30.5 assists, up from their season average at the time of 27.8. The Lakers dished out 30+ assists in five of six games, and LeBron James shared the ball more than anyone during that stretch; he averaged 8.4 assists in five of the six games he played in during that span, including 12 assists on Jan. 9 vs. Toronto. The Lakers' 33 assists on Jan. 17 against the Mavericks served as a catalyst for L.A.'s 32 fastbreak points, the most put up by the team all season at the time

50 DAYS OF CHRISTMAS: The Lakers played on Christmas Day for the 25th straight year and the 50th time overall. They



hold a 24-26 record on the holiday, most recently falling to the Boston Celtics, 115-126, in LA. The Lakers' 24 victories are the most all-time by any team on Christmas Day. The Celtics and Lakers met this year on Christmas Day for the first time since 2008 and the third time since 1960 (when the Lakers moved to Los Angeles from Minneapolis). That Boston-Los Angeles game 15 years ago was a rematch of the previous season's NBA Finals, with the Lakers snapping the defending NBA champion Celtics' 19-game winning streak and Phil Jackson recording his 1,000th victory as a head coach.

Lakers Christmas Day Single-Game Highs: PTS: 47 – Jerry West (at New York in 1963) REB: 22 – Wilt Chamberlain (vs. Boston in 1970) AST: 12 – Nick Van Exel (at Phoenix in 1996)

LAKERS LATEST

HONORED: LeBron James and Anthony Davis were both named to the 2023 All-Tournament Team for their performances in Group Play and the Knockout Rounds of the inaugural NBA In-Season Tournament. James was voted as the In-Season Tournament Most Valuable Player with averages of 26.4 points, 8.0 rebounds, 7.6 assists and 1.6 steals in 30.7 minutes in seven games. James made more field goals (67) than any other player in the tournament and led the league with a +116 plus/minus. Davis helped guide the purple and gold to an undefeated tournament record, averaging 23.3 points, 14.6 rebounds, 3.7 assists, 1.0 steals and 2.9 blocks in 33.9 minutes. No performance was bigger in the tournament than Davis' 41-point, 20-rebound showing in the IST Finals. L.A. honored James, Davis, and the rest of the team for their accomplishments on Dec. 18 with a unique, add-a-year In-Season Tournament banner and ceremony.



GOAT THINGS: LeBron James had a career performance in the In-Season Tournament Quarterfinals matchup vs. Phoenix on Dec. 5 at Crypto.com Arena. James finished with 31 points, eight rebounds, 11 assists and five steals as the Lakers defeated the Suns, 106-103. Per ESPN Stats & Info, James is the second Lakers player with 30 points, 10 assists, five rebounds and five steals in a game since steals became official in 1973-74, joining Magic Johnson. This was the first time James had 30 points, 10 assists and five steals in a game since 2008 vs. Boston, and it was also the third time he did that in a game in his career. Still going strong at the age of 38, James became the oldest player to record 30 points, 10 assists and five steals in a game in NBA history by more than six years. Allen Iverson is the next oldest player to accomplish the feat at 32 years, 182 days old.

MINUTES ON MINUTES: LeBron James has now logged the most combined regular season and playoffs minutes of any player in NBA history. On Thursday, Nov. 30, the Lakers took on the Oklahoma City Thunder; at the time of the game, James had played more career regular season minutes (54,693) than the entire 18-man Thunder roster combined (53,853).

DEFENDING HOME COURT: The Lakers started the season off strong on their home court, posting a 7-2 record at Crypto.com Arena in the months of October and November with a combined point differential of +61. The purple and gold opened up their season at home with a five-point win against the Phoenix Suns, 100-95, and then hosted two In-Season Tournament Group Play games; they took down the Memphis Grizzlies, 134-107, and dominated the Utah Jazz, 131-99. In eight games in DTLA in October and November, LeBron James averaged 24.9 points per game, including a season-high 37-point performance against the Houston Rockets on Nov. 19. James also recorded his first triple-double of the season on Nov. 15 against Sacramento, totaling 28 points, 10 rebounds and 12 assists. Anthony Davis recorded eight double-doubles in the opening stretch at home, highlighted by a 26-point, 19-rebound performance against Orlando on Oct. 30. The Lakers earned themselves an additional home game in the In-Season Tournament as they clinched West Group A with a perfect 4-0 record.

BATTLE OF LA: The Lakers ended their cold streak against their cross-town rivals LA Clippers with a dramatic overtime victory, 130-125, on Nov. 1. The win marked the purple and gold's first win over the Clippers since July 30, 2020, with 11 consecutive losses coming prior to their most recent matchup on Nov. 1, 2023 at Crypto.com Arena. The Lakers won consecutive games against the Clippers for the first time since 2020 with another victory on Jan. 7, 2024, taking them down in a close finish, 106-103.

TWO DECADES: The Lakers vs. Kings matchup on Oct. 29 marked 20 years to the day since LeBron James played his first regular season NBA game. James made his long-anticipated NBA debut on Oct. 29, 2003 against the Sacramento Kings. The 18-year-old ended the night with 25 points, six rebounds, nine assists and four steals, good for his first of many 25-point games in his career. On the day that was 20 years since his debut, James recorded 27 points (11-19 FG, 3-8 3FG), 15 rebounds and eight assists in 39 minutes. James has scored 25+ points more times than any player in NBA history.

LOCKED DOWN THE BROW: On Aug. 6, the Lakers and eight-time NBA All-Star Anthony Davis agreed to a contract extension, keeping the 2020 NBA Champion with the purple and gold. Davis, who was originally acquired by Los Angeles on July 6, 2019, as part of a three-team trade before re-signing with the team on Dec. 3, 2020, has appeared in 194 regular season games (192 starts) across four seasons with the Lakers, averaging 24.6 points (52.4 FG%), 10.1 rebounds, 3.0 assists, 1.3 steals and 2.1 blocks in 34.0 minutes. During the recent 2022-23 season, Davis appeared in 56 games (54 starts) for the Lakers, averaging 25.9 points on a career-best 56.3 percent shooting from the floor, a career-high 12.5 rebounds, 2.6 assists, 1.1 steals and 2.0 blocks in 34.0 minutes per game. The 30-year-old became the first Lakers player since Shaquille O'Neal in 2000-01 to average at least 25.0 points, 12.0 rebounds and 2.0 blocks in a campaign.

RUN IT BACK: The Lakers finished the 2022-23 season on a high note as they advanced to the Western Conference Finals as the seventh seed in the conference. Building on that momentum, Los Angeles retained key members of their core during the offseason. Rui Hachimura, Austin Reaves and D'Angelo Russell all re-signed with the purple and gold during free agency. After joining Los Angeles via trade from Washington on Jan. 23, Hachimura appeared in 33 games (nine starts) and averaged 9.6 points (.485 FG%) and 4.7 rebounds in 22.4 minutes per contest to end the 2022-23 regular season. In the 2022-23 campaign, Reaves appeared in 64 games (22 starts) for the Lakers, averaging 13.0 points (.529 FG%, .398 3P%), 3.0 rebounds and 3.4 assists in 28.8 minutes. Reaves joined Kevin Durant and Kawhi Leonard as the only players in the league to shoot at least 50.0 percent from the field, 39.0 percent from 3-point range and 85.0 percent from the free-throw line (min. 200 FTM). After joining Los Angeles via trade from Minnesota on Feb. 9, Russell appeared in 17 games (all starts), posting averages of 17.4 points (.484 FG%, .414 3P%), 2.9 rebounds and 6.1 assists in 30.9 minutes per game.

NEW KIDS ON THE BLOCK: In addition to re-signing key members of last season's squad, the Lakers added to their core during free agency by signing Jaxson Hayes, Taurean Prince, Cam Reddish, Gabe Vincent and Christian Wood. Vincent returns to California after spending four seasons with the Miami Heat, most recently as their starting point guard en route to the NBA Finals. Prince will add another sharp-shooter to the roster as he has shot 37.2 percent from beyond the arc across seven seasons in the NBA. Hayes (8th overall) and Reddish (10th overall) were both selected in the lottery of the 2019 NBA Draft and will provide youth and depth to the Lakers roster. Wood is coming off a season with the Dallas Mavericks in which he averaged 16.6 points, 7.3 rebounds, 1.8 assists and 1.1 blocks per game while shooting 37.6 percent from 3-point range.

SUMMER STAR: Second-year guard Max Christie started his sophomore campaign during the 2023 Summer Leagues in Sacramento and Las Vegas and was named to the NBA 2K24 All-Summer League Second Team. Christie appeared in three games for the Lakers at NBA 2K24 Summer League in Las Vegas, averaging 19.0 points (45.7 FG%, 50.0 3P%, 100.0 FT%), 6.3 rebounds, 3.7 assists and 2.3 blocks in 32.2 minutes per game. Prior to Las Vegas, Christie appeared in two games for the Lakers at the 2023 California Classic in Sacramento, averaging 21.0 points (54.2 FG%, 62.5 3P%, 91.7 FT%), 5.0 rebounds, 4.0 assists and 1.0 steals in 31.2 minutes.

LEBRON LATEST

ALL-TIME PLAYOFF RANKINGS:

- First in points (8,162)
- First in field goals made (2,928)
- First in steals (483)
- First in minutes (11,858)
- Second in triple-doubles (28)
- Second in assists (2,067)
- Second in 40-point games (29)
- Fourth in rebounds (2,583)
- Tenth in blocks (275)

40K: On Saturday, March 2, LeBron James became the first player in NBA history to reach 40,000 career points. He came into the game needing to score nine points to reach the milestone, and he did so with 10:39 remaining in the second quarter with a driving left-handed layup. He finished the game with 26 points (12-20 FG, 2-5 3FG), nine assists, four rebounds and three steals in 37 minutes. James became the NBA's all-time leading scorer last season against the Oklahoma City Thunder on Feb. 7, 2023, at Crypto.com Arena, passing Kareem Abdul-Jabbar (38,387 points).

PLENTY OF TWENTY: LeBron James achieved yet another milestone in his 20th season as he became the NBA's all-time leader in games with 20+ points. James recorded the 1,135th 20-point performance of his career on Oct. 28, 2022, at Minnesota, passing Karl Malone for the most such games in NBA history. James tallied a 37-game streak of 20-point games (11/6/22-2/15/23), good for the third longest streak of his career and longest since he had 38 straight 20-point games from April 15, 2012 through Jan. 8, 2013.

<u>OH3-OMY</u>: In addition to climbing the ranks of 20-point games, LeBron James is also approaching the all-time leaders in 30-point games. James passed Wilt Chamberlain for the second-most 30-point games in NBA history with a 33-point performance on 12/13 vs. Boston. Michael Jordan is now the only player in league history to have more 30-point outings than James.

DAILY DOUBLE DIGITS: LeBron James opened his 21st season in the NBA with two consecutive 21-point performances, ensuring that his double-digit scoring streak would continue.

- With a 26-point performance on his 36th birthday on Dec. 30, 2020, James extended his double-digit scoring streak to 1,000 consecutive games, becoming the first player in league history to reach that mark.
- James' double-digit scoring streak which began on Jan. 6, 2007 has far eclipsed Michael Jordan's previous NBA record of 866 consecutive 10-point performances from 1986-2001.
- James has finished with 10+ points in all but eight regular season contests in his career.
- In league history, there have only been seven streaks in which a player has finished in double figures in 500+ consecutive contests.

NBA'S ALL-TIME REGULAR SEASON FIELD GOALS MADE LIST					
RANK	PLAYER	POINTS			
1	Kareem Abdul-Jabbar	15,837			
2	LEBRON JAMES	14,837			
3	Karl Malone	13,528			

	NBA'S ALL-TIME REGULAR SEASON ASSISTS LIST					
RANK	PLAYER	POINTS				
1	John Stockton	15,806				
2	Jason Kidd	12,091				
3	Chris Paul	11,894				
4	LEBRON JAMES	11,009				

NBA'S ALL-TIME REGULAR SEASON STEALS LIST					
RANK	PLAYER	POINTS			
7	Scottie Pippen	2,307			
8	LEBRON JAMES	2,275			
9	Clyde Drexler	2,207			

NBA'S ALL-TIME REGULAR SEASON LEADING SCORERS

RANK	PLAYER	POINTS
1	LEBRON JAMES	40,474
2	Kareem Abdul-Jabbar	38,387
3	Karl Malone	36,928

M	MOST 20-POINT GAMES IN NBA HISTORY												
RANK	PLAYER	GAMES											
1	LEBRON JAMES	1,237											
2	Karl Malone	1,134											
3	Kareem Abdul-Jabbar	1,122											

M	MOST 30-POINT GAMES IN NBA HISTORY												
RANK	PLAYER	GAMES											
1	Michael Jordan	562											
2	LEBRON JAMES	554											
3	Wilt Chamberlain	557											

NBA'S DOUBLE-DIGIT SCORING STREAKS OF

	500+ GAMES													
	PLAYER	FIRST	LAST	GAMES										
1	LEBRON JAMES	1/6/07	4/14/24	1,222										
2	Michael Jordan	3/25/86	12/26/01	866										
3	Kareem Abdul-Jabbar	12/4/77	12/2/87	787										
4	Karl Malone	12/18/91	3/26/99	575										
5	Kevin Durant	3/14/09	2/27/17	562										

NBA	NBA'S ALL-TIME REGULAR SEASON WINS LIST												
RANK	PLAYER (Years Active)	WINS											
3	Tim Duncan (1997-2016)	1,001											
4	LEBRON JAMES (2003-pres.)	965											
5	John Stockton (1984-2003)	953											
6	Karl Malone (1985-2004)	952											

NBA'S ALL-TIME REGULAR SEASON MINUTES PLAYED LIST											
RANK	PLAYER POINTS										
1	Kareem Abdul-Jabbar	57,446									
2	LEBRON JAMES	56,596									
3	Karl Malone	54,852									

NBA'S ALL-TIME REGULAR SEASON GAMES STARTED LIST												
RANK	PLAYER POINTS											
1	LEBRON JAMES	1,490										
2	Kareem Abdul-Jabbar	1,476										
3	Karl Malone	1,471										

NBA'S ALL-TIME REGULAR SEASON 3-POINTERS LIST													
RANK	C PLAYER POINTS												
6	Klay Thompson	2,481											
7	Kyle Korver	2,450											
8	LEBRON JAMES	2,410											

PLAYOFFS CUMULATIVE STATISTICS

	(1-4)		LOS ANGELE	S LAKERS			2023-24 PLAYOFFS / ALL ROUNDS COMBINED
PLAYER Davis James Reaves Russell Hachimura Prince Dinwiddie Vincent Hayes LAKERS OPPONENTS	$\begin{array}{ccccccc} G & GS & MIN \\ 5 & 5 & 208 \\ 5 & 5 & 204 \\ 5 & 5 & 174 \\ 5 & 5 & 185 \\ 5 & 5 & 152 \\ 5 & 0 & 111 \\ 5 & 0 & 73 \\ 5 & 0 & 69 \\ 4 & 0 & 24 \\ 5 & - & 1200 \\ 5 & - & 1200 \end{array}$	56 99 30 63 28 73 15 38 12 29 5 14 3 12 0 2 208 423	PCT FG F .634 0 .566 10 .476 7 .384 14 .395 5 .414 5 .357 2 .250 1 .000 0 .492 44 1	SINT FG 'GA PCT 5 .000 26 .385 26 .269 44 .318 14 .357 17 .294 8 .250 7 .143 0 .47 .299 .72 .308	-FREE THROWS- FT FTA PCT 21 26.808 17 23 .739 17 19 .895 1 2 .500 4 8 .500 8 8 1.000 3 6 .500 0 0 1 2 .500 72 94 .766 68 79 .861	REBOUNDS OFF DEF TOT 15 63 78 4 30 34 5 14 19 1 13 14 6 13 19 1 11 12 1 6 7 1 7 8 3 9 12 37 166 203 56 174 230	T AST PF DQ STL TO BLK PTS AVG 3 20 19 0 2 11 8 139 27.6 4 44 11 0 12 19 5 139 27.6 4 44 11 0 12 19 5 139 27.6 4 44 11 0 12 19 5 139 27.6 4 18 0 7 4 3 84 16.6 4 21 6 0 4 9 1 71 14.2 2 3 9 0 1 1 2 37 7.6 2 3 8 0 2 1 1 15 3.6 3 8 0 2 3 0 7 1.4 2 1 7 0 0
PLAYER Davis James Reaves Russell Hachimura Prince Dinwiddie Vincent Hayes LAKERS OPPONENTS	MIN REB AST 45 23 6 44 9 12 41 6 6 41 4 6 38 5 1 29 4 2 22 2 3	T ST TO BL P 6 1 4 4 2 4 7 2 6 4 2 2 2 6 4 2 2 2 6 4 2 2 2 1 0 1 0 2 2 1 1 1 3 2 1 1 1 0 1 1 1 0 1 0 2 0 0 8 15 7 1	TS MIN 33 41.6 30 40.8 22 34.8 23 36.9 15 30.5 11 22.2 8 14.6 4 13.8 1 6.0 19 240.0	REB AST 15.6 4.0 6.8 8.8 3.8 3.6 2.8 4.2 3.8 0.8 2.4 0.6 1.4 1.6 1.6 0.6 3.0 0.3 40.6 24.4 46.0 27.6	RAGE PER GAME - STL TO 0.40 2.2 2.40 3.8 1.40 0.8 0.80 1.8 0.00 0.4 0.20 0.2 0.40 0.2 0.40 0.6 0.00 0.5 6.00 11.0 6.40 11.2	BLK PTS 1.60 27.8 1.00 27.8 0.60 16.8 0.20 14.2 0.00 7.8 0.40 7.4 0.20 3.0 0.00 1.4 0.00 0.3 4.00 106.4 3.20 108.6	CAREER HIGHS $(C=SET, T=TIED THIS SEASON)$ FGFGAFTFTAREBASTPTS1527182123T847203818242016518T17C78T8823122755710311115C56132297114T4T74161123675829472561T96213054708644148
Through April 29	(1-4)		LOS ANGELE	S LAKERS			2023-24 FIRST ROUND VS. DENVER NUGGETS
PLAYER Davis	G GS MIN	-FIELD GOA FG FGA		INT FG GA PCT	-FREE THROWS- FT FTA PCT	REBOUNDS	
James Reaves Russell Hachimura Prince Dinwiddie Vincent Hayes LAKERS OPPONENTS	$\begin{array}{cccccccccccccccccccccccccccccccccccc$	$\begin{array}{cccc} 59 & 93 \\ 56 & 99 \\ 30 & 63 \\ 28 & 73 \\ 15 & 38 \\ 12 & 29 \\ 5 & 14 \\ 3 & 12 \\ 0 & 2 \\ 208 & 423 \end{array}$.476 7 .384 14 .395 5 .414 5 .357 2 .250 1 .000 0 .492 44 1	$\begin{array}{cccccccccccccccccccccccccccccccccccc$	$\begin{array}{cccccccccccccccccccccccccccccccccccc$	OFF DEF TOT 15 63 78 4 30 34 5 14 19 1 13 14 6 13 19 1 11 12 1 6 78 3 9 12 37 166 203 56 174 230	$\begin{array}{cccccccccccccccccccccccccccccccccccc$

					2023-24	PLAYOF	F TEAM L	EADERS										
	DOU	BLE-FIG	URE PO	INTS	DOUBLE-	FIGURES	DOUBLE-	TRIPLE-		TEAM	TEAM LEADER (tied for team lead)							
	10-19	20-29	30-39	40+	10+ REB 10+ AST DO		DOUBLES	DOUBLES	PTS REB		AST	STL	BLK	MIN				
Christie																		
Davis	1	1	3		5		5		3	5	1 (1)		3 (2)	4				
Dinwiddie												1 (1)						
Hachimura	1																	
Hayes																		
Hood-Schifino	1	1																
James		3	2			2	2		2		4	3 (1)	3 (2)	1				
Lewis																		
Mays																		
Prince	1																	
Reaves	2	2								İ	1 (1)	1	1 (1)					
Reddish	1	1																
Russell	2	2	1							İ		1	1 (1)					
Vanderbilt		1																
Vincent		1																
Wood																		

14	COLIN CASTLETON (Two-Way Contract)										C • 6-11 • 231 • FLORIDA • 5/25/00 • 1ST SEASON									
	DATE	OPPONENT	W/L	MIN	FG	FGA	3FG	3FGA	FT	FTA	OR	DR	тот	A	PF	ST	то	BS	+/-	PTS
LAST FIVE	4/20 4/22	at Denver at Denver	L	Inelig Inelig																
GAMES	4/25 4/27 4/29	vs. Denver vs. Denver at Denver	L W	Inelig Inelig Inelig	gible															
	4/29	at Deriver	L	meng	elai															

2024 NBA Playoffs: Ineligible for postseason

2023-24

Appeared in 16 games, averaging 1.5 points in 3.7 minutes ... Made his NBA debut on 11/4 at ORL ... Scored a career-high 6 points on 3-3 field goal shooting on 12/15 at SAS ... Missed 12 games with a right wrist fracture (2/29-3/26) ... DNP-CD eight times (10/26, 10/30-11/1, 11/6, 12/13, 2/22, 4/12) ... Missed 43 games (10/24, 10/29, 11/10-11/29, 12/2, 12/12, 12/18-1/11, 1/15-1/19, 1/23-2/9, 2/25-2/28) due to G League Two-Way ... Inactive three times (12/5-12/7, 2/22)

CAREER:

- Signed a two-way contract with the Lakers on July 3, 2023
- Appeared in 122 collegiate games across five seasons with Florida (2020-23) and Michigan (2018-20)
- Averaged 10.4 points, 5.6 rebounds, 1.2 assists and 1.7 blocks in college

PTS6 at SAS (12/15) FG3 at SAS (12/15) 3FGN/A FT2, three times, last vs. MIN (4/7) OR2 at HOU (11/8) DR2 at OKC (11/30) TOT3 at OKC (11/30)

AST2 at HOU (11/8) STL.....1, twice, last vs. GSW (4/9)

BLKN/A

MIN......14 at HOU (11/8)

CAREER HIGHS

10	MAX C	HRISTIE					G	• 6-5	5 • 1	90 •	MIC	HIG	AN S	TAT	Έ•	2/10	/03	• 2N	D SE	ASON
	DATE	OPPONENT	W/L	MIN	FG	FGA	3FG	3FGA	FT	FTA	OR	DR	тот	Α	PF	ST	то	BS	+/-	PTS
LAST	4/20 4/22	at Denver at Denver	L	DNP - DNP -																
FIVE GAMES	4/25 4/27	vs. Denver vs. Denver	L W	DNP - DNP -																
	4/29	at Denver	L	DNP -	CD															

2024 NBA Playoffs: DNP - CD five times (4/20-4/29)

2023-24

Appeared in 67 games (seven starts), averaging 4.2 points and 2.1 rebounds in 14.1 minutes ... Scored in double figures seven times ... Led the team in rebounding once, steals six times and blocks five times ... Tied his career high with 14 points twice this season, including a performance of 5-12 FG and 2-2 FT to go with five rebounds on 1/3 vs. MIA ... Tallied a career-high six assists on 2/22 at GSW ... Had a career-high two blocks on 12/28 vs. CHA ... DNP-CD 12 times (10/26-10/30, 11/10, 11/19, 12/18, 12/21-12/25, 12/30, 3/2, 4/12) ... Missed three games due to a right ankle sprain (2/9-2/14) ... **Play-In:** DNP-CD

CAREER:

- Named to the NBA 2K24 All-Summer League Second Team
- Drafted by the Lakers with the 35th overall pick in the 2022 NBA Draft
- In his one year at Michigan State, he appeared in 35 games (35 starts),
- averaging 9.3 points, 3.5 rebounds and 1.5 assists
- Big Ten All-Freshman honoree (2022)

2024 PLAYOFF HIGHS	I	PLAYOFF CAREER HIGHS
N/A	PTS	
N/A	FG	
N/A	3FG	1 vs. MEM (4/28/23)
N/A	FT	
N/A	OR	1 vs. DEN (5/20/23)
N/A	DR	
N/A	TOT	
N/A	AST	
N/A	STL	N/A
N/A	BLK	1 vs. MEM (4/28/23)
N/A	MIN	.9, twice, last at GSW (5/4/23)

ANTHONY DAVIS

F • 6-10 • 253 • KENTUCKY • 3/11/93 • 12TH SEASON

	DATE	OPPONENT	W/L	MIN	FG	FGA	3FG	3FGA	FT	FTA	OR	DR	тот	A	PF	ST	то	BS	+/-	PTS
LAST	4/20	at Denver	L	44:30	12	23	0	4	8	9	3	11	14	5	3	0	2	4	-12	32
FIVE	4/22	at Denver	L	39:01	14	19	0	1	4	4	1	10	11	2	5	1	4	1	0	32
	4/25	vs. Denver	L	42:37	14	23	0	0	5	7	5	10	15	3	5	1	2	0	-4	33
GAMES	4/27	vs. Denver	W	41:38	11	17	0	0	3	4	3	20	23	6	4	0	1	1	11	25
	4/29	at Denver	L	40:10	8	11	0	0	1	2	3	12	15	4	2	0	2	2	-4	17

2024 NBA Playoffs: Appeared in five games (five starts), averaging 27.8 points, 15.6 rebounds, 4.0

assists and 1.6 blocks in 41.6 minutes ... Led the team in scoring three times, rebounds five times, assists once and blocks three times ... Scored in double figures five times, including four games with 20+ points

Tied a postseason career-high in rebounds on 4/27 with 23

and three games with 30+ points ... Tallied five double-doubles ... Recorded double-digit rebounds five times ... Totaled 33 points (14-23 FG), 15 rebounds, three assists and one steal in 43 minutes on 4/25, marking the sixth time he has scored 30+ points and grabbed 15+ rebounds in a postseason game ...



PLAYOFF CAREER HIGHS
PTS
BLK7 at MEM (4/16/23) MIN46, twice, last at GSW (5/8/18)

2023-24

3

Appeared in 76 games (76 starts), averaging 24.7 points, 12.6 rebounds, 3.5 assists, 1.2 steals and 2.3 blocks in 35.5 minutes ... Led the team in scoring 32 times, rebounds 65 times, assists four times, steals 26 times and blocks 60 times ... Scored in double figures 72 times, including 58 games with 20+ points, 21 games with 30+ points and three games with 40+ points ... Tallied 63 double-doubles, including two triple-doubles ... Recorded double-digit rebounds 63 times, including two games with 20+ rebounds ... Had double-digit assists twice ... Tallied 27 points, a season-high 25 rebounds, including a career-high-tying 10 offensive rebounds, five assists, a career-high seven steals and three blocks on 3/10 vs. MIN ... Dropped a season-high 41 points (13-17 FG, 2-2 3FG, 13-14 FT) to go with 11 rebounds, six assists and one block in 40 minutes in a home victory vs. TOR (1/9) ... Scored a then-season-high 40 points (15-26 FG, 2-4 3FG, 8-10 FT) to go with 13 rebounds, four assists and one block on Christmas Day vs. Boston ... Had 37 points (15-21 FG, 1-2 3FG, 6-10 FT) to go with 11 rebounds and two blocks in 37 minutes at Dallas on 12/12 ... Tied his then-season-high the next day (12/13) at San Antonio with 37 points on 13-23 field goal shooting, including 2-3 from 3-point range and 9-12 from the line ... Named NBA Western Conference Player of the Week on March 25 ... Missed two games due to left adductor/hip spasm (11/8, 12/15), two games due to bilateral Achilles tendinopathy & left hip spasm (1/30-2/1), one game due to left knee hyperextension (3/27) and one game due to a headache; nausea (4/9) ... **Play-In:** 20 points (6-16 FG, 8-10 FT), 15 rebounds, one steal and three blocks in 40 minutes at New Orleans

CAREER:

• Signed a contract extension with Los Angeles on Aug. 6, 2023

One-time NBA Champion (2020)

- Four-time All-NBA First Team selection and nine-time NBA All-Star
- Four-time All-Defensive Team selection (two First Team honors)

26	SPENCE	ER DINWIDDIE							G•6	ò-5 ∙	215	• C	OLOR	RAD	0•	4/6/	93•	10T	H SE	ASON
	DATE	OPPONENT	W/L	MIN	FG	FGA	3FG	3FGA	FT	FTA	OR	DR	τοτ	Α	PF	ST	το	BS	+/-	PTS
LAST	4/20	at Denver	L	13:07	0	0	0	0	0	0	0	2	2	1	1	0	0	0	-12	0
FIVE	4/22	at Denver	L	10:07	0	1	0	0	0	0	0	0	0	1	2	2	1	0	-9	0
	4/25	vs. Denver	L	21:49	3	8	0	3	2	2	0	2	2	3	0	0	0	0	3	8
GAMES	4/27	vs. Denver	W	14:13	0	1	0	1	1	2	0	2	2	0	3	0	0	0	4	1
	4/29	at Denver	L	13:43	2	4	2	4	0	2	1	0	1	3	1	0	0	1	-5	6

2024 NBA Playoffs: Appeared in five games, averaging 3.0 points, 1.4 rebounds and 1.6 assists in 14.6 minutes ... Led the team in steals once

2023-24

(Los Angeles) Appeared in 28 games (four starts), averaging 6.8 points, 1.7 rebounds and 2.4 assists in 24.2 minutes ... Led the team in steals five times ... Led team in blocks three times ... Scored in double figures six times, including one game with 20+ points ... Scored a Lakers season-high 26 points on 8-11 FG shooting to go with two rebounds, five assists, one steal and two blocks in a home win vs. IND on 3/24 ... (Brooklyn Nets): Appeared in 48 games (all starts), posting averages of 12.6 points, 3.3 rebounds and 6.0 assists in 30.7 minutes ... Scored a season-high 29 points with 10 made field goals on 11/14 vs. ORL ... Inactive twice (11/1, 12/27) ... Play-In: Two rebounds and one assist in five minutes at New Orleans

2024 PLAYOFF HIGHS		PLAYOFF CAREER HIGHS
8 vs. DEN (4/25)	PTS	
3 vs. DEN (4/25)	FG	11 at PHX (5/15/22)
2 at DEN (4/29)	3FG	.5, 3 times, last at GSW (5/26/22)
		10 vs. GSW (5/22/22)
1 at DEN (4/29)	OR	2, twice, last at UTA (4/23/22)
2, twice, last vs. DEN (4/25)	DR	
2, 3 times, last vs. DEN (4/27)	TOT	
3, twice, last at DEN (4/29)	AST	8, twice, last vs. GSW (5/24/22)
2 at DEN (4/22)	STL	
1 at DEN (4/29)	BLK	
22 vs. DEN (4/25)	MIN	42 vs. PHI (4/20/23)

CAREER:

• In 514 career NBA games (311 starts) prior to LA across nine-plus seasons with Brooklyn (2022-24, 2016-21), Dallas (2022-23), Washington (2021-22) and Detroit (2014-16), the 30-year-old owned career averages of 13.6 points, 3.1 rebounds and 5.3 assists in 28.0 minutes

• Has competed in 28 career NBA Playoff contests (seven starts) with the Nets (2023, 2019), Mavericks (2022) and Pistons (2016), averaging 14.1 points, 2.5 rebounds and 3.6 assists in 28.3 minutes while shooting 42.5 percent from the field, 40.6 percent from 3-point range and 77.7 percent from the foul line

• Originally selected with the 38th overall pick in the 2014 NBA Draft by the Detroit Pistons following three collegiate seasons (2011-14) at the University of Colorado

• A graduate of Los Angeles' William Howard Taft High School, Dinwiddie was named the John R. Wooden California High School Player of the Year in 2011

20	HARR	RRY GILES III (Two-Way Contract)								F/C • 6-10 • 240 • DUKE • 4/22/98 • 4TH SEASON									
	DATE	OPPONENT	W/L	MIN F	FGA	3FG	3FGA	FT	FTA	OR	DR	тот	Α	PF	ST	то	BS	+/-	PTS
LACT	4/20	at Denver	L	Ineligible															
LAST	4/22	at Denver	L	Ineligible															
FIVE	4/25	vs. Denver	L	Ineligible															
GAMES	4/27	vs. Denver	W	Ineligible															
	4/29	at Denver	L	Ineligible															

2024 NBA Plavoffs: Ineligible for postseason

RUI HACHIMURA

2023-24

(Los Angeles) Appeared in seven games, averaging 2.7 minutes ... Led team in steals once ... DNP-CD six times (3/8, 3/16, 3/22-3/26, 4/12) ... Inactive seven times (3/29-4/9)... **(Brooklyn Nets):** Appeared in 16 games this season for Brooklyn, averaging 3.4 points and 1.6 rebounds in 5.1 minutes per game

CAREER:

• Signed a Two-Way contract with the Lakers on March 2, 2024

• Selected 20th overall by Portland in the 2017 NBA Draft before being traded to Sacramento on draft night; signed as a free agent with Brooklyn on 9/6/23

• Over three seasons with the Kings (2018-20) and Trail Blazers (2020-21), averaged 5.9 points, 3.8 rebounds and 1.2 assists in 12.9 minutes over 142 contests (17 starts)

• Appeared in the postseason with Portland during a 2021 first round matchup against Denver

• A Winston-Salem, N.C., native, spent one season (2016-17) at Duke University where he appeared in 26 games (six starts) and helped lead the Blue Devils to an ACC Tournament Championship

2023-24 HIGHS		CAREER HIGHS
11 at DEN (12/14)	PTS	
4, twice, last at DEN (12/14)	FG	10 vs. ATL (1/30/19)
1, 3 times, last at PHI (2/3)	3FG	
3 at DEN (12/14)	FT	5, 5 times, last at ORL (8/2/20)
3 at DEN (12/14)	OR	5 at PHI (2/4/21)
3 at DEN (12/14)	DR	
6 at DEN (12/14)	TOT	12, twice, last at LAC (2/22/20)
		6, twice, last at CHI (1/24/20)
1 at DEN (12/14)	STL	
1, 3 times, last at NOP (1/2)	BLK	3, twice, last vs. CHI (3/17/19)
15 at DEN (12/14)	MIN	

F • 6-8 • 230 • GONZAGA • 2/8/98 • 5TH S	SEASON
--	--------

	DATE	OPPONENT	W/L	MIN	FG	FGA	3FG	3FGA	FT	FTA	OR	DR	тот	Α	PF	ST	то	BS	+/-	PTS
LACT	4/20	at Denver	L	31:05	2	4	1	2	2	2	0	3	3	1	1	0	1	0	-10	7
LAST	4/22	at Denver	L	37:48	1	7	0	2	1	2	0	5	5	0	2	0	0	0	-7	3
FIVE	4/25	vs. Denver	L	27:53	2	4	1	2	0	2	0	2	2	1	2	0	1	0	-12	5
GAMES	4/27	vs. Denver	W	21:33	4	8	1	3	0	0	2	2	4	1	3	0	0	0	13	9
	4/29	at Denver	L	34:10	6	15	2	5	1	2	4	1	5	1	0	0	0	0	-8	15

2024 NBA Playoffs: Appeared in five games (five starts), averaging 7.8 points and 3.8 rebounds in 30.5 minutes ... Recorded a postseason high 15 points (6-15 FG, 2-5 3FG) to go along with five rebounds and one assist in 34 minutes on 4/29

2023-24

28

Has appeared in 68 games (38 starts), averaging 13.6 points, 4.3 rebounds and 1.2 assists in 26.8 minutes ... Scored in double figures 45 times, including 13 games with 20+ points and three games with 30+ points ... Led the team in scoring four times, rebounds twice, steals seven times and blocks six times ... Recorded three double-doubles ... Tallied 10+ rebounds in three games ... Dropped a career-high 36 points (13-19 FG, 6-8 3FG, 4-5 FT) to go with two rebounds, one assist and one block in 34 minutes at Utah on 2/14 ... Had a career-high four

2024 PLAYOFF HIGHS	P	LAYOFF CAREER HIGHS
15 at DEN (4/29)	PTS	
6 at DEN (4/29)	FG	
2 at DEN (4/29)	3FG	5 at MEM (4/16/23)
2 at DEN (4/20)	FT	5 vs. GSW (5/12/23)
4 at DEN (4/29)	OR	
5 at DEN (4/22)	DR	12 vs. PHI (5/31/21)
5, twice, last at DEN (4/29)	TOT	13 vs. PHI (5/31/21
1, 4 times, last at DEN (4/29)	AST 2, 3	3 times, last at MEM (4/19/23)
N/A	STL . 1, 10	times, last vs. DEN (5/20/23)
N/A	BLK	2 vs. GSW (5/12/23)
38 at DEN (4/22)	MIN	46 at PHI (6/2/21)

steals on 11/10 at PHX ... Missed one game to due a left eye contusion (10/30), three games due to concussion protocol (11/1-11/6), four games due to a nasal fracture (11/25-11/30) and five games due to a left calf strain (1/3-1/11) ... DNP-CD once (12/2) ... **Play-In:** 13 points (5-6 FG, 2-2 3FG), one rebound, one assist and one steal in 33 minutes at New Orleans

CAREER:

• Re-signed with the Lakers on July 6, 2023

• Originally acquired by Los Angeles on Jan. 23, 2023 via trade from Washington in exchange for Kendrick Nunn and three second-round picks

• Has appeared in 278 career games (166 starts) with Los Angeles and Washington

• Named 2019 West Coast Conference Player of the Year at Gonzaga, averaging 19.7 points and 6.5 rebounds during his junior season

11	JAXSO	N HAYES								C •7	7-0	• 217	/ • TE	XA	s • !	5/23	/00	• 5T	H SE	ASON
	DATE	OPPONENT	W/L	MIN	FG	FGA	3FG	3FGA	FT	FTA	OR	DR	тот	Α	PF	ST	то	BS	+/-	PTS
LACT	4/20	at Denver	L	04:23	0	0	0	0	0	0	0	3	3	0	2	0	0	0	2	0
LAST	4/22	at Denver	L	06:18	0	0	0	0	0	0	1	0	1	0	2	0	0	0	-1	0
FIVE	4/25	vs. Denver	L	DNP -	CD															
GAMES	4/27	vs. Denver	W	06:22	0	2	0	0	0	0	1	2	3	1	1	0	0	0	0	0
	4/29	at Denver	L	06:47	0	0	0	0	1	2	1	4	5	0	2	0	2	0	6	1

2024 NBA Playoffs: Appeared in four games, averaging 3.0 rebounds in 6.0 minutes ... DNP-CD once (4/25)

<u>2023-24</u>

Appeared in 70 games (five starts), averaging 4.3 points and 3.0 rebounds in 12.5 minutes ... Scored in double figures nines times ... Recorded two double-doubles ... Posted 10+ rebounds three times ... Led the team in rebounds four times, steals seven times and blocks eight times ... Tallied a career-high five steals on 4/7 vs. MIN ... Missed two games due to a left ankle sprain (11/6-11/8), one game due to left elbow soreness (11/30) and one game due to a left calf contusion (3/31) ... DNP-CD eight times (12/30, 1/5-1/9, 1/13-1/15, 1/25-1/27) ... **Play-In:** Two points (1-1 FG) and one rebound in eight minutes at New Orleans

2024 PLAYOFF HIGHS		PLAYOFF CAREER HIGHS
1 at DEN (4/29)	PTS	9 at PHX (4/19/22)
N/A	FG	4, twice, last vs. PHX (4/28/22)
N/A	3FG	N/A
1 at DEN (4/29)	FT	2, 3 times, last at PHX (4/26/22)
1, 3 times, last at DEN (4/29)	OR	
4 at DEN (4/29)	DR	6 vs. PHX (4/22/22)
5 at DEN (4/29)	TOT	6 vs. PHX (4/22/22)
1 vs. DEN (4/27)	AST	
N/A	STL	N/A

CAREER:

• Signed with the Lakers on July 6, 2022

• Drafted by the Atlanta Hawks with the 8th overall pick in the 2019 NBA Draft and traded to the Pelicans on July 6, 2019

• Appeared in 242 career games (47 starts) across four seasons with the New Orleans Pelicans

• Averaged 10.0 points, 5.0 rebounds and 2.2 blocks in 32 games (all starts) at the University of Texas, earning All-Big 12 Team honors, Big 12 All-Defense Team, Big 12 All-Freshman Team and Big 12 Rookie of the Year

0	JALEN	HOOD-SCHI	FINO						G	• 6	-6• :	215	• INC	DIAN	NA •	6/1	9/03	• 15	T SE	ASON
	DATE	OPPONENT	W/L	MIN	FG	FGA	3FG	3FGA	FT	FTA	OR	DR	τοτ	Α	PF	ST	то	BS	+/-	PTS
LACT	4/20	at Denver	L	Inactiv	ve - lu	mbar c	lisc su	rgery												
LAST	4/22	at Denver	L	Inacti	ve - lu	mbar o	disc su	rgery												
FIVE	4/25	vs. Denver	L	Inacti	ve - lu	mbar o	disc su	rgery												
GAMES	4/27	vs. Dener	W	Inactiv	ve - lu	mbar c	lisc su	rgery												
	4/29	at Dener	L	Inacti	ve - lu	mbar o	disc su	rgery												

2024 NBA Playoffs: Missed five games due to lumbar disc surgery (4/20-4/29)

<u>2023-24</u>

Appeared in 21 games, averaging 1.6 points in 5.2 minutes ... Made his season debut on 11/27 at PHI ... Scored in double figures once ... Led the team in blocks once ... Missed 13 games (10/24-11/17) due to a right patella contusion, six games due to low back spasm (12/12-12/21) and 13 games due to lumbar disc surgery (3/22-4/14) ... DND (right patella contusion) two times (11/19-11/21) ... Missed nine games due to G League Assignment (1/15-1/17, 2/14, 2/25-3/2, 3/13-3/18) ... DNP-CD 17 times (11/22-11/25, 12/5, 12/23-12/25, 12/30, 1/5-1/9, 1/13, 1/25-1/27, 2/3-2/8, 3/8-3/10) ... **Play-In:** Inactive - lumbar disc surgery

CAREER:

Drafted by the Lakers with the 17th overall pick in the 2023 NBA Draft

• Appeared in 32 games (32 starts) in one season at the University of Indiana, averaging 13.5 points, 4.1 rebounds and 3.7 assists and earning 2022-23 All-Big Ten, Big Ten All-Freshman and 2022-23 Big Ten Rookie of the Year honors

PLAYOFF CAREER HIGHS

PTS N/A FG N/A 3FG N/A FT N/A OR N/A DR N/A TOT N/A STL N/A STL N/A MIN N/A

23 LEBRON JAMES

F • 6-9 • 250 • ST. VINCENT-ST. MARY (OH) • 12/30/84 • 21ST SEASON

	DATE	OPPONENT	W/L	MIN	FG	FGA	3FG	3FGA	FT	FTA	OR	DR	тот	Α	PF	ST	то	BS	+/-	PTS
LAST	4/20	at Denver	L	40:45	10	16	3	5	4	5	2	4	6	8	1	1	7	1	-9	27
	4/22	at Denver	L	38:03	9	19	3	6	5	7	0	8	8	12	3	2	2	2	2	26
FIVE	4/25	vs. Denver	L	42:09	12	20	1	6	1	2	0	6	6	9	3	2	3	1	-8	26
GAMES	4/27	vs. Denver	W	38:50	14	23	0	2	2	2	1	4	5	4	0	3	6	1	1	30
	4/29	at Denver	L	44:05	11	21	3	7	5	7	1	8	9	11	4	4	1	0	3	30

2024 NBA Playoffs: Appeared in five games (five starts), averaging 27.8 points, 6.8 rebounds, 8.8

assists, 2.4 steals and 1.0 blocks in 40.8 minutes ... Scored in double figures five times, including five games with 20+ points and two games with 30+ points. Led the team in points twice, assists four



2024 PLAYOFF HIGHS		PLAYOFF CAREER HIGHS
14 vs. DEN (4/27) 3, 3 times, last at DEN (4/29) 5, twice, last at DEN (4/29) 2 at DEN (4/20) 8, twice, last at DEN (4/29) 9 at DEN (4/29) 12 at DEN (4/22) 4 at DEN (4/22) 2 at DEN (4/22)	FG 3FG FTOR DR TOT AST STL BLK	

points ... Led the team in points twice, assists four times, steals three times and blocks three times ... Recorded two double-doubles ... Recorded double-digit assists twice ... Scored a postseason-high 30 points (14-23 FG, 2-2 FT) to go along with five rebounds, four assists, three steals and one block in 39 minutes on 4/27 ... Tied his postseason-high with 30 points (11-21 FG, 3-7 3FG) to go with nine rebounds, 11 assists and four steals in

2023-24

44 minutes on 4/29

Appeared in 71 games (71 starts), averaging 25.7 points, 7.3 rebounds, 8.3 assists and 1.2 steals in 35.3 minutes ... Led the team in scoring 31 times, rebounds 11 times, assists 45 times, steals 21 times and blocks 11 times ... Scored in double figures 71 times, including 58 games with 20+ points, 21 games with 30+ points and three games with 40+ points ... Holds an NBA-record double-digit scoring streak that stands at 1,222 regular season games ... Recorded 26 double-doubles, including five triple-doubles ... Tallied 10+ rebounds in 12 games and 10+ assists in 17 games ... Scored a season-high 40 points (13-20 FG, 5-5 3FG, 9-9 FT) to go with seven rebounds, seven assists, two steals and two blocks in 37 minutes on 12/23 at OKC ... Tallied his third triple-double of the season on 1/27 at GSW with 36 points (14-25 FG, 2-4 3FG, 6-6 FT), 20 rebounds and 12 assists, becoming the oldest player in NBA history to have 30 points and 20 rebounds in a game ... With a triple-double on 11/15 vs. SAC, James passed Jason Kidd for fifth most triple-doubles in NBA history (108) ... James became the only player to record a triple-double in their 21st season in NBA history ... With the game on 10/30 vs. Orlando, James moved to 8th place in the NBA's all-time regular season games played list with 1,425 ... Missed two games with a left calf contusion (11/12, 12/13), one game due to flu-like symptoms (4/7) and eight games with left ankle peroneal tendinopathy (12/21, 1/13, 1/23, 2/1, 2/14-2/22, 3/8, 3/26) ... **Play-In:** 23 points (6-20 FG, 10-10 FT), nine rebounds, nine assists, three steals and two blocks in 41 minutes at New Orleans

CAREER:

• NBA's all-time leading scorer

- Four-time NBA Champion and NBA Finals MVP (2012, 2013, 2016, 2020)
- Four-time NBA Most Valuable Player (2009, 2010, 2012, 2013)
- Named to the NBA's 75th Anniversary Team
- 18-time All-NBA honoree, including 13 First Team selections
- 20-time NBA All-Star and 3-time All-Star Game MVP

21	MAXW	ELL LEWIS						l	• 6	-7•:	205	• Pl	PPE	RDI	NE •	7/2	7/02	• 15	TSE	ASON
	DATE	OPPONENT	W/L	MIN	FG	FGA	3FG	3FGA	FT	FTA	OR	DR	тот	Α	PF	ST	то	BS	+/-	PTS
LAST	4/20	at Denver	L	DNP	- CD															
FIVE	4/22	at Denver	L	DNP	- CD															
	4/25	vs. Denver	L	DNP	- CD															
GAMES	4/27	vs. Denver	W	DNP ·	- CD															
	4/29	at Denver	L	DNP	- CD															

2024 NBA Playoffs: DNP - CD five times (4/20-4/29)

<u> 2023-24</u>

Appeared in 34 games, averaging 3.0 minutes per game ... Made his NBA debut on 10/24 at DEN ... Led the team in steals once ... DNP-CD 26 times (10/26, 10/29-11/1, 11/6, 11/10-11/12, 11/22-11/25, 12/5, 12/18, 12/21-12/25, 1/5-1/9, 1/27, 2/3-2/9, 3/8, 3/16, 3/24-3/26, 4/12) ... Missed one game due to left knee soreness (1/11) ... Missed one game due to a non-COVID illness (1/25) ... Missed 19 games due to G League Assignment (11/19-11/21 12/12-12/15, 12/28-1/3, 1/13-1/17, 2/14-2/22, 2/25-3/2, 3/22) ... **Play-In:** DNP-CD

CAREER:

- Acquired by the Lakers as part of a four-team trade on June 22, 2023, after being drafted by the Denver Nuggets with the 40th overall pick in the 2023 NBA Draft
- Appeared in 52 games across two seasons at Pepperdine (2021-23)
- Averaged 14.6 points, 4.7 rebounds and 2.2 assists in 26.6 minutes in college

PLAYOFF CAREER HIGHS

PTS	
FG	
3FG	
FT	
OR	· · · · · · · · · · · · · · · · · · ·
DR	,
ТОТ	
AST	
STL	
BLK	
MIN	N/A

4	SKYLA	R MAYS (Two	-Way Co	ntract)							3 • 6	6-4	205	• L	SU ·	9/5	5/97	• 4T	H SE	ASON
	DATE	OPPONENT	W/L	MIN	FG	FGA	3FG	3FGA	FT	FTA	OR	DR	тот	A	PF	ST	ΤΟ	BS	+/-	PTS
LAST	4/20	at Denver	L	Ineligik	ole															
	4/22	at Denver	L	Ineligik	ole															
FIVE	4/25	vs. Denver	L	Ineligit	ole															
GAMES	4/27	vs. Denver	W	Ineligik	ole															
	4/29	at Denver	L	Ineligik	ble															

2024 NBA Playoffs: Ineligible for postseason

<u>2023-24</u>

(Los Angeles Lakers): Appeared in 17 games, averaging 1.3 points in 4.8 minutes ... Scored in double figures once ... Led the team in steals once and blocks once ... DNP-CD nine times (1/9, 1/15, 2/5, 2/28-2/19, 3/2, 3/8, 3/16, 3/22, 4/12) ... Missed one game due to G League Two-Way (1/23) ... Inactive 16 times (1/19-1/21, 1/25-1/29, 2/3, 2/13, 2/23, 3/4-3/6, 3/26, 3/29-4/6) ... (Portland Trail Blazers): Appeared in 21 games (five starts), averaging 6.3 points, 1.8 rebounds and 3.6 assists in 17.0 minutes ... Scored in double figures six times ... Had 10+ assists three times ... Recorded two double-doubles ... Posted 15 points and a career-high tying 12 assists at the Lakers on Nov. 12, marking the first time he has recorded consecutive double-doubles in his career after finishing with 18 points and 11 rebounds at Sacramento on Nov. 8

2023-24 HIGHS		CAREER HIGHS
		24 at MEM (4/4/23)
8 at SAC (11/8)	FG	
3 vs. LAL (11/17)	3FG	4, 3 times, last at MEM (4/4/23)
3 vs. CLE (11/15)	FT	5 vs. GSW (4/9/23)
		4 at PHI (12/23/21)
5 at UTA (11/14)	DR	7, twice, last at MEM (4/4/23)
5, 3 times, last at DAL (1/3)	TOT	11 at PHI (12/23/21)
12 at LAL (11/12)	AST	12, twice, last at LAL (11/12/23)
2, 5 times, last vs. ATL (3/18)	STL	3 vs. GSW (4/9/23)
2 at UTA (11/14)	BLK	2, twice, last at UTA (11/14/23)
37 at SAC (11/8)	MIN	41 vs. GSW (4/9/23)

CAREER:

• Signed a Two-Way contract with the Lakers on Jan. 8, 2024

• In three-plus campaigns prior to LA with Portland (2022-24) and Atlanta (2020-22), the Louisiana native played in 88 career NBA contests (16 starts) and averaged 4.9 points, 1.3 rebounds and 2.0 assists in 11.8 minutes

• Competing in the NBA G League with Mexico City (2022-23), Delaware (2022-23) and College Park (2021-22), Mays owns career averages of 14.4 points, 3.8 rebounds and 5.1 assists in 27.8 minutes per game in 30 total contests (15 starts)

• 50th overall pick in the 2020 NBA Draft by the Hawks following four collegiate seasons (2016-20) at LSU, where he was named First-Team All-SEC as a senior and Second-Team All-SEC as a junior with the Tigers

12	TAURE	AN PRINCE							F	• 6-	6 • 2	216	• BA\	(LO	R • 3	8/22	/94	• 8TI	H SE	ASON
	DATE	OPPONENT	W/L	MIN	FG	FGA	3FG	3FGA	FT	FTA	OR	DR	тот	Α	PF	ST	то	BS	+/-	PTS
LACT	4/20	at Denver	L	20:25	4	7	1	3	2	2	0	4	4	0	0	0	0	1	0	11
LAST	4/22	at Denver	L	21:38	2	3	2	3	0	0	0	3	3	0	2	0	0	0	2	6
FIVE	4/25	vs. Denver	L	20:10	3	7	1	4	0	0	1	0	1	2	1	0	0	0	-4	7
GAMES	4/27	vs. Denver	W	29:29	3	7	1	4	2	2	0	3	3	1	4	1	1	0	4	9
	4/29	at Denver	L	19:11	0	5	0	3	4	4	0	1	1	0	2	0	0	1	-5	4

2024 NBA Playoffs: Appeared in five games, averaging 7.4 points and 2.4 rebounds in 22.2 minutes ... Scored in double figures once

2023-24

Appeared in 78 games (49 starts), averaging 8.9 points, 2.9 rebounds and 1.5 assists in 27.0 minutes ... Scored in double figures 33 times, including one game with 20+ points ... Led the team in steals eight times and blocks 10 times ... Played a career-high 41 minutes on 10/29 at Sacramento ... Missed two games due to left patellar tendonitis (11/1-11/4), one game due to left knee soreness (1/21) and one game due to personal reasons (3/22) ... **Play-In:** Six points (2-7 FG), four rebounds, one steal and one block in 22 minutes at New Orleans ...

2024 PLAYOFF HIGHS	PLAYOFF CAREER HIGHS
11 at DEN (4/20)	PTS
4 at DEN (4/20)	FG
2 at DEN (4/22)	
4 at DEN (4/29)	FT 4, twice, last at DEN (4/29/24)
1 vs. DEN (4/25)	OR 2, 3 times. last vs. DEN (4/23/23)
	DRDR
4 at DEN (4/20)	
	AST 6 at WAS (4/26/17)
1 vs. DEN (4/27)	STL 2, twice, last at DEN (4/25/23)
1, twice, last at DEN (4/29)	BLK 1, 4 times, last at DEN (4/29/24)
29 vs. DEN (4/27)	MIN

CAREER:

• Signed with the Lakers on July 6, 2023

• Has appeared in 502 career games (273 starts) with LA, Atlanta, Brooklyn, Cleveland & Minnesota

Selected by the Atlanta Hawks with the 12th pick in the 2016 NBA Draft out of Baylor

• Appeared in 129 career games (42 starts) at Baylor, earning All-Big 12 Team honors twice and the Big 12 6th Man of the Year Award for the 2014-15 season

• Averaged 10.2 points, 4.2 rebounds and 1.1 assists in four collegiate seasons

15	AUSTI	N REAVES						G	• 6-	5•2	06	• OK	LAH	ОМ	A۰	5/29	/98	• 3R	D SE	ASON
	DATE	OPPONENT	W/L	MIN	FG	FGA	3FG	3FGA	FT	FTA	OR	DR	τοτ	Α	PF	ST	то	BS	+/-	PTS
LACT	4/20	at Denver	L	36:58	5	9	2	6	1	1	0	4	4	3	1	0	0	1	-12	13
LAST	4/22	at Denver	L	32:58	4	11	1	5	0	0	2	4	6	2	2	0	2	0	5	9
FIVE	4/25	vs. Denver	L	40:50	8	17	2	5	4	4	2	3	5	3	3	4	0	0	-4	22
GAMES	4/27	vs. Denver	W	29:31	7	15	1	6	6	6	0	1	1	6	2	0	1	0	1	21
	4/29	at Denver	L	33:50	6	11	1	4	6	8	1	2	3	4	0	3	1	2	1	19

2024 NBA Playoffs: Appeared in five games (five starts), averaging 16.8 points, 3.8 rebounds, 3.6 assists and 1.4 steals in 34.8 minutes ... Scored in double figures four times, including two games with 20+ points ... Led the team in assists once, blocks once and steals once ... Set a new postseason career-high in steals with four on 4/25 ... Tied a postseason career-high in blocks on 4/29 with two

2024 PLAYOFF HIGHS PLAYOFF CAREER HIGHS 22 vs. DEN (4/25) PTS 23, 5 times, last vs. DEN (5/20/23) 8 vs. DEN (4/25) FG 8, twice, last at DEN (5/18/23) 2, twice, last vs. DEN (4/25) 6, twice, last at DEN (4/29) 7, twice, last at DEN (4/25) 7, twice, last at DEN (4/25) 8, twice, last at DEN (4/25) 9, twice, last vs. DEN (4/25) 9, twice, last at DEN (4/25) 9, twice, last at DEN (4/25) 9, twice, last at DEN (4/22) 9, twice, last at DEN (4/25) <tr

2023-24

Appeared in 82 games (57 starts), averaging 15.9 points, 4.3 rebounds and 5.5 assists in 32.1 minutes ... Scored in double figures 68 times, including 21 games with 20+ points and one game with 30+ points ... Recorded nine double-doubles, including one triple-double, five games of 10+ rebounds and six games with 10+ asssists ... Led the team in points three times, rebounds six times,

assists 15 times, steals nine times and blocks five times ... Scored a season-high 32 points (10-18 FG, 7-19 3FG, 5-7 FT) to go with two rebounds and three assists in 35 minutes in a win at BOS on 2/1 ... Dished out a career-high 14 assists on 3/2 vs. DEN ... Dropped a then-season-high 28 points (10-19 FG, 3-8 3FG, 5-7 FT) to go with six assists and two steals in 32 minutes at ATL on 1/30 ... Did not miss a game in the regular season, becoming the first Lakears player since Kentavious Caldwell-Pope to play in all 82 games ... **Play-In:** 16 points (5-11 FG, 2-5 3FG, 4-4 FT), five rebounds and six assists in 36 minutes at New Orleans

CAREER:

• Re-signed with the Lakers on July 6, 2023

• Played in eight games for Team USA during the FIBA Men's World Cup in the summer of 2023, leading the bench unit with 13.8 points per game while shooting 57 percent from the field and 50 percent beyond the arc

• Appeared in 64 games (22 starts) for LA last season, averaging 13.0 points, 3.0 rebounds and 3.4 assists in 28.8 minutes per game

5	CAM R	EDDISH							F	• 6-	8•3	218 •	DU	KE	9/1	/99	• 5T	H SE	ASON
LAST FIVE GAMES	DATE 4/20 4/22 4/25 4/27 4/29	OPPONENT at Denver at Denver vs. Denver vs. Denver at Denver	W/L L L W	MIN FG Inactive - r Inactive - r Inactive - r Inactive - r	ight anl ight anl ight anl right an	de spra de spra de spra de spra	ain ain ain	FT	FTA	OR	DR	тот	Α	PF	ST	то	BS	+/-	PTS

2024 NBA Playoffs: Missed five games due to a right ankle sprain (4/20-4/29)

<u>2023-24</u>

Appeared in 48 games (26 starts), averaging 5.4 points, 2.1 rebounds and 1.0 assists in 20.5 minutes ... Led the team in steals 10 times and blocks four times ... Scored in double figures nine times ... Missed two games due to left adductor soreness (11/22-11/25), one game due to a left groin strain (11/27), one game due to right groin soreness (11/30), one game due to right knee soreness (12/15), two games due to left groin soreness (12/28, 12/31), three games due to left knee effusion (1/15-1/19) and 17 games due to a right ankle sprain (1/25-2/25, 3/10-3/18) ... Missed one game due to personal reasons (4/2) ... DNP-CD five times (3/6, 4/3-4/6, 4/12-4/14) ... **Play-In:** DNP- right ankle sprain

2024 PLAYOFF HIGHS	Р	LAYOFF CAREER HIGHS
N/A	PTS	
N/A		
N/A	3FG	6 vs. MIL (7/3/21)
N/A	FT	2 at MIL (6/25/21)
N/A	OR	1 vs. MIL (7/3/21)
N/A	DR	5 vs. MIL (6/29/21)
N/A	TOT	5 vs. MIL (6/29/21)
N/A	AST	
N/A	STL	
N/A	BLK	1 at MIL (7/1/21)
N/A	MIN	

CAREER:

• Signed with the Lakers on July 6, 2023

· Has appeared in 221 career games (109 starts) with LA, Portland, New York and Atlanta

Drafted by the Hawks with the 10th overall pick in the 2019 NBA Draft

• Appeared in 36 games (35 starts) in one season at Duke, averaging 13.5 points, 3.7 rebounds, 1.9 assists and 1.6 steals

1	D'ANG	ELO RUSSELL						G	• 6-	4•2	00	• 01	110 S	TAT	Έ•2	2/23	/96	• 9T	H SE/	ASON
	DATE	OPPONENT	W/L	MIN	FG	FGA	3FG	3FGA	FT	FTA	OR	DR	τοτ	Α	PF	ST	то	BS	+/-	PTS
LACT	4/20	at Denver	L	41:05	6	20	1	9	0	0	0	3	3	3	3	2	1	0	2	13
LAST	4/22	at Denver	L	38:56	8	16	7	11	0	0	0	3	3	6	1	0	4	0	4	23
FIVE	4/25	vs. Denver	L	24:19	0	7	0	6	0	0	0	3	3	2	0	1	1	1	-6	0
GAMES	4/27	vs. Denver	W	40:58	8	15	4	8	1	2	1	3	4	4	2	1	1	0	15	21
	4/29	at Denver	L	39:23	6	15	2	10	0	0	0	1	1	6	0	0	2	0	7	14

2024 NBA Playoffs: Appeared in five games (five starts), averaging 14.2 points, 2.8 rebounds and 4.2 assists in 36.9 minutes ... Scored in double figures four times, including two games with 20+ points ... Led the team in steals once and blocks once

<u>2023-24</u>

Appeared in 76 games (69 starts), averaging 18.0 points, 3.1 rebounds and 6.3 assists in 32.7 minutes ... Led the team in scoring 18 times, assists 25 times, rebounds once, steals 16 times and blocks six times ... Scored in double figures 64 times, including 29 games with 20+ points, five games with 30+ points and one game with 40+ points ... Recorded nine double-doubles and 11 games with 10+ assists ... Dropped a season-high 44 points (17-15 FG, 9-12 3FG, 1-1 FT) to go along with nine assists, six rebounds and one block in 38 minutes vs. MIL on 3/8

2024 PLAYOFF HIGHS	PLAYOFF CAREER HIGHS
8, twice, last vs. DEN (4/27) 7 at DEN (4/22) 1 vs. DEN (4/27) 3, 4 times, last vs. DEN (4/27) 4 vs. DEN (4/27) 6, twice, last at DEN (4/29) 2 at DEN (4/20) 1 vs. DEN (4/25)	PTS

... Posted a then-season-high 39 points (15-26 FG, 6-13 3FG, 3-3 FT) to go with three rebounds, eight assists, one steal and two blocks in 41 minutes at UTA on 1/13 ... Tallied a career-high 17 assists in a win at UTA on 2/14 ... Missed two games due to non-COVID illness (12/15, 3/24), three games due to a tailbone contusion (12/31-1/5) and one game due to left knee soreness (2/8) ... **Play-In:** 21 points (7-14 FG, 5-11 3FG, 2-2 FT), six assists, one steal and one block in 37 minutes at New Orleans

CAREER:

- Re-signed with Los Angeles on July 7, 2023
- Acquired via trade on Feb. 8, 2023, from Minnesota
- Originally selected with the No. 2 overall pick in the 2015 NBA Draft by the Lakers
- Named an All-Star during the 2018-19 season with the Brooklyn Nets, where he averaged 21.1 points and 7.0 assists

3-P	3-PT FIELD GOALS MADE IN A SEASON BY A LAKER											
	PLAYER	LAYER SEASON										
1	D'Angelo Russell	2023-24	226									
2	Nick Van Exel	1994-95	183									
3	Kobe Bryant	2005-06	180									

3	3-PT FIELD GOAL % IN A SEASON BY A LAKER												
	PLAYER	SEASON	3-PT %	3PM									
4	Byron Scott	1986-87	.436	65									
5	Byron Scott	1984-85	.433	26									
6	D'Angelo Russell	2023-24	.415	226									

2 JARRED VANDERBILT F • 6-9 • 214 • KENTUCKY

	DATE	OPPONENT	W/L	MIN	FG	FGA	3FG	3FGA	FT	FTA	OR	DR	тот	Α	PF	ST	то	BS	+/-	PTS
LAST	4/20	at Denver	L			midfoo														
FIVE	4/22 4/25	at Denver vs. Denver	L			midfoo midfoo														
GAMES	4/27	vs. Denver	Ŵ		DND - right midfoot sprain Inactive - right midfoot sprain															
	4/29	at Denver	L	DNP - CD																

2024 NBA Playoffs: Missed four games due to a right midfoot sprain (4/20-4/27) ... DNP-CD once (4/29)

<u> 2023-24</u>

Has appeared in 29 games (six starts), averaging 5.2 points, 4.8 rebounds, 1.2 assists and 1.2 steals in 20.0 minutes ... Led the team in rebounds once, steals nine times and blocks twice ... Scored in double figures five times ... Scored a season-high 17 points (8-11 FG, 1-1 3FG) to go with five rebounds, three steals and one block in 27 minutes vs. CHI on 1/25 ... Missed 20 games (10/24-11/30) due to left heel bursitis, two games (2/3-2/5) due to right foot soreness and 30 games (2/8-4/14) due to a right midfoot sprain ... DND (low back spasm) once (12/12) ... **Play-In:** Inactive - right midfoot sprain

2024 PLAYOFF HIGHS		PLAYOFF CAREER HIGHS
N/A	PTS	
N/A	FG	6, twice, last vs. MEM (4/24/23)
N/A	3FG	
N/A	FT	6 vs. MEM (4/21/22)
N/A	OR	6 vs. MEM (4/21/22)
N/A	DR	9 at MEM (4/26/22)
N/A	ТОТ	13 vs. MEM (4/21/22)
N/A	AST	3, twice, last vs. MEM (4/28/23)
N/A	STL	
N/A	BLK	3, twice, last vs. MEM (4/24/23)
N/A	MIN	

CAREER:

- Signed a contract extension with Los Angeles on Sept. 18, 2023
- Acquired by the Lakers on Feb. 9, 2023, from the Utah Jazz as part of a three-team trade
- Has appeared in 273 games (168 starts) for the Lakers, Jazz, Timberwolves and Nuggets

7	GABE	/INCENT					G۰	6-3 • ′	195	• UC	SAN	ATA	BAR	BAR	A • •	6/14	/96	• 5T	H SE	ASON
	DATE	OPPONENT	W/L	MIN	FG	FGA	3FG	3FGA	FT	FTA	OR	DR	тот	Α	PF	ST	то	BS	+/-	PTS
LAST	4/20	at Denver	L	07:42	0	0	0	0	0	0	1	0	1	1	3	0	1	0	-4	0
	4/22	at Denver	L	15:11	0	2	0	2	0	0	0	1	1	1	1	1	1	0	-6	0
FIVE	4/25	vs. Denver	L	20:13	2	4	0	1	0	0	0	4	4	0	2	0	0	0	0	4
GAMES	4/27	vs. Denver	W	17:26	1	4	1	2	0	0	0	1	1	0	1	1	1	0	6	3
	4/29	at Denver	L	08:41	0	2	0	2	0	0	0	1	1	1	1	0	0	0	-5	0

2024 NBA Playoffs: Appeared in five games, averaging 1.4 points and 1.6 rebounds in 13.8 minutes

<u>2023-24</u>

Appeared in 11 games, averaging 3.1 points and 1.9 assists in 19.8 minutes per game ... Led the team in steals twice ... Missed 26 games due to left knee effusion (11/1-12/18, 12/21-12/25), 43 games due to left knee surgery (12/28-3/29) and two games due to left knee injury recovery (4/2, 4/7) ... **Play-In:** Nine points (3-6 FG, 2-4 3FG, 1-1 FT), four rebounds, one assist and one steal in 18 minutes at New Orleans

• Signed with the Lakers on July 6, 2023

• Appeared in 195 career games with the Heat, averaging 7.7 points, 1.7 rebounds and 2.3 assists in 21.0 minutes

• Shot 33.9 percent from 3-point range with Miami (288-849 3FG)

• 2019-20 NBA G League Most Improved Player

2024 PLAYOFF HIGHS	PLAYOFF CAREER HIG	GHS
	PTS	
1 vs. DEN (4/27)		21/23
1 at DEN (4/20)	OR1, 12 times, last at DEN (4/20	0/24)
4 vs. DEN (4/25)	DR)/22)
1, twice, last vs. DEN (4/27)	AST 8 vs. MIL (4/24 STL 6, 8 times, last vs. DEN (6/3 2 vs. POS (5/4)	7/23)
	BLK	

35	CHRIS	TIAN WOOD							F/	' C •	6-10	• 2	23 •	UNL	v •	9/27	/95	• 8T	H SE	ASON
	DATE	OPPONENT	W/L	MIN	FG	FGA	3FG	3FGA	FT	FTA	OR	DR	тот	Α	PF	ST	то	BS	+/-	PTS
LACT	4/20	at Denver	L	Inacti	ve - lef	t knee	surger	У												
LAST	4/22	at Denver	L	Inacti	ve - lef	t knee	surger	y												
FIVE	4/25	vs. Denver	L	Inacti	ve - lef	t knee	surger	y												
GAMES	4/27	vs. Denver	W	DNP -	CD															
	4/29	at Denver	L	DNP -	CD															

2024 NBA Playoffs: Missed three games due to left knee surgery (4/20-4/25) ... DNP-CD twice (4/27-4/29)

2023-24

Appeared in 50 games (one start), averaging 6.9 points, 5.1 rebounds and 1.0 assists in 17.4 minutes ... Led the team in rebounds twice, steals once and blocks seven times ... Scored in double figures 13 times ... Tallied double-digit rebounds five times ... Tallied two double-doubles ... Scored a season-high 17 points (6-10 FG, 2-5 3FG) on 12/15 at SAS ... DNP-CD five times (12/5, 12/12, 12/18, 12/23-12/25) ... Missed one game (1/11) with a migraine, 13 games with left knee effusion (2/22-3/18) and 12 games with left knee surgery (3/22-4/14) ... **Play-In:** Inactive - left knee surgery

2024 PLAYOFF HIGHS		PLAYOFF CAREER HIGHS
N/A	PTS	N/A
N/A	FG	N/A
N/A	3FG	N/A
		N/A
N/A	OR	N/A
N/A	DR	N/A
N/A	тот	N/A
N/A	AST	N/A
N/A	STL	N/A
		N/A
		N/A

CAREER:

• Signed with the Lakers on Sept. 6, 2023

• Has appeared in 339 career games (140 starts) for the Lakers, Mavericks,

Rockets, Pistons, Pelicans, Bucks, Hornets and 76ers

• After two seasons at UNLV (2013-15), Wood went undrafted in the 2015 NBA Draft before signing with the Philadelphia 76ers to begin his professional career

• On Dec. 25, 2022, in his first Christmas Day game, Wood recorded 30 points, eight rebounds, seven assists, four steals and two blocks in a 124–115 Dallas Mavericks victory over the Lakers

HEAD COACH DARVIN HAM

• In second season with Los Angeles

- Won first NBA championship of his coaching career with a Finals victory over the Phoenix Suns (4-2) as an assistant coach with the Milwaukee Bucks in 2021
- Named Lakers head coach on June 3, 2022, becoming the 28th head coach in franchise history and the 24th since the team relocated to L.A. in 1960
- In second season as head coach, after serving as an assistant with Milwaukee, Atlanta and Los Angeles
- Spent two seasons with the Lakers as an assistant coach from 2011-13
- Began his coaching career as an assistant coach with the New Mexico Thunderbirds in 2008,
- eventually taking over as general manager and head coach
- of the team in 2010

• Enjoyed an eight-year NBA playing career (1996-98, 1999-2005), suiting up with Detroit, Atlanta, Milwaukee, Washington, Indiana and Denver

- ${\boldsymbol{\cdot}}$ Won a championship as a member of the Detroit Pistons in 2004
- Graduated from Texas Tech and also played internationally in Spain, the Philippines and Puerto Rico

2024 POSTSEASON COACHES CHALLENGES (4)							
DATE	TIME	RESULT	DETAILS				
4/25/24	00:33, 4th	Successful	A.Reaves P.FOUL (J.Tiven): Call Overturned				
4/27/24	00:42, 4th	Unsuccessful	Stoppage - Out Of Bounds: Call Overturned: Miscellaneous				
4/29/24	9:35, 1st	Successful	A.Reaves S.FOUL (J.Williams): Call Overturned: No Foul on A. Reaves				
4/29/24	3:05, 1st	Successful	A.Davis S.FOUL (K.Scott): Call Overturned: No Foul on A. Davis				

		2024	NBA PLA	YOFFS STA	RTING LINI	EUPS	n	nost recen	t in bold
Lineup	# Game #	PG	SG	SF	PF	С	G	W-L	PCT.
1	1-4	Russell	Reaves	Hachimura	James	Davis	5	1-4	.200

RECORD AS	A START	'ER (PLA'	YOFFS)
PLAYER	G	W-L	PCT.
Davis	5	1-4	.200
Hachimura	5	1-4	.200
James	5	1-4	.200
Reaves	5	1-4	.200
Russell	5	1-4	.200

	н	IAM'S RECORD	
YEAR	TEAM	REG. SEASON	PLAYOFFS
2022-23	LAL	43-40 (.524)	8-8 (.500)
2023-24	LAL	47-35 (.573)	1-4 (.200)
TOTALS		90-75 (.545)	9-12 (.429)

PLAYOFFS HOME AT	TENDANCE	PL/	YOFFS GAMES MISSED D	UE TO INJURY / ILLNE	SS (17)	
GAMES	2	PLAYER	DETAILS	DATES OUT	GAMES	W-L
CAPACITY	18,997	Hood-Schifino	Right patella contusion	4/20-4/29	5	1-4
AVERAGE PER GAME	18,997.0	Reddish Vanderbilt	Right ankle sprain Right midfoot sprain	4/20-4/29 4/20-4/27	5 4	1-4 1-3
SELLOUTS STREAK	2 2	Wood	Left knee surgery	4/20-4/25	3	0-3
JIREAR	2					
PLAYOFFS DOUBLE						
PLAYER	TOTAL					
Davis James	5 2					
James	2					
PLAYOFFS TRIPLE-	DOUDIES					
PLAYER	TOTAL					
			PLAYOFFS GAMES MISS	ED DUE TO NON-IN JU	RY	
		<u>PLAYER D</u>	ETAILS DATES		GAMES	W-L
EJECTIONS - PLA	AYOFFS					
NAME DATE	TIME (OFFICIAL)					
NAME DATE						
FLAGRANT FOULS -	PLAYUFFS					
NAME DATE	TIME (TYPE)					
			TECHNICAL FOU	LS - PLAYOFFS		
		NAME 1	TOTAL TIME			

THE LAST TIME... (PLAYOFFS)

LAKERS

A player had a triple-double A player had a 20-point, 20-rebound game A player had a 20-point, 15-assist game A player had 40+ points A player had 50+ points A player had 60+ points A player had 20+ rebounds A player had 25+ rebounds A player had 15+ assists A player had 20+ assists A player converted a four-point play A player was perfect from the field (min. 10 FGA) A team scored 140+ points A team scored 75 points or less A team had 40+ assists A team had 60+ rebounds A team shot .650+ from the field A team did not miss a free throw (min. 10 FTA) A team did not make a three-pointer A team had two players score 30+ points A team had four players score 20+ points A team had four players with 10+ rebounds A team had two players with 10+ assists A team had four players record a double-double A team had all five starters score 10+ points A team scored 40+ points in a guarter A team scored 10 or fewer points in a guarter Played in an overtime game Played in a double-overtime game Played in a triple-overtime game



10/11/20 @ MIA (LeBron James, 28p/14r/10a) 5/2/23 @ GSW (Anthony Davis, 30p/23r) 8/18/20 vs. POR (LeBron James, 23p/16a) 5/22/23 vs. DEN (LeBron James, 40) 5/4/06 vs. PHX (Kobe Bryant, 50) 4/14/62 @ BOS (Elgin Baylor, 61) 4/27/24 vs. DEN (Anthony Davis, 23) 5/14/77 vs. GSW (Kareem Abdul-Jabbar, 26) 8/18/20 vs. POR (LeBron James, 16) 5/18/91 @ POR (Magic Johnson, 21) 4/22/23 vs. MEM (D'Angelo Russell, 1st Qtr.) N/A 6/4/87 vs. BOS (141) 5/16/12 @ OKC (75) 4/29/88 vs. SAS (40) 5/25/01 vs. SAS (63) 4/17/86 vs. SAS (.663) 5/8/23 vs. GSW (20-20) 5/8/01 vs. SAC (0-10) 10/2/20 vs. MIA (James, 33; Davis, 32) 4/27/24 vs. DEN (Russell, Reaves, Davis, James) 6/2/02 @ SAC (Bryant, Fox, Horry, O'Neal) 6/21/88 vs. DET (Johnson, 14; Worthy, 10) 6/2/02 @ SAC (Bryant, Fox, Horry, O'Neal) 4/29/24 @ DEN (L, 106-108) 5/6/23 vs. GSW (41, 4th Qtr.) 6/1/21 @ PHX (10, 2nd Qtr.)

OPPONENTS

4/27/23 vs. DEN (Nikola Jokic, 33p/14r/14a) 4/29/24 @ DEN (Nikola Jokic, 25p/20r) 4/24/11 @ NOH (Chris Paul, 27p/15a) 4/22/23 vs. MEM (Ja Morant, 45) 5/10/87 @ GSW (Sleepy Floyd, 51) N/A 4/29/23 @ DEN (Nikola Jokic, 20) 5/14/02 vs. SAS (Tim Duncan, 25) 4/24/11 @ NOH (Chris Paul, 15) 4/29/07 vs. PHX (Steve Nash, 23) 5/8/23 vs. GSW (Stephen Curry, 4th Qtr.) 5/27/85 @ BOS (Scott Wedman, 11-11) 5/27/85 @ BOS (148) 6/15/10 vs. BOS (67) 5/27/85 @ BOS (43) 5/8/95 @ SAS (62) N/A 9/8/20 @ HOU (14-14) 6/5/91 @ CHI (0-5) 5/16/23 @ DEN (Jokic, 34; Murray, 31) 4/25/24 vs. DEN (Gordon, Jokic, Murray, Porter Jr.) 4/15/73 vs. CHI (Awtrey, Love, Sloan, Van Lier) 6/5/91 @ CHI (Jordan, 13; Pippen, 10) 5/7/85 vs. POR (Bowie, Carr, Drexler, Valentine) 4/20/24 @ DEN (L, 103-114) 5/4/23 @ GSW (43, 3rd Qtr.) 4/22/23 vs. MEM (9, 1st Qtr.) 4/24/23 vs. MEM (W, 117-111)

3/25/57 vs. STL (L, 143-135) N/A

MISCELLANEOUS STATISTICS (PLAYOFFS)

CATEGORY Largest Lead Largest Win Largest Comeback Starters Scoring High Starters Scoring Low Bench Scoring Low Most Double-Figure Scorers Lead Changes Times Tied

20 (4/22 @ DEN) 11 (4/27 vs. DEN) -103 (4/27 vs. DEN) 86 (4/25 vs. DEN) 19 (4/25 vs. DEN) 6 (4/22 @ DEN) 5* (4/29 @ DEN) 16 (4/29 @ DEN) 11 (4/20 @ DEN)

LAKERS

OPPONENT 15 (4/25 vs. DEN) 11 (4/20 @ DEN) 20 (4/22 @ DEN) 103 (4/27 vs. DEN) 89 (4/22 @ DEN) 17 (4/20 @ DEN) 5 (4/27 vs. DEN) 5 (4/20 @ DEN)

	NBA PLAYOFFS MARGIN OF VICTORY / DEFEAT										
	W	<u> </u>		W	<u> </u>		W	_ <u></u>		W	<u> </u>
1	-	-	11	1	1	21	-	-	31	-	-
2	-	2	12	-	-	22	-	-	32	-	-
3	-	-	13	-	-	23	-	-	33	-	-
4	-	-	14	-	-	24	-	-	34	-	-
5	-	-	15	-	-	25	-	-	35	-	-
6	-	-	16	-	-	26	-	-	36	-	-
7	-	1	17	-	-	27	-	-	37	-	-
8	-	-	18	-	-	28	-	-	38	-	-
9	-	-	19	-	-	29	-	-	39	-	-
10	-	-	20	-	-	30	-	-	40+	-	-

2023-24 INDIVIDUAL SUPERLATIVES (PLAYOFFS)

	LAKERS		OPPONENTS
	HIGHS		HIGHS
Points	33, Anthony Davis, 4/25 vs. DEN	Points	33, Nikola Jokic, 4/27 vs. DEN
Points (Qtr.)	14*, LeBron James, 4/27 vs. DEN (4th)	Points (Qtr.)	15, Michael Porter Jr., 4/27 vs. DEN (3rd)
Points (Half)	24, Anthony Davis, 4/22 at DEN (1st)	Points (Half)	17, Nikola Jokic, 4/20 at DEN (2nd)
Bench Points	11, Taurean Prince, 4/20 at DEN	Bench Points	10, Christian Braun, 4/22 at DEN
FG	14*, LeBron James, 4/27 vs. DEN	FG	15, Nikola Jokic, 4/20 at DEN
FGA	23*, LeBron James, 4/27 vs. DEN	FGA	28, Jamal Murray, 4/29 at DEN
3FG	7, D'Angelo Russell, 4/22 at DEN	3FG	6, Michael Porter Jr., 4/22 at DEN
3FGA	11, D'Angelo Russell, 4/22 at DEN	3FGA	11, Michael Porter Jr., 4/27 vs. DEN
FT	8, Anthony Davis, 4/20 at DEN	FT	11, Nikola Jokic, 4/27 vs. DEN
FTA	9, Anthony Davis, 4/20 at DEN	FTA	11, Nikola Jokic, 4/27 vs. DEN
Rebounds	23, Anthony Davis, 4/27 vs. DEN	Rebounds	20*, Nikola Jokic, 4/29 at DEN
Offensive Reb.	5, Anthony Davis, 4/25 vs. DEN	Offensive Reb.	6, Aaron Gordon, 4/20 at DEN
Defensive Reb.	20, Anthony Davis, 4/27 vs. DEN	Defensive Reb.	18, Nikola Jokic, 4/29 at DEN
Assists	12, LeBron James, 4/22 at DEN	Assists	14, Nikola Jokic, 4/27 vs. DEN
Blocks	4, Anthony Davis, 4/20 at DEN	Blocks	2*, Peyton Watson, 4/27 vs. DEN
Steals	4*, LeBron James, 4/29 at DEN	Steals	4, Kentavious Caldwell-Pope, 4/27 vs. DEN
Minutes	45, Anthony Davis, 4/20 at DEN	Minutes	46, Aaron Gordon, 4/29 at DEN
+/-	15, D'Angelo Russell, 4/27 vs. DEN	+/-	20, Aaron Gordon, 4/20 at DEN

2023-24 TEAM HIGHS / LOWS (PLAYOFFS)

	LAKERS			OPPONENTS	
	HIGHS	LOWS		HIGHS	LOWS
Points	119, 4/27 vs. DEN	99, 4/22 at DEN	Points	114, 4/20 at DEN	101, 4/22 at DEN
1st Qtr.	33*, 4/25 vs. DEN	24, 4/29 at DEN	1st Qtr.	28, 4/29 at DEN	23*, 4/27 vs. DEN
2nd Qtr.	33, 4/27 vs. DEN	20, 4/25 vs. DEN	2nd Qtr.	32, 4/20 at DEN	20, 4/22 at DEN
1st Half	61, 4/27 vs. DEN	49, 4/25 vs. DEN	1st Half	57, 4/20 at DEN	44, 4/22 at DEN
3rd Qtr.	30, 4/27 vs. DEN	18, 4/20 at DEN	3rd Qtr.	34, 4/25 vs. DEN	25, 4/22 at DEN
Thru 3	91, 4/27 vs. DEN	75, 4/25 vs. DEN	Thru 3	89, 4/20 at DEN	69, 4/22 at DEN
4th Qtr.	30, 4/25 vs. DEN	20, 4/22 at DEN	4th Qtr.	32, 4/22 at DEN	25, 4/20 at DEN
2nd Half	58, 4/27 vs. DEN	43, 4/20 at DEN	2nd Half	63, 4/25 vs. DEN	57*, 4/22 at DEN
OT			ОТ		
Win Margin	11, 4/27 vs. DEN		Win Margin	11, 4/20 at DEN	2*, 4/29 at DEN
FG	48, 4/27 vs. DEN	38, 4/22 at DEN	FG	47, 4/20 at DEN	39*, 4/27 vs. DEN
FGA	92, 4/27 vs. DEN	78, 4/22 at DEN	FGA	102, 4/20 at DEN	87, 4/27 vs. DEN
FG %	.522, 4/27 vs. DEN	.464, 4/29 at DEN	FG %	.489, 4/25 vs. DEN	.443, 4/22 at DEN
3-Pt. FG	13, 4/22 at DEN	5, 4/25 vs. DEN	3-Pt. FG	16, 4/29 at DEN	5, 4/25 vs. DEN
3-Pt. FGA	35, 4/29 at DEN	26, 4/27 vs. DEN	3-Pt. FGA	42, 4/20 at DEN	28, 4/25 vs. DEN
3-Pt. FG %	.433, 4/22 at DEN	.185, 4/25 vs. DEN	3-Pt. FG %	.421, 4/29 at DEN	.179, 4/25 vs. DEN
FT	18, 4/29 at DEN	10, 4/22 at DEN	FT	21, 4/27 vs. DEN	5, 4/20 at DEN
FTA	27, 4/29 at DEN	13, 4/22 at DEN	FTA	25, 4/27 vs. DEN	6, 4/20 at DEN
FT %	.895, 4/20 at DEN	.667, 4/29 at DEN	FT %	.889, 4/29 at DEN	.833, 4/20 at DEN
Offensive Reb.	11, 4/29 at DEN	4, 4/22 at DEN	Offensive Reb.	15, 4/20 at DEN	9*, 4/29 at DEN
Defensive Reb.	38, 4/27 vs. DEN	30*, 4/29 at DEN	Defensive Reb.	37, 4/25 vs. DEN	31, 4/27 vs. DEN
Rebounds	46, 4/27 vs. DEN	38*, 4/25 vs. DEN	Rebounds	51, 4/25 vs. DEN	40, 4/27 vs. DEN
Assists	30, 4/29 at DEN	22, 4/20 at DEN	Assists	30, 4/27 vs. DEN	26, 4/22 at DEN
Steals	8, 4/25 vs. DEN	3, 4/20 at DEN	Steals	9, 4/27 vs. DEN	4, 4/25 vs. DEN
Blocks	7, 4/20 at DEN	2*, 4/27 vs. DEN	Blocks	4*, 4/27 vs. DEN	1, 4/29 at DEN
Turnovers	14, 4/22 at DEN	7, 4/25 vs. DEN	Turnovers	14, 4/27 vs. DEN	6, 4/20 at DEN
Pts. In The Paint	72, 4/27 vs. DEN	38, 4/22 at DEN	Pts. In The Paint	64, 4/20 at DEN	46, 4/29 at DEN
2nd-Chance Pts.	14, 4/27 vs. DEN	7, 4/22 at DEN	2nd-Chance Pts.	19, 4/25 vs. DEN	5, 4/27 vs. DEN
Fast Break Pts.	25, 4/25 vs. DEN	8, 4/27 vs. DEN	Fast Break Pts.	21, 4/20 at DEN	12, 4/27 vs. DEN
Off Opp. Turnover	20, 4/25 vs. DEN	8, 4/20 at DEN	Off Opp. Turnover	14, 4/20 at DEN	7, 4/25 vs. DEN
FG % (Qtr.)	.619, 4/20 at DEN (1st)	.348, 4/29 at DEN (4th)	FG % (Qtr.)	.650, 4/22 at DEN (4th)	.333, 4/22 at DEN (2nd)
Rebounds (Qtr.)	14, 4/27 vs. DEN (3rd)	6*, 4/29 vs. DEN (3rd)	Rebounds (Qtr.)	15, 4/22 vs. DEN (2nd)	8, 4/27 vs. DEN (2nd)
Assists (Qtr.)	10, 4/20 at DEN (1st)	2, 4/22 at DEN (4th)	Assists (Qtr.)	10*, 4/29 at DEN (3rd)	4*, 4/25 vs. DEN (2nd)
Steals (Qtr.)	5, 4/29 at DEN (1st)	0*, 4/29 at DEN (3rd)	Steals (Qtr.)	3*, 4/29 at DEN (1st)	0*, 4/29 at DEN (4th)
Blocks (Qtr.)	4, 4/20 at DEN (1st)	0*, 4/27 vs. DEN (4th)	Blocks (Qtr.)	2*, 4/27 vs. DEN (3rd)	0*, 4/29 at DEN (4th)
FG% (Half)	.574, 4/27 vs. DEN (1st)	.405, 4/22 at DEN (2nd)	FG% (Half)	.571, 4/25 vs. DEN (2nd)	.348, 4/22 at DEN (2nd)
Rebounds (Half)	25, 4/29 at DEN (1st)	16*, 4/29 at DEN (2nd)	Rebounds (Half)	26, 4/25 vs. DEN (2nd)	18, 4/27 vs. DEN (1st)
Assists (Half)	17, 4/22 at DEN (1st)	7*, 4/22 at DEN (2nd)	Assists (Half)	17*, 4/29 at DEN (2nd)	11, 4/29 at DEN (1st)
Steals (Half)	6, 4/29 at DEN (1st)	0, 4/20 at DEN (2nd)	Steals (Half)	5*, 4/29 at DEN (1st)	1, 4/29 at DEN (2nd)
Blocks (Half)	4, 4/20 at DEN (1st)	0*, 4/25 vs. DEN (2nd)	Blocks (Half)	3, 4/27 vs. DEN (2nd)	0, 4/29 at DEN (2nd)

REGULAR SEASON COACH'S CHALLENGES (36)

10/26/2310:13, 1stSuccessfulD.Russell S.FOUL (J.VanDuyne): Call Overturned10/29/2306:21, 3rdSuccessfulK.Huerter P.FOUL (D.Richardson): Call Overturned11/1/2300:17, 4thUnsuccessfulC.Reddish S.FOUL (O.Blair): Call Stands11/4/2306:24, 2ndSuccessfulL.James S.FOUL (M.Smith): Call Overturned11/10/2305:01, 2ndUnsuccessfulL.James S.FOUL (K.Scott): Call Stands11/15/231:54, 3rdUnsuccessfulJ.Hayes Violation: Defensive Goaltending (A.Moyer-Gleich): Call Confir11/19/233:16, 2ndUnsuccessfulA.Davis Offensive (M.Smith): Call Stands11/21/232:04, 4thSuccessfulD.Russell S.FOUL (D.Richardson): Call Overturned12/25/232:45, 1stSuccessfulD.Russell S.FOUL (U.Orr): Call Stands12/25/231:32, 2ndSuccessfulJ.Vanderbilt S.FOUL (J.Orr): Call Stands12/28/235:43, 2ndUnsuccessfulLJames S.FOUL (K.Lane): Call Overturned12/30/230:01, 3rdSuccessfulD.Russell S.FOUL (D.Mosher): Call Stands12/30/239:26, 4thUnsuccessfulD.Russell S.FOUL (D.Mosher): Call Stands1/3/243:53, 2ndUnsuccessfulL.James S.FOUL (B.Barnaky): Call Stands1/7/2410:42, 4thUnsuccessfulL.James S.FOUL (J.Manburne): Call Stands	
11/1/2300:17, 4thUnsuccessfulC.Reddish S.FOUL (C.Blair): Call Stands11/4/2306:24, 2ndSuccessfulL.James S.FOUL (M.Smith): Call Overturned11/10/2305:01, 2ndUnsuccessfulL.James S.FOUL (K.Scott): Call Stands11/15/231:54, 3rdUnsuccessfulJ.Hayes Violation: Defensive Goaltending (A.Moyer-Gleich): Call Confir11/19/233:16, 2ndUnsuccessfulD.Russell S.FOUL (M.Smith): Call Overturned11/21/232:04, 4thSuccessfulD.Russell S.FOUL (J.Orr): Call Stands12/25/234:59, 3rdUnsuccessfulJ.Vanderbilt S.FOUL (J.Orr): Call Stands12/25/232:45, 1stSuccessfulBOS Rebound - Call Overturned12/25/231:32, 2ndSuccessfulL.James S.FOUL (K.Lane): Call Overturned12/30/230:01, 3rdSuccessfulD.Russell S.FOUL (D.Mosher): Call Stands12/30/239:26, 4thUnsuccessfulL.James S.FOUL (M.Sanington): Call Stands12/30/243:53, 2ndUnsuccessfulL.James S.FOUL (D.Mosher): Call Stands	
11/4/2306:24, 2ndSuccessfulL.James S.FOUL (M.Smith): Call Overturned11/10/2305:01, 2ndUnsuccessfulL.James S.FOUL (K.Scott): Call Stands11/15/231:54, 3rdUnsuccessfulJ.Hayes Violation: Defensive Goaltending (A.Moyer-Gleich): Call Confir11/19/233:16, 2ndUnsuccessfulA.Davis Offensive (M.Smith): Call Stands11/21/232:04, 4thSuccessfulD.Russell S.FOUL (D.Richardson): Call Overturned12/25/232:45, 1stSuccessfulJ.Vanderbilt S.FOUL (J.Orr): Call Stands12/25/231:32, 2ndSuccessfulBOS Rebound - Call Overturned12/25/235:43, 2ndUnsuccessfulL.James S.FOUL (K.Lane): Call Overturned12/30/230:01, 3rdSuccessfulD.Russell S.FOUL (D.Mosher): Call Stands12/30/239:26, 4thUnsuccessfulD.Russell S.FOUL (M.Smith): Call Stands12/30/243:53, 2ndUnsuccessfulL.James S.FOUL (D.Mosher): Call Stands	
11/10/2305:01, 2ndUnsuccessfulL.James S.FOUL (K.Scott): Call Stands11/15/231:54, 3rdUnsuccessfulJ.Hayes Violation: Defensive Goaltending (A.Moyer-Gleich): Call Confir11/19/233:16, 2ndUnsuccessfulA.Davis Offensive (M.Smith): Call Stands11/21/232:04, 4thSuccessfulD.Russell S.FOUL (J.Crr): Call Stands12/2/234:59, 3rdUnsuccessfulJ.Vanderbilt S.FOUL (J.Orr): Call Stands12/25/232:45, 1stSuccessfulBOS Rebound - Call Overturned12/25/231:32, 2ndSuccessfulL.James S.FOUL (K.Lane): Call Overturned12/28/235:43, 2ndUnsuccessfulA.Reaves S.FOUL (T.Washington): Call Stands12/30/230:01, 3rdSuccessfulD.Russell S.FOUL (D.Mosher): Call Stands12/30/239:26, 4thUnsuccessfulL.James S.FOUL (B.Barnaky): Call Stands1/3/243:53, 2ndUnsuccessfulL.James S.FOUL (B.Barnaky): Call Stands	
11/15/231:54, 3rdUnsuccessfulJ.Hayes Violation: Defensive Goaltending (A.Moyer-Gleich): Call Confir11/19/233:16, 2ndUnsuccessfulA.Davis Offensive (M.Smith): Call Stands11/21/232:04, 4thSuccessfulD.Russell S.FOUL (D.Richardson): Call Overturned12/21/234:59, 3rdUnsuccessfulJ.Vanderbilt S.FOUL (J.Orr): Call Stands12/25/232:45, 1stSuccessfulBOS Rebound - Call Overturned12/25/231:32, 2ndSuccessfulL.James S.FOUL (K.Lane): Call Overturned12/28/235:43, 2ndUnsuccessfulD.Russell S.FOUL (D.Mosher): Call Stands12/30/230:01, 3rdSuccessfulD.Russell S.FOUL (D.Mosher): Call Stands12/30/239:26, 4thUnsuccessfulL.James S.FOUL (B.Barnaky): Call Stands1/3/243:53, 2ndUnsuccessfulL.James S.FOUL (C.Blair): Call Stands	
11/19/233:16, 2ndUnsuccessfulA.Davis Offensive (M.Smith): Call Stands11/21/232:04, 4thSuccessfulD.Russell S.FOUL (D.Richardson): Call Overturned12/22/234:59, 3rdUnsuccessfulJ.Vanderbilt S.FOUL (J.Orr): Call Stands12/25/232:45, 1stSuccessfulBOS Rebound - Call Overturned12/25/231:32, 2ndSuccessfulL.James S.FOUL (K.Lane): Call Overturned12/28/235:43, 2ndUnsuccessfulA.Reaves S.FOUL (T.Washington): Call Stands12/30/230:01, 3rdSuccessfulD.Russell S.FOUL (D.Mosher): Call Overturned12/30/239:26, 4thUnsuccessfulL.James S.FOUL (B.Barnaky): Call Stands1/3/243:53, 2ndUnsuccessfulL.James S.FOUL (C.Blair): Call Stands	
11/21/232:04, 4thSuccessfulD.Russell S.FOUL (D.Richardson): Call Overturned12/2/234:59, 3rdUnsuccessfulJ.Vanderbilt S.FOUL (J.Orr): Call Stands12/25/232:45, 1stSuccessfulBOS Rebound - Call Overturned12/25/231:32, 2ndSuccessfulL.James S.FOUL (K.Lane): Call Overturned12/28/235:43, 2ndUnsuccessfulA.Reaves S.FOUL (T.Washington): Call Stands12/30/230:01, 3rdSuccessfulD.Russell S.FOUL (D.Mosher): Call Overturned12/30/239:26, 4thUnsuccessfulL.James S.FOUL (B.Barnaky): Call Stands1/3/243:53, 2ndUnsuccessfulL.James S.FOUL (C.Blair): Call Stands	ned
12/2/234:59, 3rdUnsuccessfulJ.Vanderbilt S.FOUL (J.Orr): Call Stands12/25/232:45, 1stSuccessfulBOS Rebound - Call Overturned12/25/231:32, 2ndSuccessfulL.James S.FOUL (K.Lane): Call Overturned12/28/235:43, 2ndUnsuccessfulA.Reaves S.FOUL (T.Washington): Call Stands12/30/230:01, 3rdSuccessfulD.Russell S.FOUL (D.Mosher): Call Overturned12/30/239:26, 4thUnsuccessfulL.James S.FOUL (B.Barnaky): Call Stands1/3/243:53, 2ndUnsuccessfulL.James S.FOUL (C.Blair): Call Stands	
12/25/232:45, 1stSuccessfulBOS Rebound - Call Overturned12/25/231:32, 2ndSuccessfulL.James S.FOUL (K.Lane): Call Overturned12/28/235:43, 2ndUnsuccessfulA.Reaves S.FOUL (T.Washington): Call Stands12/30/230:01, 3rdSuccessfulD.Russell S.FOUL (D.Mosher): Call Overturned12/30/239:26, 4thUnsuccessfulL.James S.FOUL (B.Barnaky): Call Stands1/3/243:53, 2ndUnsuccessfulL.James S.FOUL (C.Blair): Call Stands	
12/25/231:32, 2ndSuccessfulL.James S.FOUL (K.Lane): Call Overturned12/28/235:43, 2ndUnsuccessfulA.Reaves S.FOUL (T.Washington): Call Stands12/30/230:01, 3rdSuccessfulD.Russell S.FOUL (D.Mosher): Call Overturned12/30/239:26, 4thUnsuccessfulL.James S.FOUL (B.Barnaky): Call Stands1/3/243:53, 2ndUnsuccessfulL.James S.FOUL (C.Blair): Call Stands	
12/28/235:43, 2ndUnsuccessfulA.Reaves S.FOUL (T.Washington): Call Stands12/30/230:01, 3rdSuccessfulD.Russell S.FOUL (D.Mosher): Call Overturned12/30/239:26, 4thUnsuccessfulL.James S.FOUL (B.Barnaky): Call Stands1/3/243:53, 2ndUnsuccessfulL.James S.FOUL (C.Blair): Call Stands	
12/28/235:43, 2ndUnsuccessfulA.Reaves S.FOUL (T.Washington): Call Stands12/30/230:01, 3rdSuccessfulD.Russell S.FOUL (D.Mosher): Call Overturned12/30/239:26, 4thUnsuccessfulL.James S.FOUL (B.Barnaky): Call Stands1/3/243:53, 2ndUnsuccessfulL.James S.FOUL (C.Blair): Call Stands	
12/30/230:01, 3rdSuccessfulD.Russell S.FOUL (D.Mosher): Call Overturned12/30/239:26, 4thUnsuccessfulL.James S.FOUL (B.Barnaky): Call Stands1/3/243:53, 2ndUnsuccessfulL.James S.FOUL (C.Blair): Call Stands	
1/3/24 3:53, 2nd Unsuccessful L.James S.FOUL (C.Blair): Call Stands	
1/9/24 3:24, 3rd Successful D.Russell S.FOUL (T.Ricks): Call Overturned	
1/11/24 1:27, 2nd Successful M.Christie S.FOUL (G.Petraitis): Call Overturned	
1/15/24 8:02, 1st Unsuccessful T.Prince P.FOUL (J.Tiven): Call Stands	
1/27/24 1:27, 4th Unsuccessful A.Davis S.FOUL (M.Ervin): Call Stands	
2/5/24 4:49, 2nd Successful A.Davis S.FOUL (T.Brothers): Call Overturned	
2/8/24 3:17, 3rd Unsuccessful C.Wood S.FOUL (E.Scott): Call Stands	
2/9/24 6:57, 3rd Successful A.Davis S.FOUL (S.Wright): Call Overturned	
2/14/24 7:24, 3rd Unsuccessful T.Prince P.FOUL (C.Blair): Call Confirmed	
2/25/24 9:51, 3rd Successful L.James P.FOUL (N.Sago): Call Overturned	
2/29/24 1:41, OT Successful L.James P.FOUL (J.Sterling): Call Overturned	
3/2/24 5:20, 4th Successful Out Of Bounds: Call Overturned: Miscellaneous	
3/8/24 0:52, 4th Successful S.Dinwiddie P.FOUL (S.Mitchell): Call Overturned	
3/16/24 1:50, 4th Successful Stoppage - Out Of Bounds: Call Overturned	
3/22/24 3:23, 3rd Successful A.Davis S.FOUL (A.Nagy): Call Overturned	
3/22/24 1:50, 4th Unsuccessful A.Davis S.FOUL (E.Dalen): Call Stands	
3/24/24 7:44, 2nd Successful J.Hayes S.FOUL (G.Petraitis): Call Overturned	
3/24/24 6:42, 4th Unsuccessful A.Reaves S.FOUL (G.Petraitis): Call Stands	
4/2/24 1:56, 2nd Unsuccessful A.Davis Offensive (C.Blair): Call Confirmed	
4/3/24 10:38, 4th Unsuccessful Stoppage - Out Of Bounds: Call Stands	
4/12/24 6:58, 4th Successful Stoppage - Out Of Bounds: Call Overturned	

		REGUL	AR SEASO	N STARTIN	G LINEUP	S (19)	mos	t recent i	in bold	RECORE) AS A	STARTER
Lineup #		PG	SG	SF	PF	С	G	W-L	PCT.	PLAYER	G	W-L
1	1-4,7, 41-43, 46-48	Russell	Reaves	Prince	James	Davis	11	6-5	.545	M. Christie	7	2-5
2	5-6	Russell	Reaves	Reddish	James	Davis	2	1-1	.500	A. Davis	76	45-31
3	8	Russell	Reaves	Reddish	James	Wood	1	0-1	0.000	S. Dinwiddie	4	3-1
4	9, 11-15, 21-24, 27-28	Russell	Prince	Reddish	James	Davis	12	8-4	.667	R. Hachimura	38	25-13
5	10, 25, 29	Russell	Prince	Reddish	Hachimura	Davis	3	2-1	.667	J. Hayes	5	2-3
6	16-20	Russell	Christie	Prince	James	Davis	5	2-3	.400	L. James	70	40-30
7	26	Reaves	Christie	Prince	James	Hayes	1	0-1	.000	T. Prince	49	24-25
8	30-31, 33	James	Prince	Reddish	Vanderbilt	Davis	3	1-2	.333	A. Reaves	56	32-24
9	32, 34	James	Prince	Hachimura	Vanderbilt	Davis	2	1-1	.500	C. Reddish	26	14-12
10	35-39	Reaves	Prince	Reddish	James	Davis	5	2-3	.400			
11	40	Russell	Reaves	Prince	Reddish	Davis	1	0-1	0.000	D. Russell	68	41-27
12	44, 51-52, 54-55,	Russell	Reaves	Hachimura	James	Davis	24	18-6	.750	J. Vanderbilt	6	3-3
	58-64, 66-70, 74-78, 81-82									C. Wood	1	0-1
13	45, 56-57	Russell	Reaves	Prince	Hachimura	Davis	3	1-2	0.333			
14	49	Russell	Reaves	Prince	James	Hayes	1	0-1	0.000			
15	50	Russell	Reaves	Prince	Vanderbilt	Hayes	1	1-0	1.000			
16	53	Reaves	Christie	Hachimura	James	Davis	1	0-1	0.000			
17	65, 72, 79	Russell	Reaves	Dinwiddie	Hachimura	Davis	3	2-1	.667			
18 19	71	Dinwiddie	Reaves	Hachimura	James	Davis	1	1-0	1.000			
19	73, 80	Russell	Reaves	Hachimura	James	Hayes	2	1-1	.500			

2023-24 HOME ATTENDANCE

GAMES AT CRYPTO.COM ARENA	42
SELLOUTS	37
STREAK	10
Regular Season Attendance Stats***	

EJECTIONS (2)							
NAME	DATE	TIME (OFFICIAL)					
Russell	11/6	7:52, 4th					
Vanderbilt	1/29	10:17, 2nd					

FLAGRANT FOULS (4)				
NAME	DATE	TIME		
Hachimura	11/14	2:49, 1st		
James	4/3	3:12, 2nd		
Prince	1/17	0:58, 2nd		
Reddish	11/14	6:50, 3rd		
Wood	1/7	8:08, 2nd		

TECHNICAL FOULS (36)					
NAME	TOTAL	TIME			
Davis	3	11/14 vs. MEM (4:57, 1st) 12/28 vs. CHA (2:05, 2nd)			
Dinwiddie	3	2/3 at NYK (9:29, 3rd) 3/10 vs. MIN (3:05, 3rd) 3/27 at MEM (10:38, 4th) 4/7 vs. MIN (9:45, 2nd)			
Hachimura	1	12/30 at MIN (4:29, 1st)			
Ham	2	11/6 vs. MIA (0:39, 3rd)			
Ham	-	2/29 vs. WAS (4:25, 4th)			
Handy	1	3/6 vs. SAC (6:56, 3rd)			
Hayes	2	11/1 vs. LAC (10:07, 4th)			
,		4/9 vs. GSW (8:59, 3rd)			
James	6	11/19 vs. HOU (10:48, 3rd)			
		11/25 at CLE (1:12, 4th)			
		11/29 at DET (6:14, 3rd)			
		12/2 vs. HOU (8:35, 4th)			
		1/19 vs. BKN (11:11, 4th)			
		1/25 vs. CHI (7:12, 3rd)			
Jent	1	3/27 at MEM (5:30, 3rd)			
Prince	6	11/12 vs. POR (1:40, 3rd)			
		12/23 at OKC (6:30, 4th)			
		1/5/24 vs. MEM (4:44, 3rd)			
		1/27/24 at GSW (6:55, 3rd)			
		2/13/24 vs. DET (1:23, 3rd)			
		3/4/24 vs. OKC (9:28, 3rd)			
Reaves	1	3/4/24 vs. OKC (10:23, 1st)			
Reddish	1	12/2 vs. HOU (8:35, 4th)			
Russell	5	11/1 vs. LAC (3:49, 2nd)			
		11/6 at MIA (7:52, 4th)			
		11/6 at MIA (7:52, 4th)			
		11/14 vs. MEM (4:57, 1st)			
		1/13 at UTA (2:15, 2nd)			
V 1 1 1	0	1/29 at HOU (2:13, 4th)			
Vanderbilt	2	1/29 at HOU (10:17, 2nd)			
M/a a d	1	1/29 at HOU (10:17, 2nd)			
Wood	1	12/2 vs. HOU (1:02, 2nd)			

GAMES MISSED DUE TO INJURY / ILLNESS (278)					
PLAYER	DETAILS		DATES OUT	GAMES	W-L
Castleton	Right wrist sprain		2/29-3/26	12	8-4
Christie Davis	Right ankle sprain Left adductor/hip	spacm	2/9-2/14 11/8, 12/15	3 2	3-0 0-2
Davis	Bilateral Achilles te			2	1-1
	& left hip spasm	inamoputity	1,00 2,1	-	
	Left knee hyperext		3/27	1	1-0
	Headache, nausea		4/9	1	0-1
Hachimura	Left eye contusion		10/30	1	1-0
	Concussion protoc Nasal fracture	01	11/1-11/6 11/25-11/30	3 4	1-2 2-2
	Left calf strain		1/3-1/11	4 5	2-2
Hayes	Left ankle sprain		11/6-11/8	2	0-2
	Left elbow sorenes	s	11/30	1	0-1
	Left calf contusion		3/31	1	1-0
Hood-Schifino	Right patella contu	ision	10/24-11/21	15	9-6
	Low back spasm		12/12-12/21	6	1-5
1	Lumbar disc surge		3/22-4/14	13	10-3
James	Left calf contusion		11/12, 12/13	2	2-0 4-4
	Left ankle peroneal t	endinopatny	12/21, 1/13, 1/23, 2/1, 2/14-2 3/8, 3/26	2/22 8	4-4
	Flu-like symptoms		4/7	1	0-1
Lewis	Left hamstring soren	ess	1/11	1	0-1
	Non-COVID illness		1/25	1	1-0
Prince	Left patellar tendo	nitis	11/1-11/4	2	1-1
	Left knee soreness	i	1/21	1	1-0
	Personal reasons		3/22	1	1-0
Reddish	Left adductor sore	ness	11/22-11/25	2	1-1
	Left groin strain		11/27	1 1	0-1
	Right groin sorene Right knee sorenes		11/30 12/15	1	0-1 0-1
	Left groin sorenes		12/28, 12/31	2	1-1
	Left knee effusion	,	1/15-1/19	3	2-1
	Right ankle sprain		1/25-2/25, 3/10-3/18	18	11-7
	Personal reasons		4/2	1	1-0
Russell	Non-COVID illness		12/15, 3/24	2	1-1
	Tailbone contusior		12/31-1/5	3	0-3
N/ 1 1 11	Left knee soreness		2/8	1	0-1
Vanderbilt	Left heel bursitis		10/24-11/30	20	11-9 0-1
	Low back spasm Right foot sorenes	0	12/12 2/3-2/5	1 2	2-0
	Right midfoot spra		2/8-4/14	31	20-11
Vincent	Left knee effusion		11/1-12/18, 12/21-12/25	26	14-12
	Left knee surgery		12/28-3/29, 4/2, 4/7	46	27-19
Wood	Migraine		1/11	1	0-1
	Left knee effusion		2/22-3/18	14	7-7
	Left knee surgery		3/22-4/14	13	10-3
	GAMES MISSED	DUE TO I	NON-INJURY (71)		
PLAYER	DETAILS	DATES OU		GAMES	W-L
Castleton	G League Two-Way		29, 11/10-11/29, 12/2, 12/12 1/15-1/19, 1/25-2/9, 2/25-	2 41	21-20
Hood-Schifino	G League Assignment	1/15-1/17, 2	/14, 2/25-3/2, 3/13-3/18	10	6-4
Lewis	G League Assignment		, 12/12-12/15, 12/28-1/3, /14-2/22, 2/25-3/2, 3/22	19	10-9
Mays	G League Two-Way	1/23		1	0-1

THE LAST TIME... (REGULAR SEASON)

LAKERS

A player had a triple-double A player had a 20-point, 20-rebound game A player had a 20-point, 15-assist game A player had 40+ points A player had 50+ points A player had 60+ points A player had 20+ rebounds A player had 25+ rebounds A player had 15+ assists A player had 20+ assists A player converted a four-point play A player was perfect from the field (min. 10 FGA) A team scored 140+ points A team scored less than 75 points A team had 40+ assists A team had 60+ rebounds A team shot .650+ from the field A team did not miss a free throw (min. 10 FTA) A team did not make a three-pointer A team had two players score 30+ points A team had four players with 10+ rebounds A team had two players with 10+ assists A team had four players record a double-double 3/26/24 @ MIL (Davis, Hachimura, Reaves, Russell) A team scored 10 or fewer points in a guarter Played an overtime game

Played a double-overtime game Played a triple-overtime game Played a quadruple-overtime game

LAKERS vs. THE NBA HOME ROAD OVERALL **OPPONENT** Atlanta 1-0 0-1 1-1 Boston 0-1 1-0 1-1 Brooklyn 0-1 1-0 1-1 Charlotte 2-0 1-0 1-0 1-0 0-1 Chicago 1-1 1-0 2-0 Cleveland 1-0 0-1 1-2 Dallas 1-1 Denver 0-2 0-1 0-3 Detroit 1-0 1-0 2-0 Golden State 0-2 1-3 1-1 2-2 Houston 2-0 0-2 1-1 Indiana 1-0 0-1 LA Clippers 2-0 1-1 3-1 Memphis 2-0 3-1 1-1 Miami 0-1 0-1 0-2 Milwaukee 1-0 1-0 2-0 0-2 1-3 Minnesota 1-1 New Orleans 2-0 1-1 3-1 New York 0-1 1-0 1-1 Oklahoma City 2-0 1-1 3-1 Orlando 1-0 0-1 1-1 Philadelphia 1-0 0-1 1-1 Phoenix 2-1 1-1 3-2 2-0 3-0 Portland 1-0 Sacramento 0-2 0-2 0-4 2-1 San Antonio 1-0 1-1 Toronto 1-0 1-0 2-0 Utah 1-0 1-1 2-1

1-0

1-0

2-0

Washington

3/26/24 @ MIL (LeBron James, 28p/11r/17a) 3/26/24 @ MIL (Anthony Davis, 29p/23r) 4/14/24 @ NOP (LeBron James, 28p/17a) 3/31/24 @ BKN (LeBron James, 40) 12/4/22 @ WAS (Anthony Davis, 55) 4/13/16 vs. UTA (Kobe Bryant, 60) 3/26/24 @ MIL (Anthony Davis, 23) 3/10/24 vs. MIN (Anthony Davis, 25) 4/14/24 @ NOP (LeBron James, 17) 1/5/97 @ VAN (Nick Van Exel, 23) 3/16/24 vs. GSW (LeBron James) 12/17/19 @ IND (Dwight Howard, 10-10) 3/24/24 vs. IND (150) 1/22/17 @ DAL (73) 12/28/23 vs. CHA (41) 3/26/24 @ MIL (69) 1/4/08 vs. PHI (.662) 12/28/23 vs. CHA (14-14) 1/5/12 @ POR (0-11) 4/12/24 @ MEM (James, 37; Davis, 36) 4/2/13 vs. DAL (Clark, Howard, Bryant, Gasol) 3/27/24 @ MEM (Reaves, 11; James, 12) 3/18/16 vs. PHX (10, 2nd Qtr.)

CATEGORY

Largest Lead

Largest Comeback

Starters Scoring High

Starters Scoring Low

Bench Scoring High

Bench Scoring Low

Lead Changes

Times Tied

Most Consecutive Points

Most Double-Figure Scorers

Largest Win

OPPONENTS

3/26/24 @ MIL (Antetokounmpo, 29p/21r/11a) 3/26/24 @ MIL (Antetokounmpo, 29p/21r) 10/26/21 @ SAS (Dejounte Murrary, 21p/15a) 3/6/24 vs. SAC (De'Aron Fox, 44) 12/13/18 @ HOU (James Harden, 50) 12/17/06 vs. WAS (Gilbert Arenas, 60) 3/26/24 @ MIL (Antetokounmpo, 21) 3/4/15 @ MIA (Hassan Whiteside, 25) 1/9/23 @ DEN (Nikola Jokic, 16) 4/2/19 @ OKC (Russell Westbrook, 21) 3/16/24 vs. GSW (Steph Curry) 3/2/24 vs. DEN (Michael Porter Jr., 10-10) 3/24/24 vs. IND (145) 1/31/12 vs. CHA (73) 1/21/19 vs. GSW (41) 3/26/24 @ MIL (61) 3/28/14 @ MIN (.671) 4/7/22 @ GSW (10-10) 2/13/05 @ CLE (0-5) 2/5/24 @ CHA (Bridges, 41; Miller, 33) 2/8/13 @ CHA (Mullens, Kidd-Gilchrist, Biyombo, Henderson) 3/8/24 vs. MIL (Antetokounpo, 12; Lillard, 12) 3/6/14 vs. LAC (Griffin, Barnes, Jordan, Paul) 12/12/21 vs. ORL (10, 3rd Qtr.)

3/26/24 @ MIL (128-124) 3/26/24 @ MIL (128-124) 11/26/21 vs. SAC (137-141) 1/29/80 @ CLE (153-154)

MISCELLANEOUS STATISTICS

LAKERS

44, 12/7 vs. NOP 44, 12/7 vs. NOP 21, 2/28 @ LAC 122*, 3/24 vs. IND 54, 11/8 @ HOU 64, 11/22 vs. UTA 2, 3/31 @ BKN 19, 4/6 vs. CLE (3rd Qtr.) 7*, 3/27 at MEM 23, 1/9 vs. TOR 16, 1/27 at GSW **OPPONENT** 46, 11/27 @ PHI 44, 11/27 @ PHI 19, 3/6 vs. SAC 113, 2/29 vs. WAS 59, 10/30 vs. ORL 72, 11/14 vs. HOU 4, 4/12 @ MEM 18, 11/27 @ PHI (4th Qtr.) 8*, 3/24 vs. IND

	W	L		W	L		W	L		W	L
1	4	1	11	1	2	21	-	-	31	1	-
2	-	2	12	4	1	22	-	-	32	1	-
3	7	1	13	-	1	23	-	1	33	-	-
4	2	-	14	1	4	24	1	-	34	-	1
5	5	2	15	-	1	25	-	-	35	-	-
6	3	-	16	2	3	26	1	-	36	-	-
7	2	3	17	3	-	27	1	-	37	-	-
8	-	2	18	-	3	28	-	-	38	-	-
9	3	-	19	1	2	29	-	-	39	-	-
10	1	4	20	-	1	30	-	-	40+	1	1

2023-24 INDIVIDUAL SUPERLATIVES

	LAKERS		OPPONENTS
	HIGHS		HIGHS
Points	44, D'Angelo Russell, 3/8 vs. MIL	Points	46, Stephen Curry, 1/27 @ GSW
Points (Qtr.)	21, D'Angelo Russell, 3/8 vs. MIL (4th)	Points (Qtr.)	20*, Bradley Beal, 1/11 vs. PHX (3rd)
Points (Half)	28, D'Angelo Russell, 3/8 vs. MIL (2nd)	Points (Half)	27, Pascal Siakam, 3/24 vs. IND (2nd)
Bench Points	24, Rui Hachimura, 11/8 @ HOU	Bench Points	34, Jordan Poole, 2/29 vs. WAS
FG	17, D'Angelo Russell, 3/8 vs. MIL	FG	19, De'Aaron Fox, 3/6 vs. SAC
FGA	31, Anthony Davis, 3/26 @ MIL	FGA	32, De'Aaron Fox, 3/6 vs. SAC
3FG	9, LeBron James, 3/31 @ BKN	3FG	8, Bradley Beal, 1/11 vs. PHX
3FGA	14, D'Angelo Russell, 4/2 @ TOR	3FGA	16, Donte DiVincenzo, 2/3 at NYK
FT	15, Anthony Davis, 4/3 @ WAS	FT	12*, Jayson Tatum, 12/25 vs. BOS
FTA	17, Anthony Davis, 4/12 @ MEM	FTA	13*, Jayson Tatum, 12/25 vs. BOS
Rebounds	25, Anthony Davis, 3/10 vs. MIN	Rebounds	22, Jusuf Nurkic, 2/25 @ PHX
Offensive Reb.	10, Anthony Davis, 3/10 vs. MIN	Offensive Reb.	10, Ivica Zubac, 1/7 vs. LAC
Defensive Reb.	19, LeBron James, 1/27 @ GSW	Defensive Reb.	16, Damontas Sabonis, 3/6 vs. SAC
Assists	17*, LeBron James, 4/14 @ NOP	Assists	17, Luka Doncic, 12/12 @ DAL
Steals	7, Anthony Davis, 3/10 vs. MIN	Steals	5*, Darius Garland, 4/6 vs. CLE
Blocks	7, Anthony Davis, 11/4 at ORL	Blocks	6, Victor Wembanyama, 12/13 @ SAS
Minutes	52, Anthony Davis, 3/26 @ MIL	Minutes	49, Damian Lillard, 3/26 @ MIL
+/-	36, LeBron James, 12/7 vs. NOP	+/-	32*, Grayson Allen, 1/11 vs. PHX

2023-24 TEAM HIGHS / LOWS

	LAKERS			OPPONENTS	
D • •	HIGHS	LOWS		HIGHS	LOWS
Points	150, 3/24 vs. IND	90, 3/29 @ IND	Points	145, 3/24 vs. IND	87, 12/7 vs. NOP
1st Qtr.	39*, 4/3 at WAS	16, 3/26 @ MIL	1st Qtr.	45, 2/25 @ PHX	11, 3/31 @ BKN
2nd Qtr.	51, 2/9 vs. NOP	21*, 1/5 vs. MEM	2nd Qtr.	46, 4/7 vs. MIN	14, 12/2 vs. HOU
1st Half	87, 2/9 vs. NOP	42, 3/26 @ MIL	1st Half	79, 4/7 vs. MIN	41, 11/21 vs. UTA
3rd Qtr.	44, 3/24 vs. IND	17, 3/13 @ SAC	3rd Qtr.	41, 12/25 vs. BOS	17, 12/7 vs. NOP
Thru 3	116, 3/24 vs. IND	67, 1/3 vs. MIA	Thru 3	109, 11/15 vs. SAC	71, 12/7 vs. NOP
4th Qtr.	44, 1/9 vs. TOR	14, 11/27 @ PHI	4th Qtr.	46, 3/24 vs. IND	11, 10/26 vs. PHX
2nd Half	81, 1/9 vs. TOR	41*, 3/29 @ IND	2nd Half	78, 1/9 vs. TOR	35, 12/7 vs. NOP
OT	16, 3/26 @ MIL	8, 2/29 vs. WAS	OT	17, 10/29 @ SAC	5, 2/29 vs. WAS
2OT	15, 1/27 @ GSW	11, 3/26 @ MIL	2OT	14, 1/27 @ GSW	7, 3/26 @ MIL
Win Margin	44, 12/7 vs. NOP	1*, 3/8 vs. MIL	Win Margin	44, 11/27 @ PHI	1, 11/6 @ MIA
FG	53*, 2/29 vs. WAS	32, 3/22 vs. PHI	FG	59, 3/24 vs. IND	33, 3/22 vs. PHI
FGA	108, 3/26 @ MIL	77, 3/31 @ BKN	FGA	119*, 3/26 @ MIL	75, 12/5 vs. PHX
FG %	.609, 1/25 vs. CHI	.389, 3/26 @ MIL	FG %	.591, 1/23 @ LAC	.344, 3/22 vs. PHI
3-Pt. FG	22, 11/14 vs. MEM	4*, 1/3 vs. MIA	3-Pt. FG	26, 4/9 vs. GSW	7, 12/7 vs. NOP
3-Pt. FGA	45, 10/29 @ SAC	19, 11/12 vs. POR	3-Pt. FGA	58, 1/27 @ GSW	25, 12/5 vs. PHX
3-Pt. FG %	.645, 1/25 vs. CHI	.133, 1/3 vs. MIA	3-Pt. FG %	.634, 4/9 vs. GSW	.216, 3/22 vs. PHI
FT	38*, 3/24 vs. IND	4, 2/25 @ PHX	FT	36, 1/13 @ UTA	5, 3/2 vs. DEN
FTA	43*, 3/24 vs. IND	8, 2/25 @ PHX	FTA	39, 1/13 @ UTA	7*, 3/2 vs. DEN
FT %	1.000, 12/28 vs. CHA	.500, 4/2 @ TOR	FT %	1.000, 2/1 @ BOS	.607, 12/28 vs. CHA
Offensive Reb.	21, 12/5 vs. PHX	3*, 3/6 vs. SAC	Offensive Reb.	19*, 11/17 @ POR	5*, 4/2 @ TOR
Defensive Reb.	54, 3/26 @ MIL	24, 12/5 vs. PHX	Defensive Reb.	46, 3/26 @ MIL	20, 11/14 vs. MEM
Rebounds	69, 3/26 @ MIL	30, 1/25 vs. CHI	Rebounds	61, 3/26 @ MIL	33, 11/14 vs. MEM
Assists	41, 12/28 vs. CHA	17, 11/4 @ ORL	Assists	39, 3/24 vs. IND	16, 10/26 vs. PHX
Steals	14*, 12/13 @ SAS	1*, 3/22 vs. PHI	Steals	20, 11/15 vs. SAC	1, 2/3 @ NYK
Blocks	11*, 4/6 vs. CLE	1*, 1/17 vs. DAL	Blocks	12*, 4/9 vs. GSW	1*, 4/14 @ NOP
Turnovers	23, 11/15 vs. SAC	5*, 3/8 vs. MIL	Turnovers	24, 10/26 vs. PHX	4, 11/22 vs. DAL
Pts. In The Paint	82, 2/29 vs. WAS	32, 2/1 @ BOS	Pts. In The Paint	76, 3/6 vs. SAC	34*, 12/2 vs. HOU
	20, 11/14 vs. MEM	2, 2/4 @ NYK	2nd-Chance Pts.		2, 4/3 @ WAS
Fast Break Pts.	35, 1/21 vs. POR	5, 11/4 at ORL	Fast Break Pts.	34, 4/3 @ WAS	5, 11/29 @ DET
Off Opp. Turnover	r 30, 2/28 @ LAC	3, 12/25 vs. BOS	Off Opp. Turnover	r 30, 11/15 @ SAC	5, 12/18 vs. NYK
FG % (Qtr.)	.833, 1/25 vs. CHI (2nd)	.278, 3/6 vs. SAC (2nd)	FG % (Qtr.)	.783, 3/6 vs. SAC (2nd)	.158, 11/22 vs. DAL (4th)
Rebounds (Qtr.)	20, 11/21 vs. UTA (1st)	3, 2/9 vs. NOP (1st)	Rebounds (Qtr.)	21, 12/2 vs. HOU (4th)	5*, 1/15 OKC (3rd)
Assists (Qtr.)	13*, 12/23 @ OKC (2nd)	3*, 4/14 @ NOP (4th)	Assists (Qtr.)	14*, 3/24 vs. IND (4th)	1, 10/26 vs. PHX (4th)
FG% (Half)	.674, 2/9 vs. NOP (1st)	.333, 3/26 @ MIL (1st)	FG% (Half)	.638 1/9 vs. TOR (2nd)	.271, 12/7 vs. NOP (2nd)
Rebounds (Half)	37, 3/10 vs. MIN (2nd)	9, 2/9 vs. NOP (1st)	Rebounds (Half)	35, 12/2 vs. HOU (2nd)	12, 1/9 vs. TOR (2nd)
Assists (Half)	23, 4/14 @ NOP (1st)	7, 3/31 @ BKN (2nd)	Assists (Half)	22, 3/24 vs. IND (2nd)	6, 11/1 vs. LAC (2nd)

THE LAKERS WHEN... (REGULAR SEASON)


Overall	47-35
As home team (including IST semifinals game in LV)	28-14
As road team	19-21
Leading (or tied) after first quarter	30-11
Behind after first quarter	17-24
Leading (or tied) at halftime	35-5
Behind at halftime	12-30
Leading (or tied) after third quarter	37-3
Behind after third quarter	10-32
Decided by three points or less Decided by single digits Decided by 10 points or more More rebounds than opponent (or tied) Fewer rebounds than opponent Grab 50 or more rebounds More assists than opponent (or tied) Fewer assists than opponent (or tied) Fewer assists than opponent (or tied) Fewer FTA than opponent (or tied) Fewer FTA than opponent (or tied) Fewer 3FG than opponent More 3FG than opponent (or tied) Fewer 3FG than opponent (or tied) Fewer blocks than opponent (or tied) Fewer blocks than opponent (or tied) Fewer turnovers than opponent (or tied) Fewer turnovers than opponent Outshooting opponent (or tied) Outshot by opponent	$\begin{array}{c} 11-4\\ 27-10\\ 20-25\\ 32-8\\ 15-27\\ 11-3\\ 36-7\\ 11-28\\ 24-8\\ 39-26\\ 8-9\\ 24-6\\ 23-29\\ 34-19\\ 13-16\\ 23-23\\ 24-12\\ 41-10\\ 6-25\\ \end{array}$
More bench points than opponent (or tied) Fewer bench points than opponent More points in the paint than opponent (or tied) Fewer points in the paint than opponent (or tied) Fewer points in the paint than opponent More second-chance points than opponent (or tied) Fewer second-chance points than opponent More fast break points than opponent (or tied) Fewer fast break points than opponent (or tied) Fewer fast break points than opponent Shooting .500 or better from the floor Shooting below .500 Opponent shoots .500 or better from the floor Opponent shoots below .500 Scoring 100+ points Scoring 99 points or less Opponents score 100+ points Opponents score 99 points or less Playing in an overtime game	24-9 23-26 37-16 10-19 17-8 30-27 28-15 19-20 36-10 11-25 7-20 40-15 47-31 0-4 40-35 7-0 4-1
All five Lakers starters score in double figures	17-6
A Lakers player scores 40 points	5-2
A Lakers player scores 50 points	0-0
Three Lakers players score 20 or more points	21-11
Two Lakers players score 30 or more points	3-2
Two Lakers players have 10 or more assists	3-0
Two Lakers players have a double-double	19-13
Three Lakers players have a double-double	3-2
A Lakers player has a triple-double	5-3
LeBron James scores 30 or more points	13-7
LeBron James has 10 or more assists	11-8
Anthony Davis scores 20 or more points	39-20
Anthony Davis has a double-double	43-21

Against teams with a .500+ record (day of game)	25-28
Against teams with a sub500 record	22-7
Following a loss	23-12
On first game of back-to-back	8-7
On second game of back-to-back	8-7
vs. Western Conference	27-25
vs. Pacific Division	7-10
vs. Northwest Division	9-8
vs. Southwest Division	11-7
vs. Eastern Conference	20-10
vs. Atlantic Division	7-4
vs. Central Division	8-2
vs. Southeast Division	5-4
October	2-2
November	9-7
December	6-8
January	7-8
February	9-3
March	9-5
April	5-2
Monday	5-5
Tuesday	7-5
Wednesday	8-7
Thursday	6-5
Friday	7-4
Saturday	6-5
Sunday	8-4
On national TV	22-20
On TNT	6-7
On ESPN	7-7
On ABC	2-3
On NBA TV	7-4
In Icon (gold) jersey	22-16
In Statement (purple) jersey	4-9
In Association (white) jersey	14-7
In City Edition (black) jersey	7-2
In Mamba jersey	0-1

2023-24 IDENTIFICATION CHART



MAX CHRISTIE #10



ANTHONY DAVIS #3



SPENCER DINWIDDIE #26




RUI HACHIMURA #28



JAXSON HAYES #11




JALEN HOOD-SCHIFINO **#O**



EBRON JAMES #23



MAXWELL LEWIS #21



TAUREAN PRINCE #12



AUSTIN REAVES #15







JARRED VANDERBILT #2



GABE VINCENT #7



